

# Credit Card Customer Report

Q4

Q3

Q2

Q1

Week Start Date

All

57M

Revenue

46M

Total Tran Amt

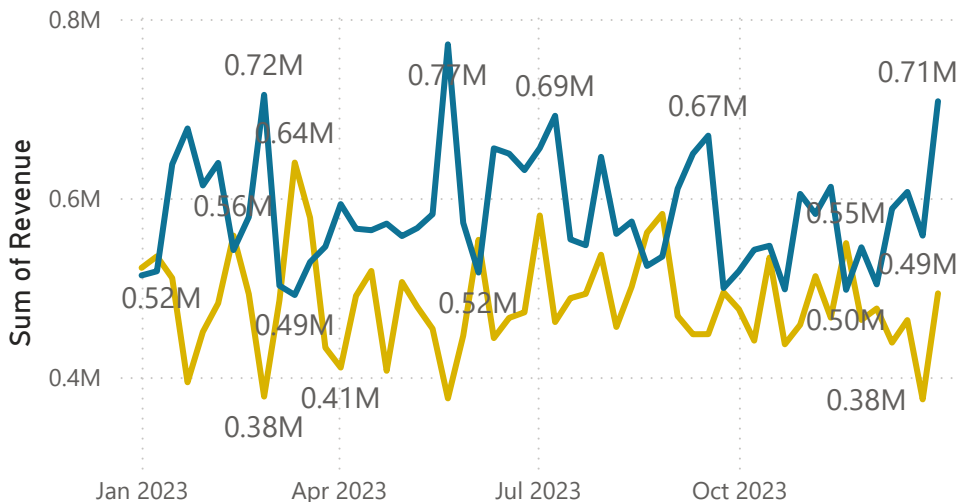
588M

Income

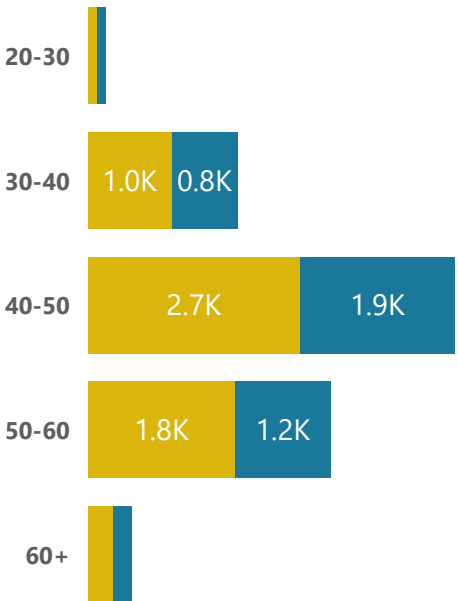
3.19

CSS

Revenue by Week



Age Group



M

31M

F

26M

Gold

Silver

Blue

Platinum

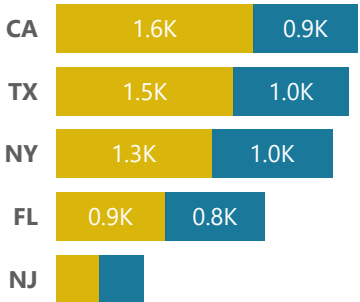
Swipe

Online

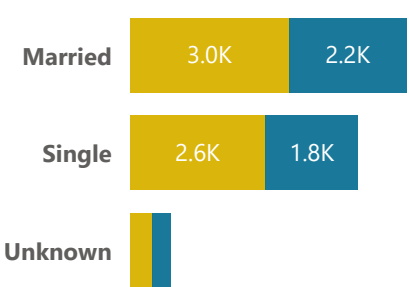
Chip

customer_job	Revenue	total_trans_amt	Sum of income
Retirees	4617448	3689646	49619308
Blue-collar	7040606	5602930	73516911
Selfemployed	8542826	6640301	77659931
Govt	8335534	6701573	90834727
White-collar	10283124	8359688	105618475
Businessman	17697472	14538883	190350431
Total	56517011	45533021	587599783

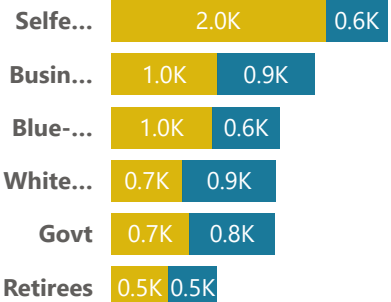
Top 5 States



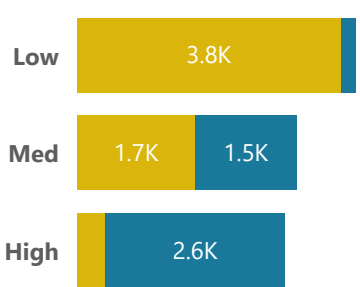
Marital Status



Revenue by Job



Revenue by Income



Revenue by Education

