



Mobile Sales Dashboard



Mobile Model

All

Payment Method

All

Brand

All

MTD Data

Same Period
Last Year

Month

January

February

March

April

May

June

July

Total_Sales
308M



Total_Quantity
8K



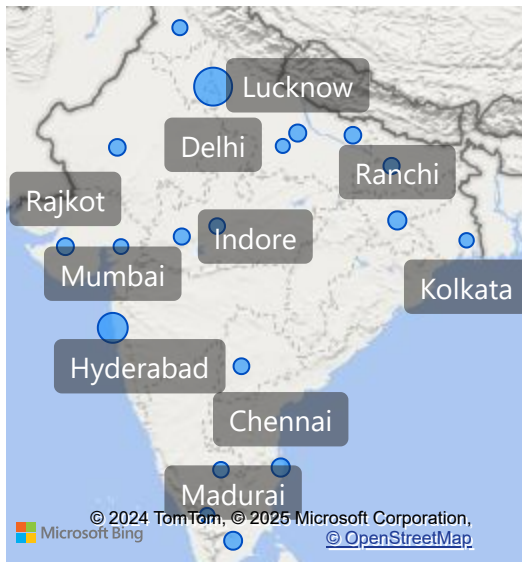
Transactions
2K



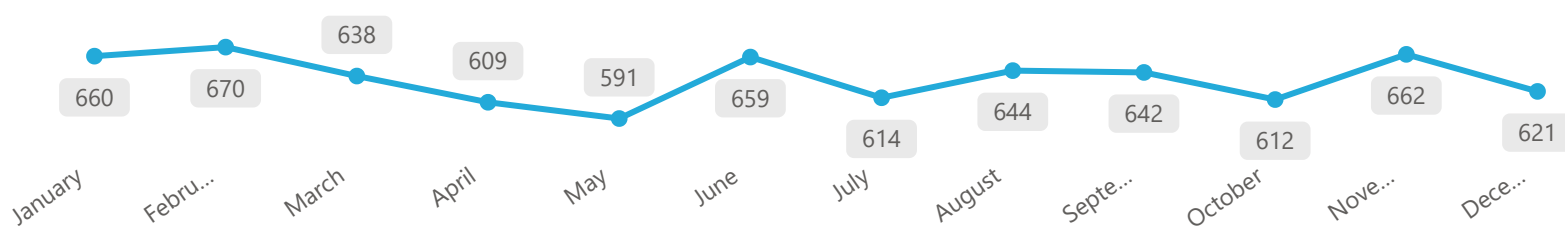
Avg_Price
40.56K



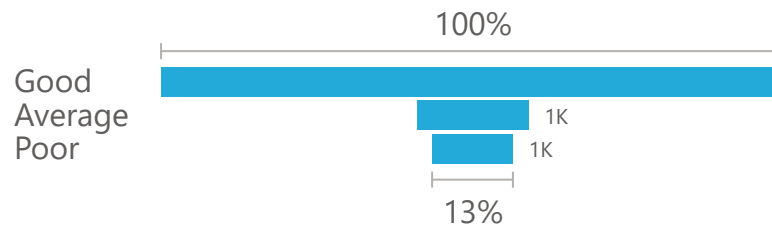
Total Sales by City



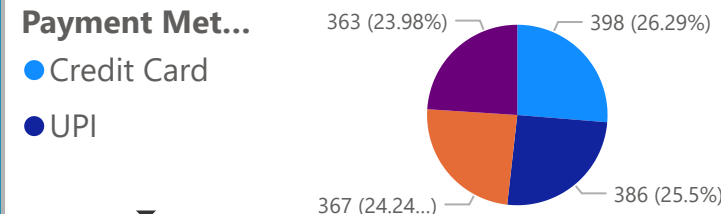
Total_Quantity by Month



Sum of Customer Ratings by Rating status



Transactions by Payment Method



Total_Sales	Brand	Transacti
6,69,62,508	Apple	
6,35,93,801	OnePlus	
6,07,21,036	Samsung	
30,77,91,448		1

Total_Sales by Mobile Model



Total_Sales by Day Name and Day

