













Filter

region
market
division

All
All
All

Top 10 Products
in terms of Revenue

All values are in USD

Products	2020	2021	21 VS 20
AQ Electron 4 3600 Desktop Processor	3.0 M	19.4 M	 541.26%
AQ GT 21	0.8 M	4.4 M	 461.14%
AQ Home Allin1	0.7 M	5.2 M	 668.99%
AQ LION x1	0.0 M	0.8 M	 1619.49%
AQ LION x2	0.1 M	0.9 M	 1668.87%
AQ LION x3	0.1 M	1.2 M	 1692.25%
AQ Mx NB	0.0 M	1.4 M	 5623.52%
AQ Pen Drive DRC	0.6 M	3.8 M	 487.66%
AQ Smash 2	0.4 M	11.2 M	 2489.49%
AQ Zion Saga	0.7 M	3.6 M	 428.55%
Grand Total	6.4 M	52.0 M	708.04%