

Created On	9/6/2022
Completed	No

Passed	Blocked	Untested	Retest	Failed
63% (10/16)	0% (0/16)	0% (0/16)	0% (0/16)	38% (6/16)

1. Shalimova

1.1. Functional test

T54168: Add files to list

Status	Type	Priority	Estimate
Passed	Other	Medium	None
References	Automation Type		
None	None		

Preconditions

-! open program  
create file (name to 255, size 50gb)

Steps

Step	Expected Result
1 click on button "open file"	open dialog window with title "choose files"
2 open source folder	showing a list of files
3 Select a file	file in list app

Results

Passed

krohaleva\_n@mail.ru  
9/6/2022 2:22 PM

This test was marked as 'Passed'.

Steps

1

click on button "open file"

Expected Result

open dialog window with title "choose files"

2

open source folder

Expected Result

showing a list of files

3

Select a file

Expected Result

file in list app

Passed

This test was marked as 'Passed'.

krohaleva\_n@mail.ru  
9/6/2022 10:24 AM

T54178: Adding multiple files

Status	Type	Priority	Estimate
Failed	Other	Medium	None
References	Automation Type		
None	None		

Preconditions

-! open program  
create file (name to 255, size 50gb)

Steps

	Step	Expected Result
1	click on button "open file"	open dialog window with title "choose files"
2	open source folder	showing a list of files
3	select multiple files in the list	all selected files are transferred to the list app

Results

Failed

krohaleva\_n@mail.ru  
9/6/2022 1:51 PM

This test was marked as 'Failed'.

Steps

1

click on button "open file"

Expected Result

open dialog window with title "choose files"

2

open source folder

Expected Result

showing a list of files

3

select multiple files in the list

Expected Result

all selected files are transferred to the list app

Actual Result

Can't select multiple files at once

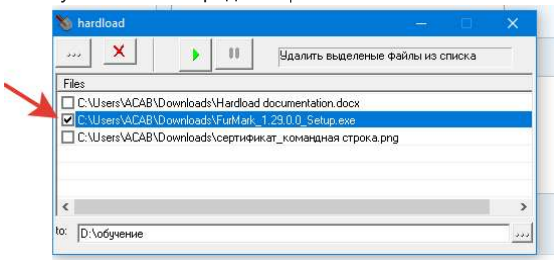
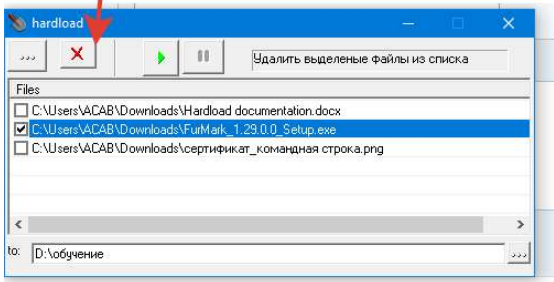
T54175: Delete files from the list

Status	Type	Priority	Estimate
Passed	Other	Medium	None
References	Automation Type		
None	None		

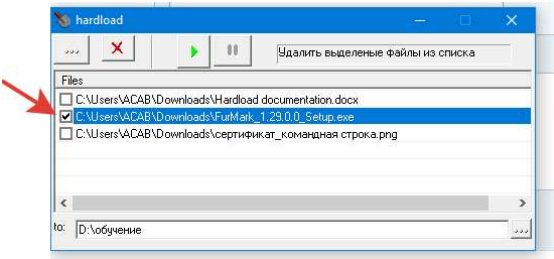
Preconditions

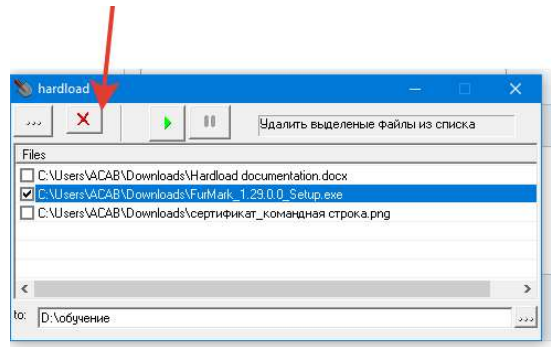
- ! open program
- add the selected files to the application

Steps

Step	Expected Result
1 кликнуть на окошко рядом с файлом	в окошке рядом с файлом отразится галочка
	
2 нажать кнопку "удалить выделенные файлы из списка"	файл удалится из списка
	

Results

<div>Passed</div> <div>krohaleva_n@mail.ru</div> <div>9/6/2022 2:23 PM</div>	<p>This test was marked as 'Passed'.</p> <p>Steps</p> <div>1 кликнуть на окошко рядом с файлом</div> <div></div> <div>Expected Result</div> <div>в окошке рядом с файлом отразится галочка</div> <div>2 нажать кнопку "удалить выделенные файлы из списка"</div>
--	--



#### Expected Result

файл удалится из списка

Passed

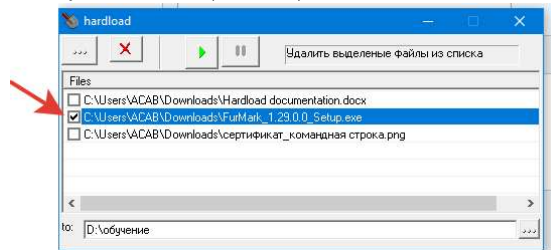
krohaleva\_n@mail.ru  
9/6/2022 1:51 PM

This test was marked as 'Passed'.

#### Steps

1

кликнуть на окошко рядом с файлом

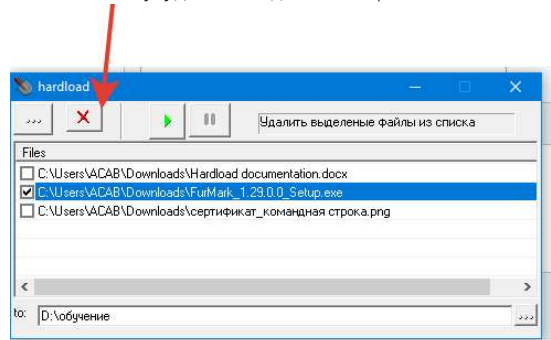


#### Expected Result

в окошке рядом с файлом отразится галочка

2

нажать кнопку "удалить выделенные файлы из списка"



#### Expected Result

файл удалится из списка

T54169: Copy files from hard drive

Status	Type	Priority	Estimate
Passed	Functional	Critical	None
References	Automation Type		
None	None		

Preconditions

- open program
- create file from hard drive (name to 255, size 50gb,
- create destination folder

Steps

	Step	Expected Result
1	click on button "open file"	open dialog window with title "choose files"
2	open source folder from hard drive, select file	file in list app
3	click in box next to the file	the box will be ticked
4	click on button "destanation folder"	open dialog window with title "обзор папок"
5	open destanation folder "path's"	path to destanation folder is install
6	select checkbox file and button "начать грузить"	file is on distanation folder

Results

Passed

krohaleva\_n@mail.ru  
9/6/2022 2:23 PM

This test was marked as 'Passed'.

Steps

1

click on button "open file"

Expected Result

open dialog window with title "choose files"

2

open source folder from hard drive, select file

Expected Result

file in list app

3

click in box next to the file

Expected Result

the box will be ticked

4

click on button "destanation folder"

Expected Result

open dialog window with title "обзор папок"

5

open destanation folder "path's"

Expected Result

path to destination folder is install

**6**

select checkbox file and button "начать грузить"

**Expected Result**

file is on destination folder

**Passed**

krohaleva\_n@mail.ru  
9/6/2022 10:26 AM

*This test was marked as 'Passed'.*

**Steps****1**

click on button "open file"

**Expected Result**

open dialog window with title "choose files"

**2**

open source folder

**Expected Result**

file in list app

**3**

click on button "destination folder"

**Expected Result**

open dialog window with title "обзор папок"

**4**

open destination folder "path's"

**Expected Result**

path to destination folder is install

**5**

select checkbox file and button "начать грузить"

**Expected Result**

file is on destination folder

**T54176: Stop copying**

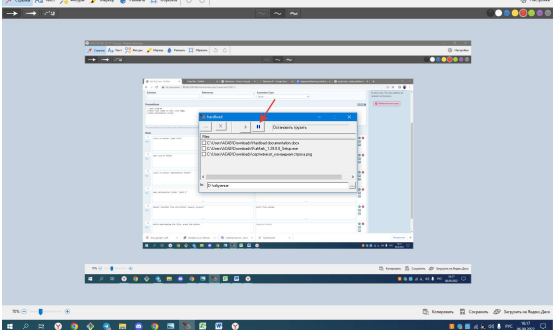
Status	Type	Priority	Estimate
Passed	Other	Medium	None
References	Automation Type		
None	None		

## Preconditions

-! open program  
-create file (name to 255, size 50gb,  
-create destination folder

## Steps

Step	Expected Result
1 click on button "open file"	open dialog window with title "choose files"
2 open source folder	file in list app
3 click on button "destination folder"	open dialog window with title "обзор папок"
4 open destination folder "path's"	path to destination folder is install
5 select checkbox file and button "начать грузить"	start copying file
6 while downloading the file, press the button "остановить грузить"	stop copying file



## Results

Passed

*This test was marked as 'Passed'.*

krohaleva\_n@mail.ru  
9/6/2022 10:24 AM



T54177: Copy without selecting files

Status	Type	Priority	Estimate
Failed	Other	Medium	None
References	Automation Type		
None	None		

Preconditions

-! open program  
-create file (name to 255, size 50gb,  
-create destination folder

Steps

	Step	Expected Result
1	click on button "open file"	open dialog window with title "choose files"
2	select files	files in list app
3	click on button "destanation folder"	open dialog window with title "обзор папок"
4	open destanation folder "path's"	path to destanation folder is install
5	select checkbox file and button "начать грузить"	file is on distanation folder

Results

Failed

krohaleva\_n@mail.ru  
9/6/2022 1:53 PM

This test was marked as 'Failed'.

Steps

1

click on button "open file"

Expected Result

open dialog window with title "choose files"

2

select files

Expected Result

files in list app

3

click on button "destanation folder"

Expected Result

open dialog window with title "обзор папок"

4

open destanation folder "path's"

Expected Result

path to destanation folder is install

5

select checkbox file and button "начать грузить"

Expected Result

file is on distanation folder

Actual Result

files are not copied, no error is displayed

T54182: Copying files without selecting a destination folder

Status	Type	Priority	Estimate
Failed	Other	Medium	None
References	Automation Type		
None	None		

Preconditions

- ! open program
- create file (name to 255, size 50gb,
- create destination folder

Steps

	Step	Expected Result
1	click on button "open file"	open dialog window with title "choose files"
2	select file	file in list app
3	click in box next to the file	the box will be ticked
4	select checkbox file and button "начать грузить"	a message will appear that no destination folder has been selected, file not copy

Results

Failed

krohaleva\_n@mail.ru  
9/6/2022 2:05 PM

This test was marked as 'Failed'.

Steps

1

click on button "open file"

Expected Result

open dialog window with title "choose files"

2

select file

Expected Result

file in list app

3

click in box next to the file

Expected Result

the box will be ticked

4

select checkbox file and button "начать грузить"

Expected Result

a message will appear that no destination folder has been selected, file not copy

T54179: Copy files from usb flash

Status	Type	Priority	Estimate
Passed	Other	Medium	None
References	Automation Type		
None	None		

Preconditions

open program  
create file from USB flash (name to 255, size 50gb)  
create destination folder

Steps

	Step	Expected Result
1	click on button "open file"	open dialog window with title "choose files"
2	open source folder from USB flash, select file	file in list app
3	click in box next to the file	the box will be ticked
4	click on button "destanation folder"	open dialog window with title "обзор папок"
5	open destanation folder "path's"	path to destanation folder is install
6	select checkbox file and button "начать грузить"	file is on distanation folder

Results

Passed

krohaleva\_n@mail.ru  
9/6/2022 2:09 PM

This test was marked as 'Passed'.

Steps

1

click on button "open file"

Expected Result

open dialog window with title "choose files"

2

open source folder from USB flash, select file

Expected Result

file in list app

3

click in box next to the file

Expected Result

the box will be ticked

4

click on button "destanation folder"

Expected Result

open dialog window with title "обзор папок"

5

open destanation folder "path's"

Expected Result

path to destination folder is install

6

select checkbox file and button "начать грузить"

Expected Result

file is on distanation folder

T54180: Copy files to usb flash

Status	Type	Priority	Estimate
Passed	Other	Medium	None
References	Automation Type		
None	None		

Preconditions

open program  
create file from hard drive (name to 255, size 50gb)  
create destination folder from USB flash

Steps

	Step	Expected Result
1	click on button "open file"	open dialog window with title "choose files"
2	open source folder from hard drive, select file	file in list app
3	click in box next to the file	the box will be ticked
4	click on button "destanation folder"	open dialog window with title "обзор папок"
5	open destanation folder "path's" from USB flash	path to destanation folder is install
6	select checkbox file and button "начать грузить"	file is on distanation folder from USB flash

Results

Passed

krohaleva\_n@mail.ru  
9/6/2022 2:09 PM

This test was marked as 'Passed'.

Steps

1

click on button "open file"

Expected Result

open dialog window with title "choose files"

2

open source folder from hard drive, select file

Expected Result

file in list app

3

click in box next to the file

Expected Result

the box will be ticked

4

click on button "destanation folder"

Expected Result

open dialog window with title "обзор папок"

5

open destanation folder "path's" from USB flash

Expected Result

path to destination folder is install

6

select checkbox file and button "начать грузить"

**Expected Result**

file is on destination folder from USB flash

1.2. Non-functional test

T54171: Button alignment

Status	Type	Priority	Estimate
Passed	Other	Medium	None
References	Automation Type		
None	None		

Preconditions

open program

Steps

Step	Expected Result
1 view button alignment vertically	buttons to align vertically
2 view button alignment horizontally	buttons to align horizontally

Results

Passed

krohaleva\_n@mail.ru  
9/6/2022 2:10 PM

This test was marked as 'Passed'.

Steps

1

view button alignment vertically

Expected Result

buttons to align vertically

2

view button alignment horizontally

Expected Result

buttons to align horizontally



T54173: Button size

Status	Type	Priority	Estimate
Failed	Other	Medium	None
References	Automation Type		
None	None		

Preconditions

open program

Steps

Step	Expected Result
1 see button size	buttons are the same size

Results

Failed

krohaleva\_n@mail.ru  
9/6/2022 2:10 PM

This test was marked as 'Failed'.

Steps

1 see button size

Expected Result

buttons are the same size

Actual Result

buttons of different sizes

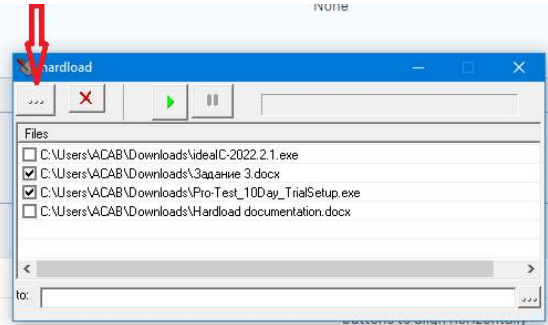
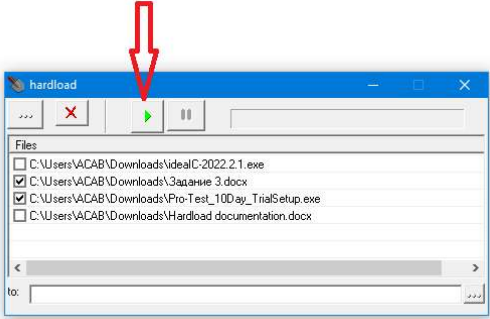
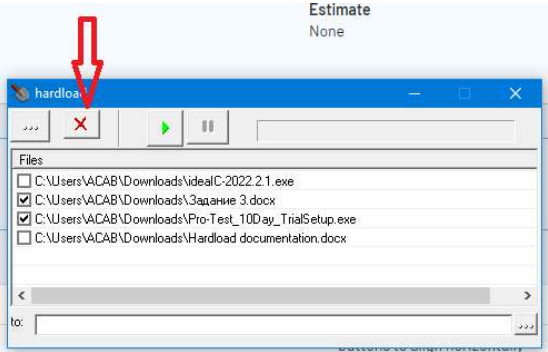
T54174: Button description

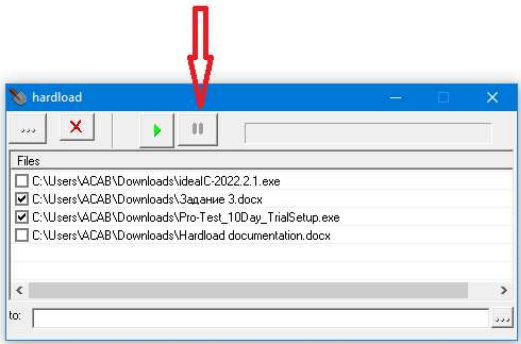
Status	Type	Priority	Estimate
Failed	Other	Medium	None
References	Automation Type		
None	None		

Preconditions

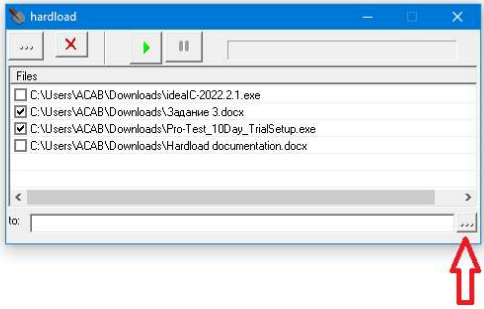
open program

Steps

Step	Expected Result
<div>1</div> <div>move the mouse cursor over the button "... " above</div> <div></div>	the description is there and it is correct
<div>2</div> <div>move the mouse cursor over the button "play"</div> <div></div>	the description is there and it is correct
<div>3</div> <div>move the mouse cursor over the button "cross"</div> <div></div>	the description is there and it is correct
<div>4</div> <div>move the mouse cursor over the button "pause"</div> <div></div>	the description is there and it is correct



- 5
- move the mouse cursor over the button "... " below
- the description is there and it is correct



Results

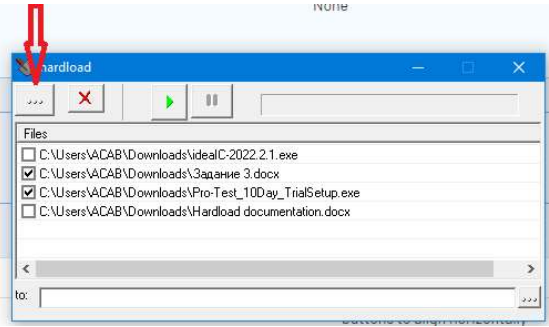
Failed

krohaleva\_n@mail.ru  
9/6/2022 2:12 PM

This test was marked as 'Failed'.

Steps

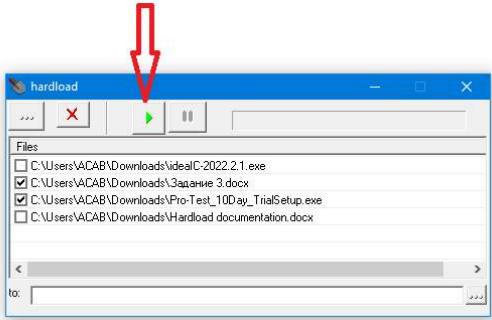
- 1
- move the mouse cursor over the button "... " above



Expected Result

the description is there and it is correct

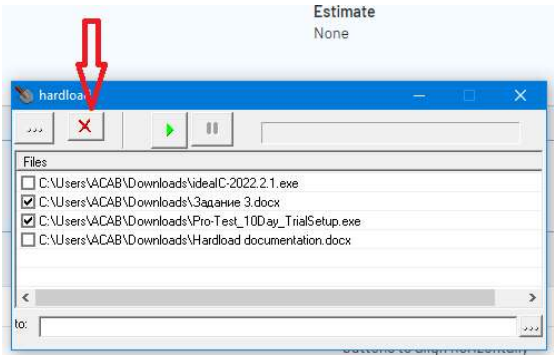
- 2
- move the mouse cursor over the button "play"



Expected Result

the description is there and it is correct

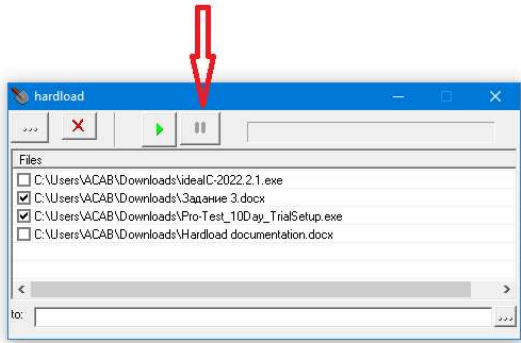
3 move the mouse cursor over the button "cross"



Expected Result

the description is there and it is correct

4 move the mouse cursor over the button "pause"



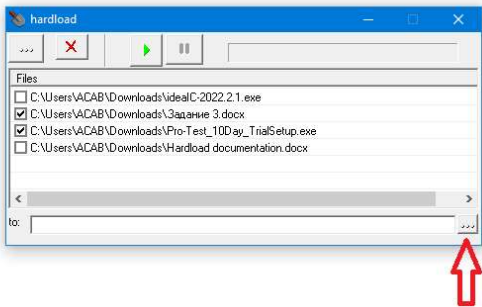
Expected Result

the description is there and it is correct

Actual Result

описание не отражается, появляется, только при наведении курсора в процессе копирования

5 move the mouse cursor over the button "..." below



Expected Result

the description is there and it is correct

T54170: Grammatical errors

Status	Type	Priority	Estimate
Passed	Other	Medium	None
References	Automation Type		
None	None		

Preconditions

open program

Steps

Step	Expected Result
1 Read description of all buttons	The description is written without grammatical errors

Results

Passed

krohaleva\_n@mail.ru  
9/6/2022 2:12 PM

This test was marked as 'Passed'.

Steps

1 Read description of all buttons

Expected Result

The description is written without grammatical errors

T54183: Check fonts in description

Status	Type	Priority	Estimate
Passed	Other	Medium	None
References	Automation Type		
None	None		

Preconditions

open program

Steps

Step	Expected Result
1 View the font in the description of all buttons	the font in the description of all buttons is the same

Results

Passed

krohaleva\_n@mail.ru  
9/6/2022 2:12 PM

This test was marked as 'Passed'.

Steps

1 View the font in the description of all buttons

Expected Result

the font in the description of all buttons is the same

1.3. Perfomance test

T54172: Copy 100 failes

Status	Type	Priority	Estimate
Passed	Other	Medium	None
References	Automation Type		
None	None		

Preconditions

open program  
create file from hard drive (name to 255, size 50gb,  
create destination folder

Steps

Step	Expected Result
1 click on button "open file"	open dialog window with title "choose files"
2 open source folder from hard drive, select 100 files one by one	100 files in list app
3 click in box next to the all file	the oll box will be ticked
4 click on button "destanation folder"	open dialog window with title "обзор папок"
5 open destanation folder "path's"	path to destanation folder is install
6 select checkbox file and button "начать грузить"	all 100 file is on distanation folder

Results

Passed

krohaleva\_n@mail.ru  
9/6/2022 2:13 PM

This test was marked as 'Passed'.

Steps

1

click on button "open file"

Expected Result

open dialog window with title "choose files"

2

open source folder from hard drive, select 100 files one by one

Expected Result

100 files in list app

3

click in box next to the all file

Expected Result

the oll box will be ticked

4

click on button "destanation folder"

Expected Result

open dialog window with title "обзор папок"

5

open destanation folder "path's"

Expected Result

path to destination folder is install

6

select checkbox file and button "начать грузить"

Expected Result

all 100 file is on destination folder



T54181: Copy failes over 5gb

Status	Type	Priority	Estimate
Failed	Other	Medium	None
References	Automation Type		
None	None		

Preconditions

open program  
create file size over 50Gb  
create destination folder

Steps

	Step	Expected Result
1	click on button "open file"	open dialog window with title "choose files"
2	open source folder, select files size over 5Gb	file in list app
3	click in box next to the file	the box will be ticked
4	click on button "destanation folder"	open dialog window with title "обзор папок"
5	open destanation folder "path's"	path to destanation folder is install
6	select checkbox file and button "начать грузить"	file is on distanation folder

Results

Failed

krohaleva\_n@mail.ru  
9/6/2022 3:27 PM

This test was marked as 'Failed'.

Steps

1

click on button "open file"

Expected Result

open dialog window with title "choose files"

2

open source folder, select files size over 5Gb

Expected Result

file in list app

3

click in box next to the file

Expected Result

the box will be ticked

4

click on button "destanation folder"

Expected Result

open dialog window with title "обзор папок"

5

open destanation folder "path's"

Expected Result

path to destination folder is install

6 select checkbox file and button "начать грузить"

Expected Result

file is on destination folder

Actual Result

some of the files were copied and the application hung, did not respond

Passed

krohaleva\_n@mail.ru  
9/6/2022 2:13 PM

This test was marked as 'Passed'.

Steps

1 click on button "open file"

Expected Result

open dialog window with title "choose files"

2 open source folder, select file size over 50Gb

Expected Result

file in list app

3 click in box next to the file

Expected Result

the box will be ticked

4 click on button "destination folder"

Expected Result

open dialog window with title "обзор папок"

5 open destination folder "path's"

Expected Result

path to destination folder is install

6 select checkbox file and button "начать грузить"

Expected Result

file is on destination folder