

HR ANALYTICS DASHBOARD

Associates De...

Bachelor's De...

Doctoral Degree

High School

Master's Degree

overall employees

48

Attrition

5

Attrition rate

10.42%

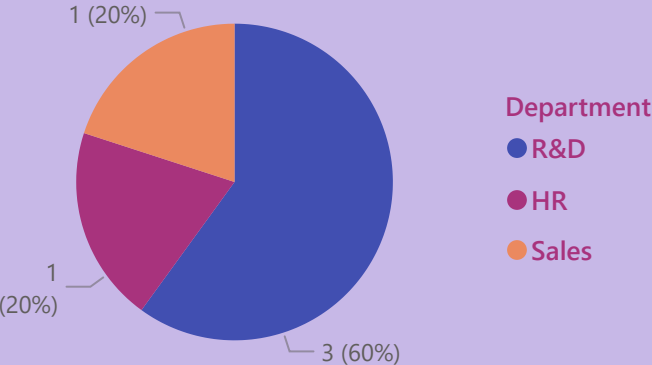
Active Employees

43

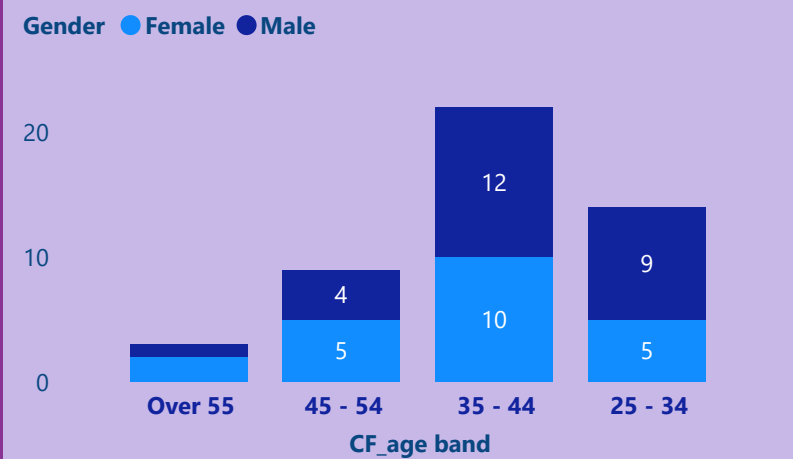
Average Age

40

Department Wise Attrition



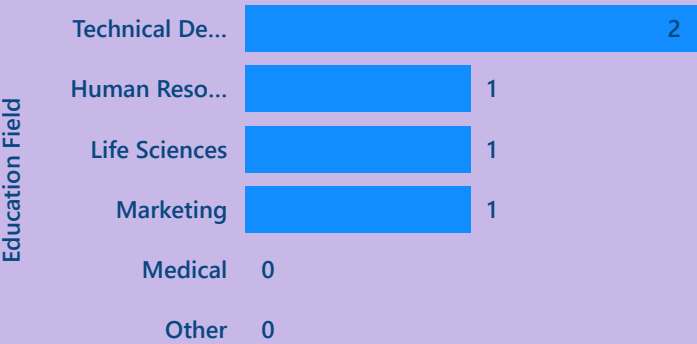
No.of employees by age group



Job Satisfaction Rating

Job Role	1	2	3	4	Total
Healthcare Representative			2	1	3
Human Resources	2			1	3
Laboratory Technician	1		2	2	5
Manager	1	1	1	2	5
Manufacturing Director	2	1		2	5
Research Director	2	1	2	2	7
Research Scientist	1	1	5	1	8
Sales Executive	4	1	3	4	12
Total	13	5	15	15	48

Education Field Wise Attrition



Attrition Rate by Gender for different age groups

Under 25

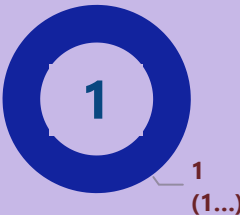
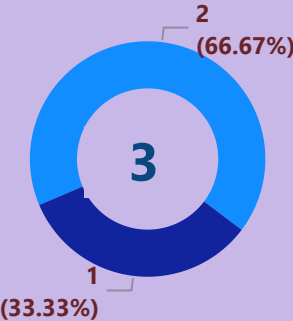
25-34

35-44

45-54

Over 55

(...



0