

Global Superstore Sales Analysis Dashboard



Total Sales

12.64M

Total Profit

1.47M

Market

All

Region

All

Country

All

State

All

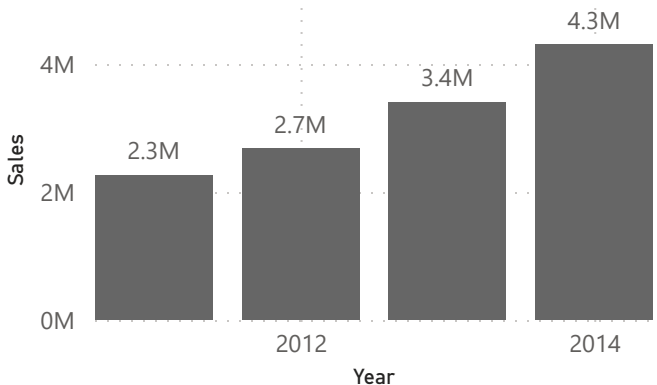
City

All

Category

All

Sales by Year



Year

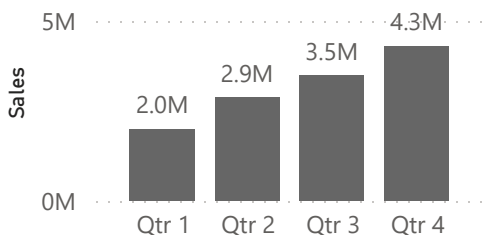
2011

2012

2013

2014

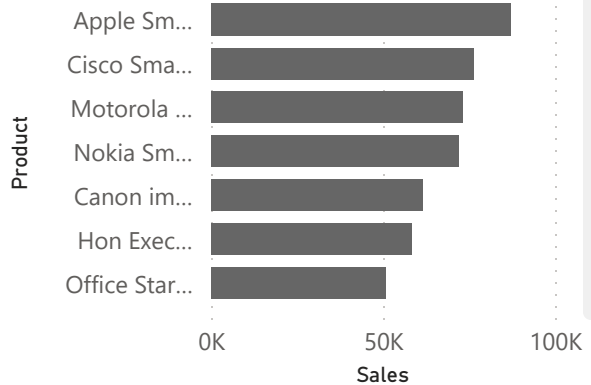
Sales by Quarter



Month

- ☐ January
- ☐ February
- ☐ March
- ☐ April
- ☐ May
- ☐ June
- ☐ July

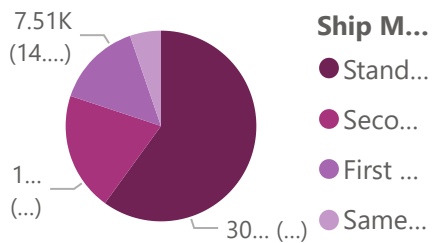
Sales by Product



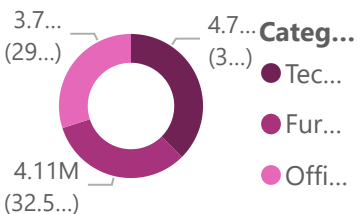
Total Customers
1.59K

Total Orders
25K

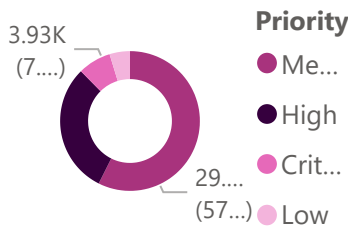
Orders by Ship Mode



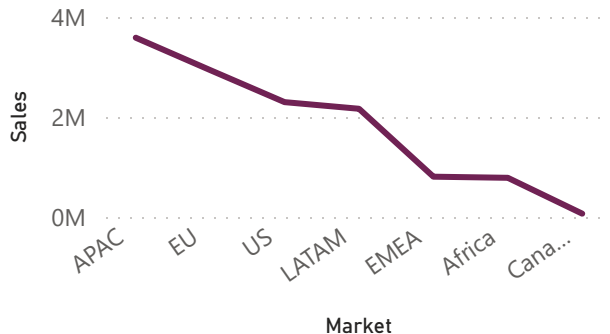
Sales by Category



Orders by Priority



Sales by Market



Region and Orders

Orders 384 1690 2048 2338

