

# Credit Card Transaction Report

Week\_Start\_Date

All

Q4

Q3

Q2

Q1

Revenue

55M

Interest Earned

7.84M

Count

656K

Amount

45M

F

M

Middle

Low

High

Silver

Blue

Gold

Platinum

Card\_Category

Revenue

Total\_Trans\_Amt

Interest\_Earned

Blue

46139521

36957875

64,95,887.74

Silver

5586343

4586746

8,12,081.28

Gold

2454073

2024078

3,73,784.16

Platinum

1135608

953314

1,61,629.05

Total

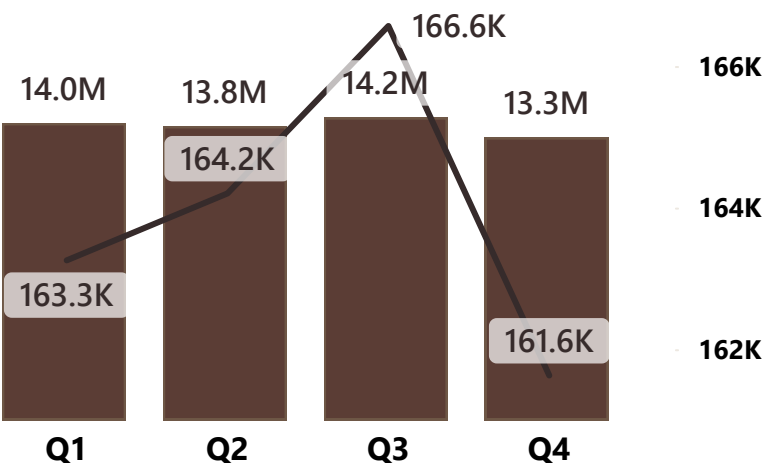
55315545

44522013

78,43,382.23

## Quarterly Revenue and Total\_Trans\_Vol

● Sum of Revenue ● Sum of Total\_Trans\_Vol



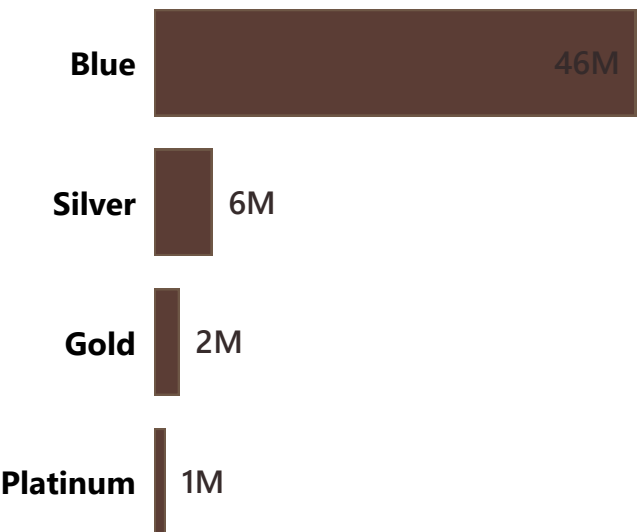
## Revenue by Use Chip

Swipe

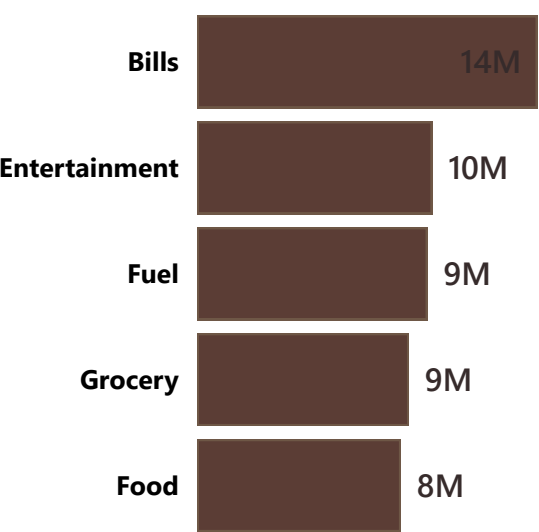
Chip

Online

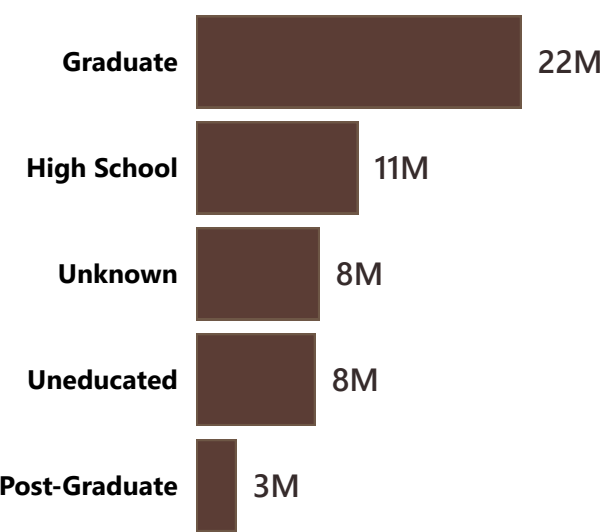
## Revenue by Card\_Category



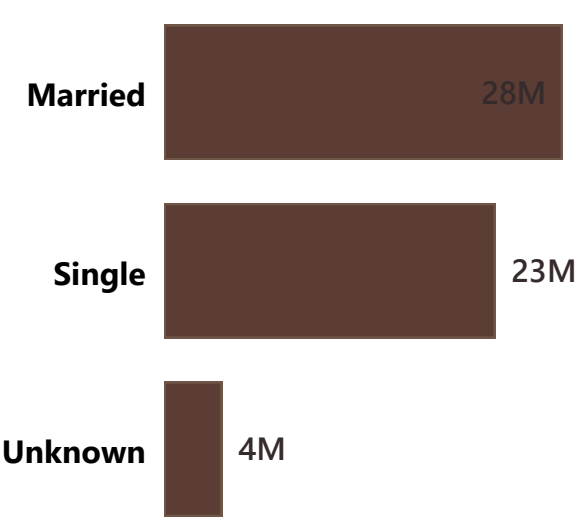
## Revenue by Exp Type



## Revenue by Education\_Level



## Revenue by Marital\_Status



# Credit Card Customer Report

Week\_Start\_Date

All

Q4

Q3

Q2

Q1

Revenue

25M

Interest

3.61M

Income

229M

CSS

3.20

F

M

Middle

Low

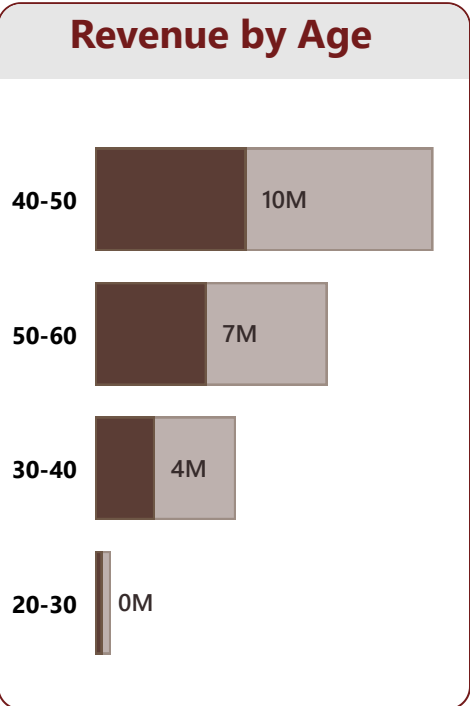
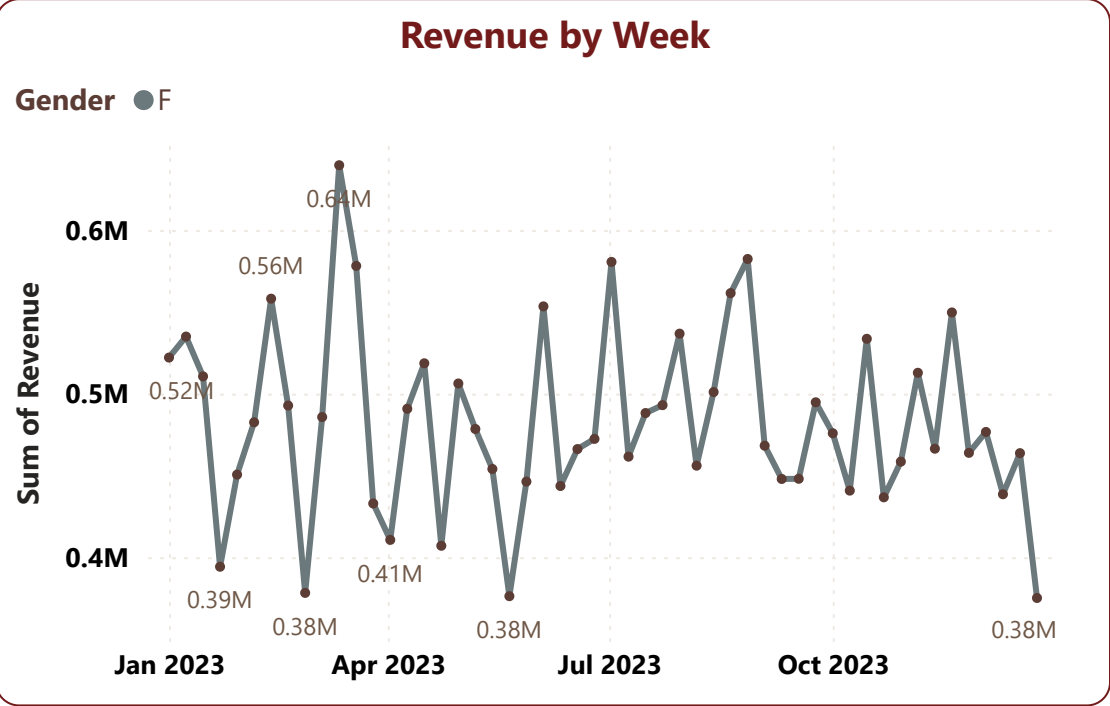
High

Gold

Blue

Silver

Platinum



Customer_Job	Revenue	Interest	Income
Businessman	25093837	36,13,717.19	3390512
Selfemployeed	25093837	36,13,717.19	2346643
Govt	25093837	36,13,717.19	2060738
White-collar	25093837	36,13,717.19	1688420
Blue-collar	25093837	36,13,717.19	1254753
Total	25093837	36,13,717.19	11685344

