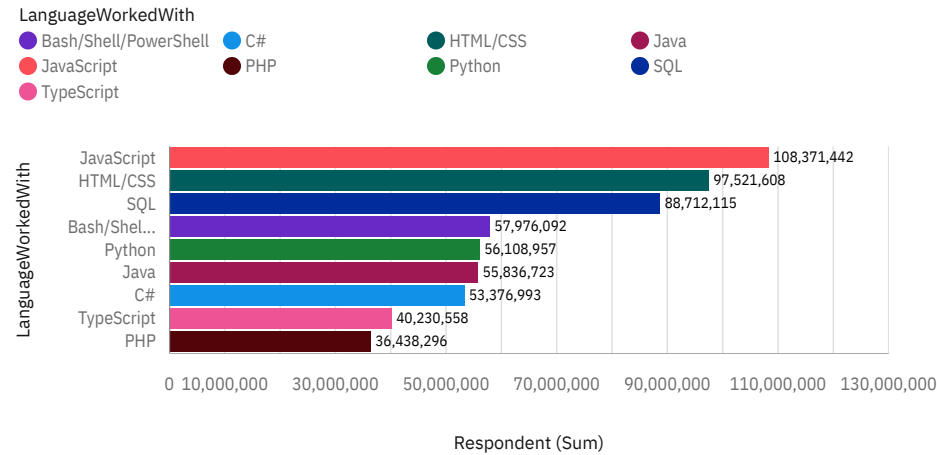
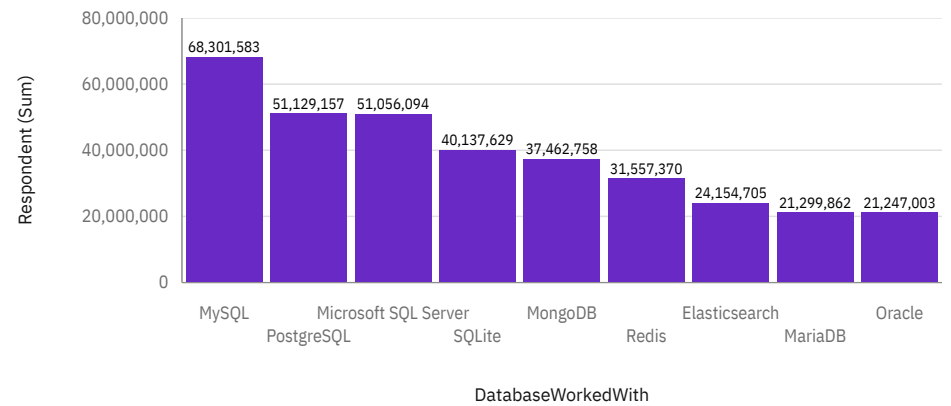


Current Technology Usage


Top 10 Languages




Top 10 Databases



Platforms

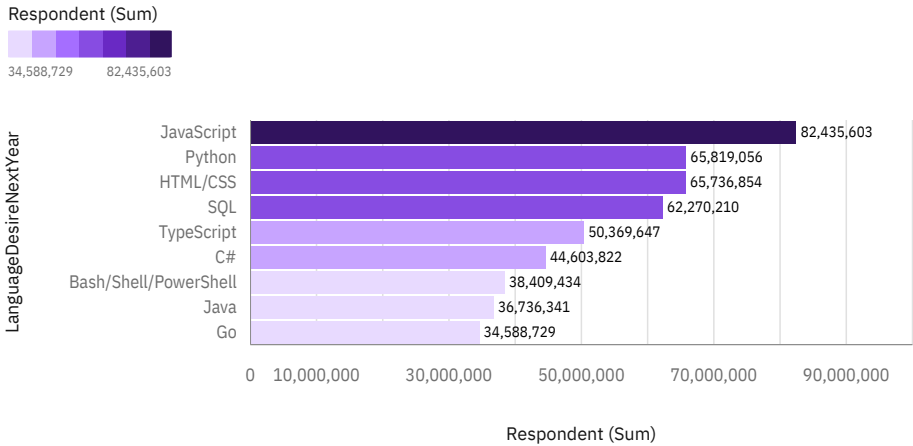


Top 10 WebFrameworkedwith

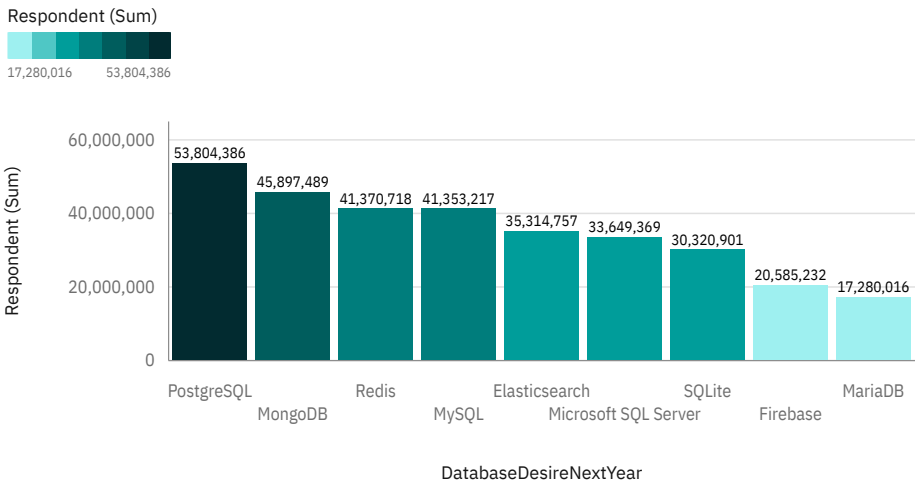


Future Technology Trend

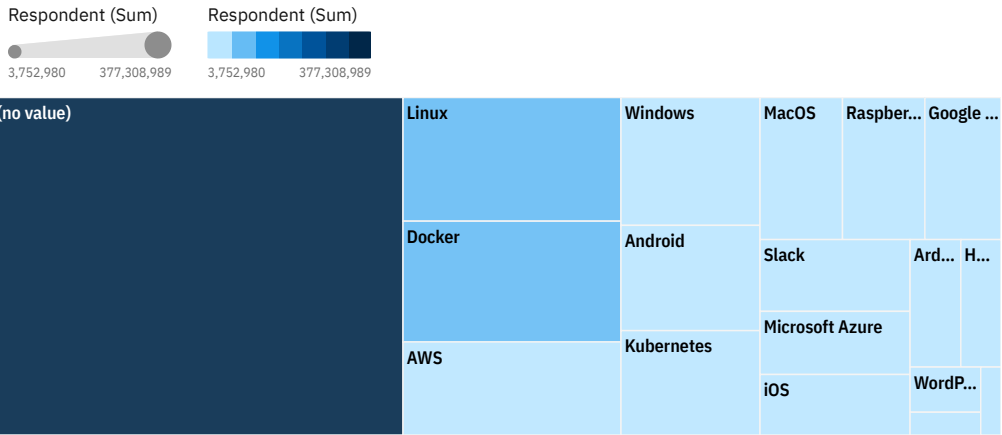
Top 10 LanguageDesireNextYear



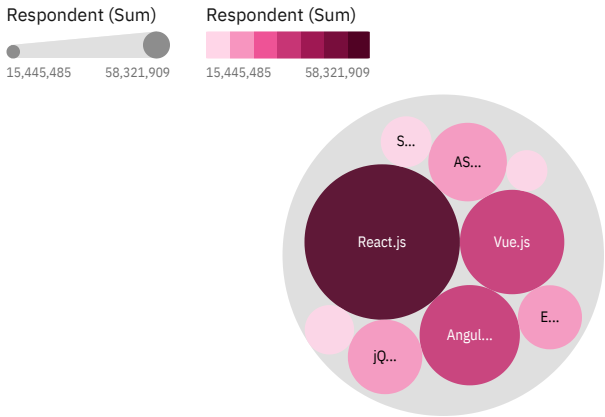
Top 10 DatabaseDesireNextYear



Desired Platforms for the Next Year



Top 10 Web Frameworks Desired for the Next Year

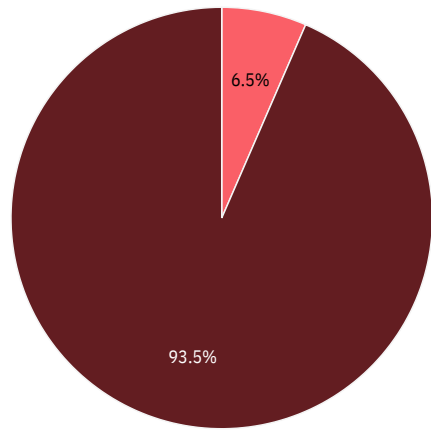


Demographics

Respondent classified by Gender

Gender

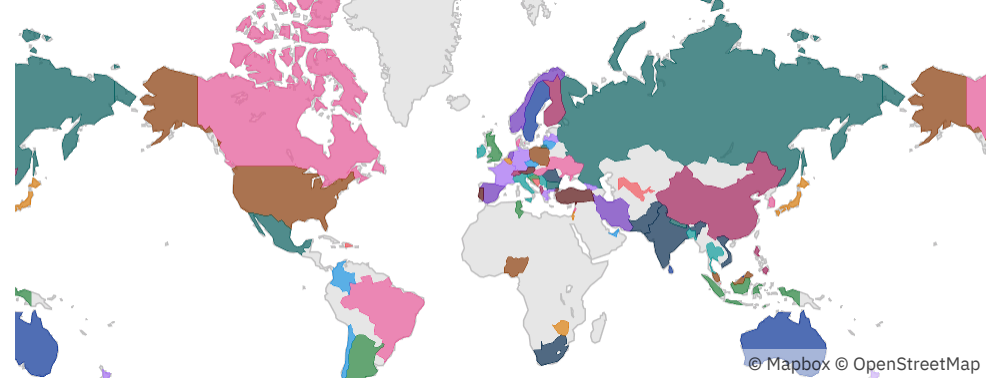
● Woman ● Man



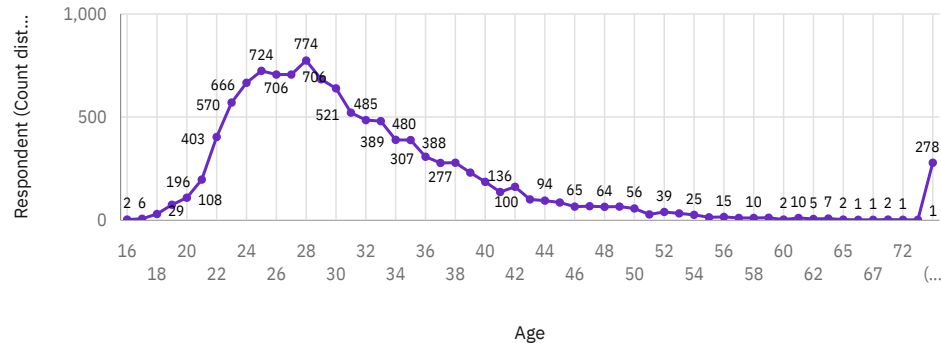
Respondent for Country regions

Respondent

● 16 ● 17 ● 19 ● 24 ● 49 ● 50 ● 53 ● 57 ● 62 ● 67 ● 68 ● 86 ● 87
 ● 92 ● 109 ● 111 ● 114 ● 117 ● 118 ● 119 ● 140 ● 144 ● 163 ● 174 ● 176 ● 188
 ● 201 ● 211 ● 213 ● 217 ● 219 ● 224 ● 241 ● 246 ● 254 ● 259 ● 268 ● 279 ● 304
 ● 305 ● 310 ● 326 ● 330 ● 332 ● 351 ● 373 ● 374 ● 383 ● 388 ● 400 ● 401 ● 402
 ● 410 ● 426 ● 427 ● 435 ● 469 ● 479 ● 486 ● 503 ● 510 ● 520 ● 533 ● 539 ● 542



Respondent Count by Age



Respondent by Gender Classified by EdLevel

EdLevel

● (no value) ● Associate degree ● I never completed any formal edu...
 ● Bachelor's degree (BA, BS, B.Eng,...) ● Master's degree (MA, MS, M.Eng,...)
 ● Other doctoral degree (Ph.D, Ed.D,...) ● Professional degree (JD, MD, etc.)

