

## User Accounts CRUD Operations - Mini Project

Develop Spring Boot Web application with below functionalities

- 1) Create User
- 2) View Users
- 3) Edit & Update User
- 4) Delete User
- 5) Activate & In-Activate User

### Tech Stack:

- 1) Java 17
- 2) Spring Boot 3.x
- 3) Thymeleaf
- 4) Bootstrap
- 5) H2 DB

Please find Screens Design below

#### Screen-1: Create User Account

Create Account

Full Name

John Doe

Email ID

Johndoe@gmail.com


Mobile Number

1234567890

Gender

☒ Male ☐ Female

DOB













yyyy-mm-dd 

SSN

123456

Submit

## Screen - 2: Display User Accounts

View Accounts								
Show 10 ▾ entries			Search:					
S.NO ▲	Name ◆	Email ◆	Mobile Number ◆	Gender ◆	SSN ◆	Edit ◆	Delete ◆	Action ◆
1	John Doe	Johndoe@gmail.com	1234567890	Male	12345			
2	John Doe	Johndoe@gmail.com	1234567890	Male	12345			
3	John Doe	Johndoe@gmail.com	1234567890	Male	12345			
4	John Doe	Johndoe@gmail.com	1234567890	Male	12345			

=== Learn Here. Lead Anywhere...!! ===