

Employee Attendance and Productivity Analysis

Engineering

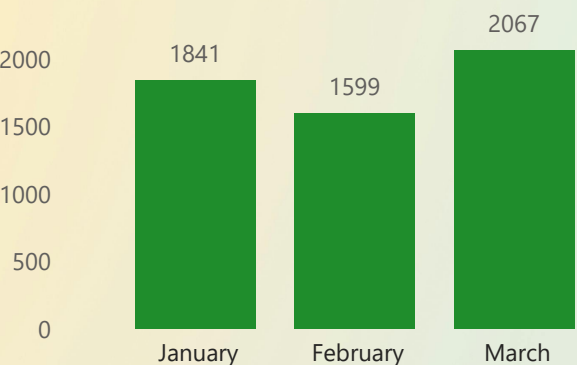
E101

Female

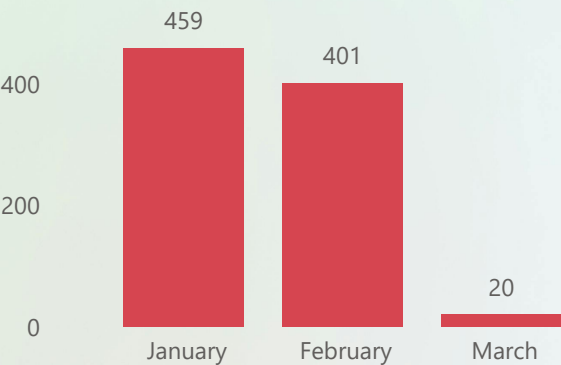
Alex Jackson

Attendance Trends

Present Count per Month

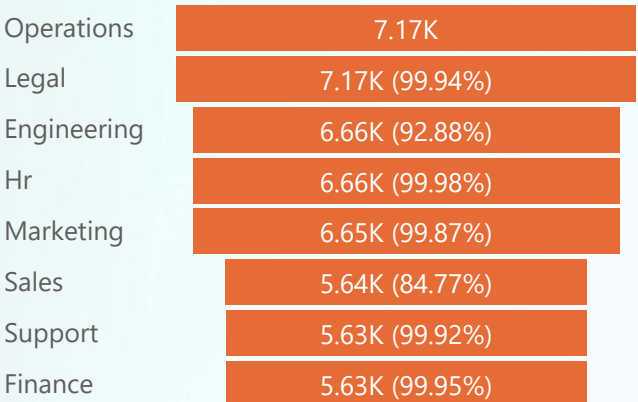


Absent Count per Month



Working Hour Distribution

Sum of HoursWorked by Department

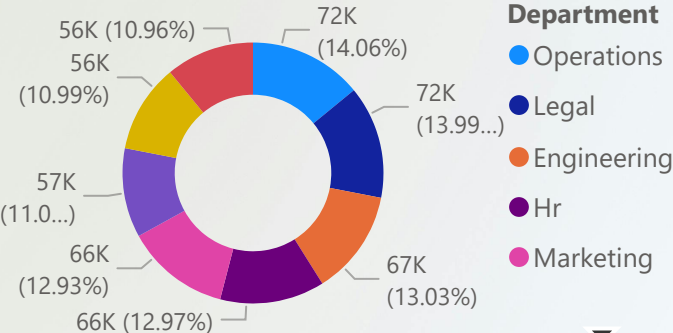


Department - Wise Productivity


Average Productivity per Department



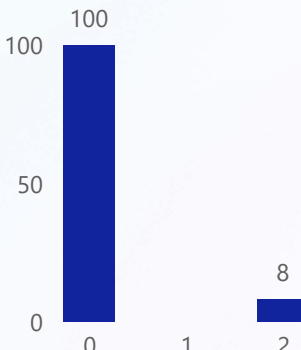
Department's Share of Total Productivity



Employee Count per HoursWorked



Employee Count for OvertimeHours



Department

- ☐ Select all
- ☐ Engineering
- ☐ Finance
- ☐ Hr
- ☐ Legal
- ☐ Marketing
- ☐ Operations
- ☐ Sales
- ☐ Support

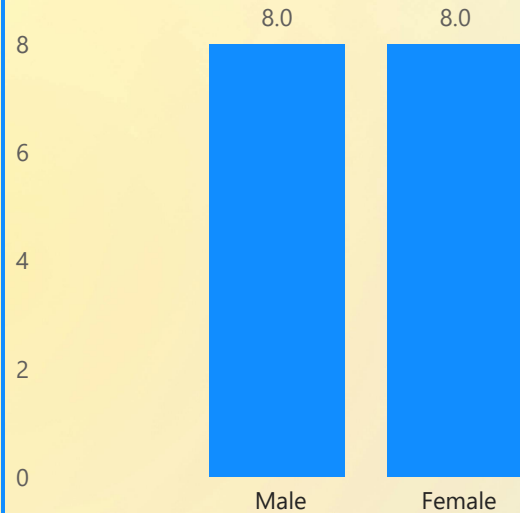
Employee ID

- ☐ Select all
- ☐ E101
- ☐ E102
- ☐ E103
- ☐ E104
- ☐ E105
- ☐ E106
- ☐ E107
- ☐ E108
- ☐ E109

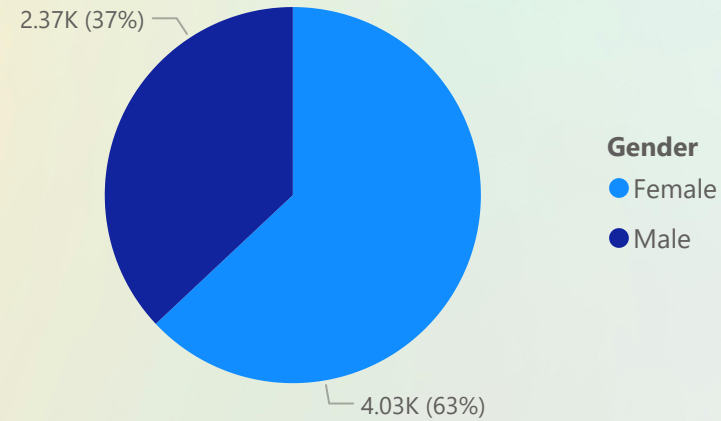


Gender Based Classification

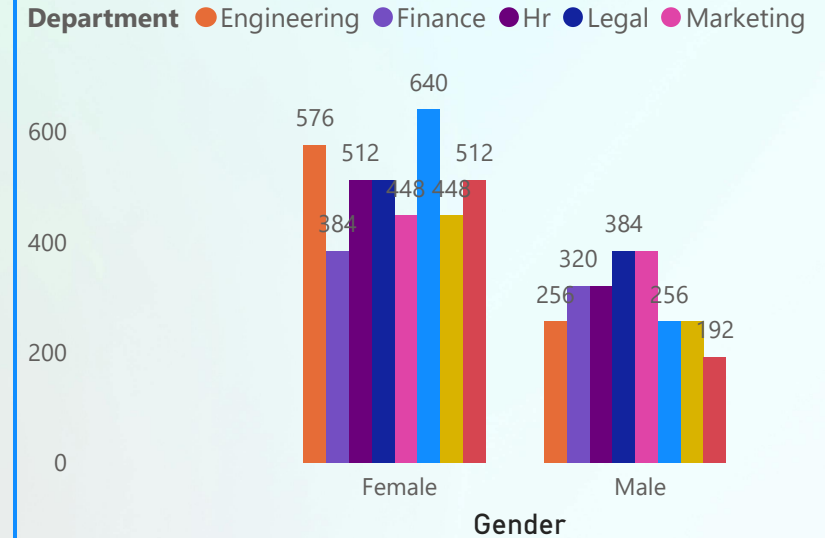
Gender based HoursWorked



Gender based RemoteWork



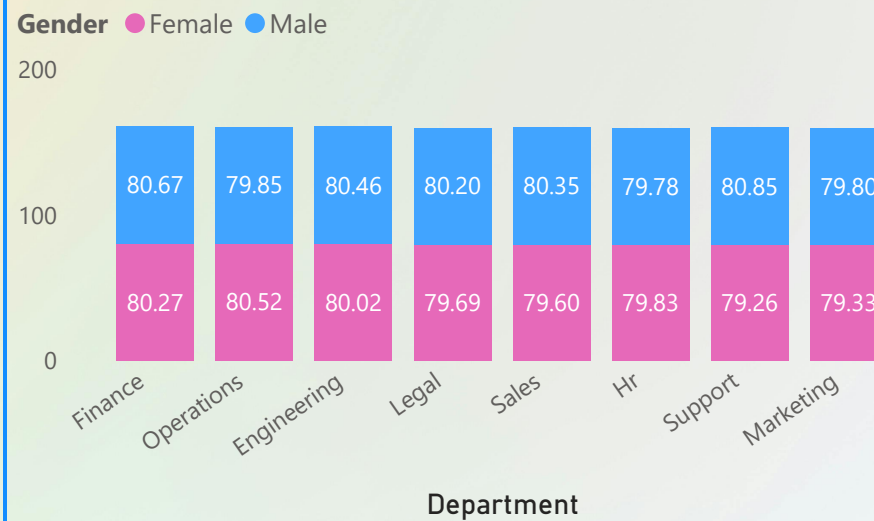
Total Absences by Gender and department



Department

- ☐ Engineering
- ☐ Finance
- ☐ Hr
- ☐ Legal
- ☐ Marketing
- ☐ Operations
- ☐ Sales
- ☐ Support

Average of Productivity by Gender and department



Count of Task Completed based on Department and gender

