

The UNIVARIATE Procedure
Variable: TOTAL_REVENUE

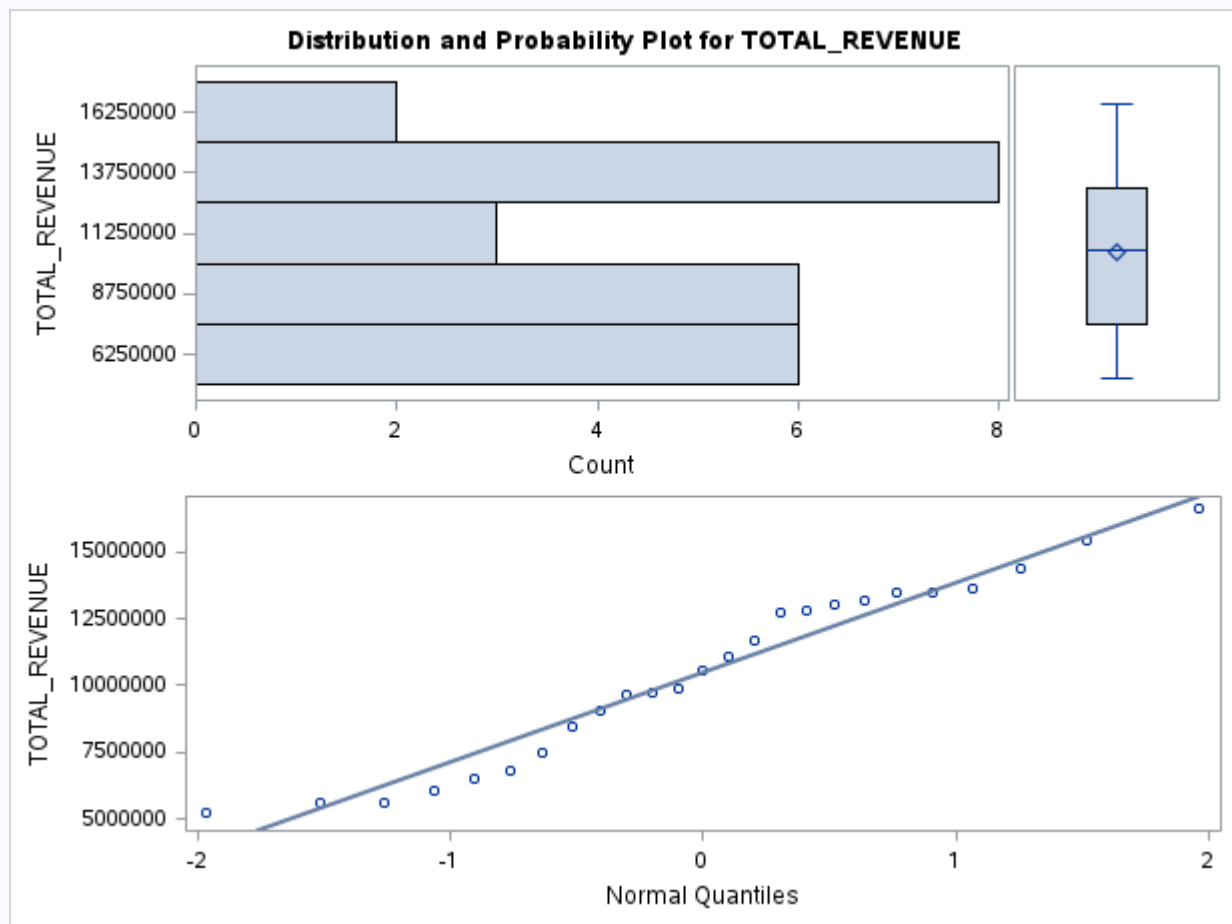
Moments			
N	25	Sum Weights	25
Mean	10491797.2	Sum Observations	262294930
Std Deviation	3358374.44	Variance	1.12787E13
Skewness	-0.0728174	Kurtosis	-1.1287652
Uncorrected SS	3.02263E15	Corrected SS	2.70688E14
Coeff Variation	32.009525	Std Error Mean	671674.889

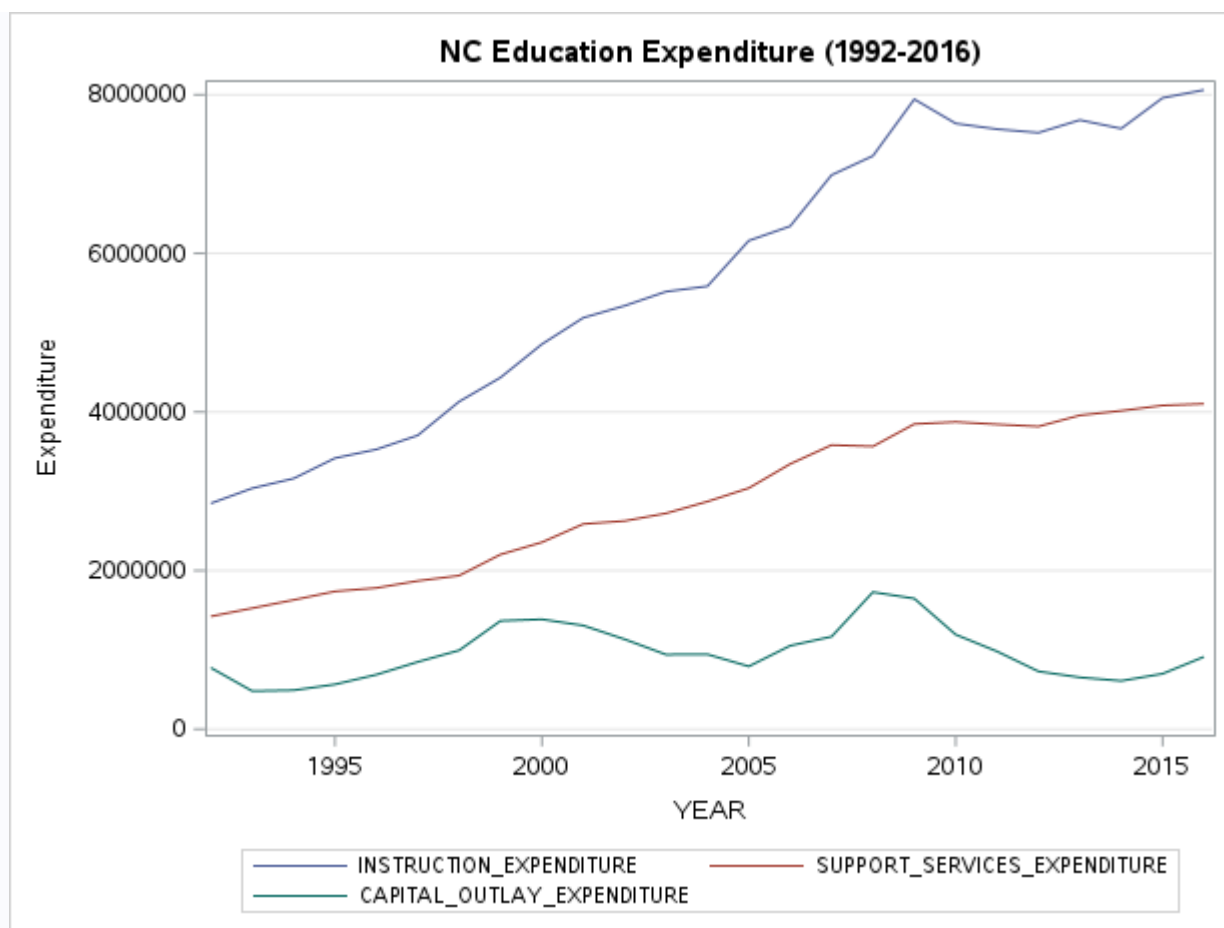
Basic Statistical Measures			
Location		Variability	
Mean	10491797	Std Deviation	3358374
Median	10569600	Variance	1.12787E13
Mode	.	Range	11385169
		Interquartile Range	5629955

Tests for Location: Mu0=0				
Test	Statistic		p Value	
Student's t	t	15.62035	Pr > t 	<.0001
Sign	M	12.5	Pr >= M 	<.0001
Signed Rank	S	162.5	Pr >= S 	<.0001

Quantiles (Definition 5)	
Level	Quantile
100% Max	16621268
99%	16621268
95%	15410564
90%	14409515
75% Q3	13146934
50% Median	10569600
25% Q1	7516979
10%	5648390
5%	5583166
1%	5236099
0% Min	5236099

Extreme Observations			
Lowest		Highest	
Value	Obs	Value	Obs
5236099	1	13462754	23
5583166	2	13610326	17
5648390	3	14409515	20
6076939	4	15410564	18
6516400	5	16621268	19





The UNIVARIATE Procedure
Variable: TOTAL_EXPENDITURE

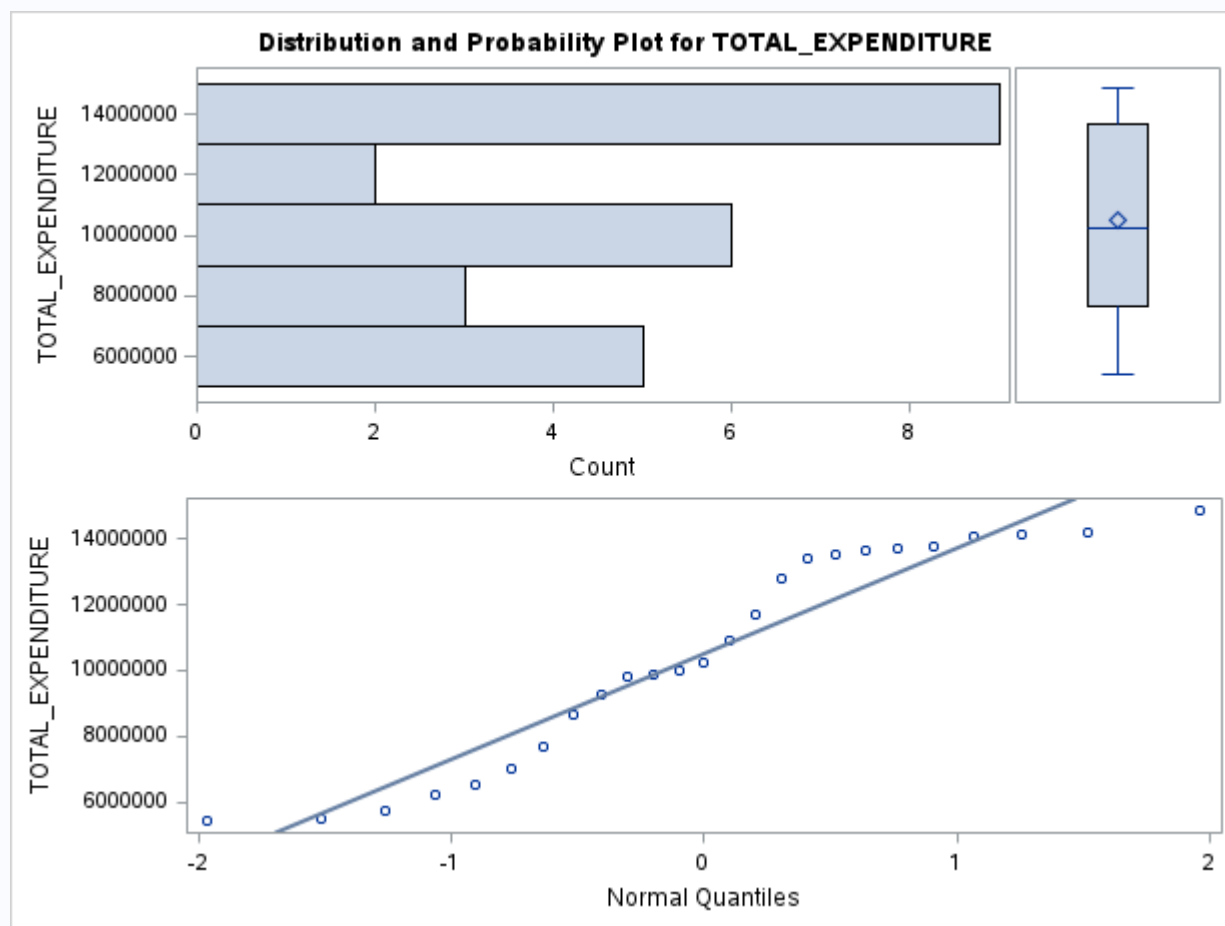
Moments			
N	25	Sum Weights	25
Mean	10512102.7	Sum Observations	262802568
Std Deviation	3218968.63	Variance	1.03618E13
Skewness	-0.2642937	Kurtosis	-1.3998156
Uncorrected SS	3.01129E15	Corrected SS	2.48682E14
Coeff Variation	30.6215484	Std Error Mean	643793.725

Basic Statistical Measures			
Location		Variability	
Mean	10512103	Std Deviation	3218969
Median	10263463	Variance	1.03618E13
Mode	.	Range	9449383
		Interquartile Range	5962460

Tests for Location: Mu0=0				
Test	Statistic		p Value	
Student's t	t	16.32837	Pr > t 	<.0001
Sign	M	12.5	Pr >= M 	<.0001
Signed Rank	S	162.5	Pr >= S 	<.0001

Quantiles (Definition 5)	
Level	Quantile
100% Max	14868070
99%	14868070
95%	14207389
90%	14162497
75% Q3	13650536
50% Median	10263463
25% Q1	7688076
10%	5740906
5%	5475174
1%	5418687
0% Min	5418687

Extreme Observations			
Lowest		Highest	
Value	Obs	Value	Obs
5418687	1	13767024	20
5475174	2	14060699	24
5740906	3	14162497	19
6217951	4	14207389	25
6517111	5	14868070	18



Data Set Name	WORK.NC_DATA	Observations	25
Member Type	DATA	Variables	12
Engine	V9	Indexes	0
Created	03/31/2023 10:42:51	Observation Length	96
Last Modified	03/31/2023 10:42:51	Deleted Observations	0
Protection		Compressed	NO
Data Set Type		Sorted	NO
Label			
Data Representation	SOLARIS_X86_64, LINUX_X86_64, ALPHA_TRU64, LINUX_IA64		
Encoding	utf-8 Unicode (UTF-8)		

Engine/Host Dependent Information	
Data Set Page Size	131072
Number of Data Set Pages	1
First Data Page	1
Max Obs per Page	1363
Obs in First Data Page	25
Number of Data Set Repairs	0
Filename	/saswork/SAS_workB74C0000CB26_odaws01-usw2-2.oda.sas.com/SAS_workB1E80000CB26_odaws01-usw2-2.oda.sas.com/nc_data.sas7bdat
Release Created	9.0401M7
Host Created	Linux
Inode Number	2415930533
Access Permission	rw-r--r--
Owner Name	u62056965
File Size	256KB
File Size (bytes)	262144

Alphabetic List of Variables and Attributes					
#	Variable	Type	Len	Format	Informat
12	CAPITAL_OUTLAY_EXPENDITURE	Num	8	BEST12.	BEST32.
3	ENROLL	Char	1	\$1.	\$1.
5	FEDERAL_REVENUE	Num	8	BEST12.	BEST32.
9	INSTRUCTION_EXPENDITURE	Num	8	BEST12.	BEST32.
7	LOCAL_REVENUE	Num	8	BEST12.	BEST32.
11	OTHER_EXPENDITURE	Char	1	\$1.	\$1.
1	STATE	Char	20	\$20.	\$20.
6	STATE_REVENUE	Num	8	BEST12.	BEST32.
10	SUPPORT_SERVICES_EXPENDITURE	Num	8	BEST12.	BEST32.
8	TOTAL_EXPENDITURE	Num	8	BEST12.	BEST32.
4	TOTAL_REVENUE	Num	8	BEST12.	BEST32.
2	YEAR	Num	8	BEST12.	BEST32.

The MEANS Procedure

Variable	N	Mean	Std Dev	Minimum	Maximum
YEAR	25	2004.00	7.3598007	1992.00	2016.00
TOTAL_REVENUE	25	10491797.20	3358374.44	5236099.00	16621268.00
FEDERAL_REVENUE	25	1034023.04	532786.00	389145.00	2046954.00

Variable	N	Mean	Std Dev	Minimum	Maximum
STATE_REVENUE	25	6179095.16	1693143.29	3283378.00	8287126.00
LOCAL_REVENUE	25	3278679.00	1352616.67	1563576.00	7242123.00
TOTAL_EXPENDITURE	25	10512102.72	3218968.63	5418687.00	14868070.00
INSTRUCTION_EXPENDITURE	25	5736459.52	1815285.04	2847638.00	8060544.00
SUPPORT_SERVICES_EXPENDITURE	25	2893625.96	939411.14	1422278.00	4102549.00
CAPITAL_OUTLAY_EXPENDITURE	25	963093.20	339350.96	480317.00	1728313.00