



# Road Accident Dashboard

Total

417883

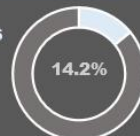
Fatal Casualties

7135



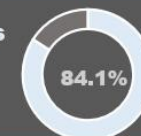
Serious Casualties

59312



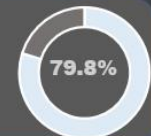
Slight Casualties

351436



Casualties by Cars

333485



Total Casualties by vehicle Type

333485

12798

1032

33672

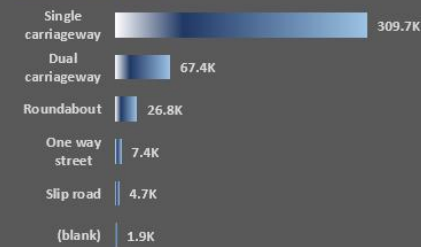
33472

3424


CY Casualties vs PY Casualties Monthly Trend



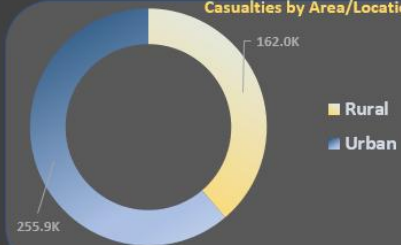
Casualties by Road



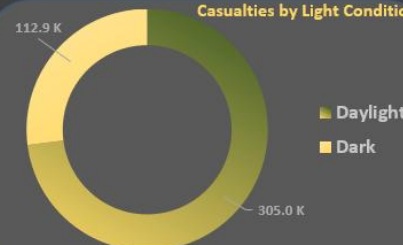
Casualties by Road Surface



Casualties by Area/Location



Casualties by Light Condition



Filter Panel

Accident Date

All Periods

MONTHS

2022

JUN

JUL

AUG

SEP

OCT

NOV

DEC

Urban\_or\_Rura...

Rural

Urban

KPI | Monthly Trend | Road Type | Tree Map | Donut Chart | Data Sheet | Data Analysis Sheet

Dashboard

Primary KPI		Monthly Trend			
Sum of Number_of_Casualties		Year		2021	
417883					
Primary KPI					
Accident_Severi		Sum of Number_of_Casualties			
Fatal		7135			
Serious		59312			
Slight		351436			
Grand Total		417883			

[illegible]

Sum of Number\_of\_Casualties  
417883

All Periods MONTHS  
2022  
JUN JUL AUG SEP OCT NOV DEC  
[Dropdown]

Rural  
Urban

Accident_Severity	Sum of Number_of_Casualties
Fatal	7135
Serious	59312
Slight	351436
Grand Total	417883

Total Severity		
Fatal	7135	1.7%
Other	410748	98.3%

Serious Severity		
Serious	59312	14.2%
Other	358571	85.8%



Vehicle_Type	Sum of Number_of_Casualties
Agricultural vehicle	1032
Cars	333485
Bus	12798
Van	33472
Bike	33672
Others	3424
Grand Total	417883

Car Casualties		
Car	333485	79.8%
Others	84398	20.2%



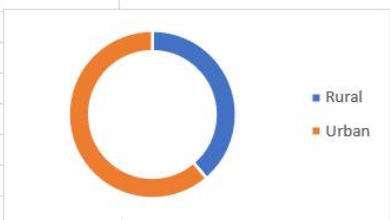
Slight Severity		
Slight	351436	84.1%
Other	66447	15.9%



[Empty box]

Row Labels	Sum of Number_of_Casualties
Rural	162.0K
Urban	255.9K
Grand Total	417883

Row Labels	Sum of Number_of_Casualties
Daylight	305.0 K
Dark	112.9 K
Grand Total	417883



Road_Surface_Conditions	Sum of Number_of_Casualties
Dry	279445
(blank)	396
Wet	115261
Snow or Ice	22781
Grand Total	417883

Road Surf:	No. of Casualties
Dry	279445
(blank)	396
Wet	115261
Snow or Ic	22781



Road_Type	Sum of Number_of_Casualties
(blank)	1.9K
Slip road	4.7K
One way street	7.4K
Roundabout	26.8K
Dual carriageway	67.4K
Single carriageway	309.7K
Grand Total	417883

