

Credit Card Customer Report

Revenue

57M

Total Interest

7.98M

Income

588M

CSS

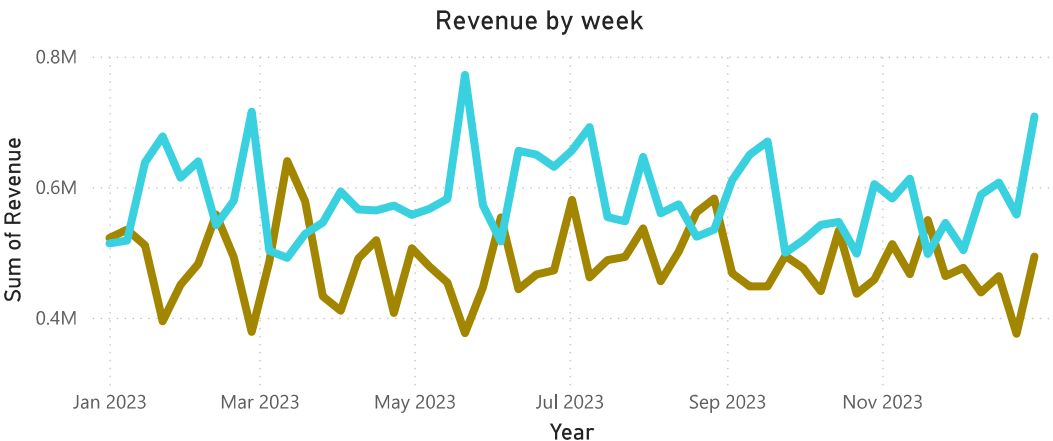
3.19

M

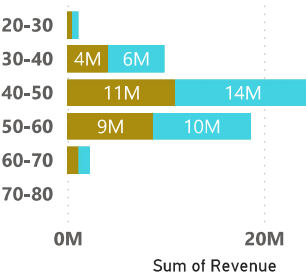
31M

F

26M



Revenue by Age Group



week_start_date

All

Q4

Q3

Q2

Q1

Gold

Silver

Blue

Platinum

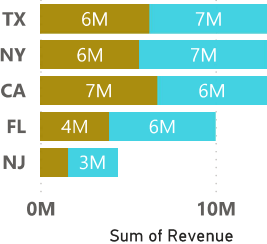
Swipe

Online

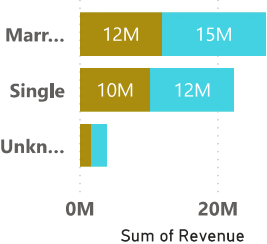
Chip

customer_job	Sum of Revenue	Sum of interest_earned	Sum of income
Blue-collar	7040606	9,67,751.42	73516911
Businessman	17697472	25,84,604.01	190350431
Govt	8335534	11,82,230.84	90834727
Retirees	4617448	6,41,692.22	49619308
Selfemployed	8542826	11,41,510.40	77659931
White-collar	10283124	14,64,690.92	105618475
Total	56517011	79,82,479.81	587599783

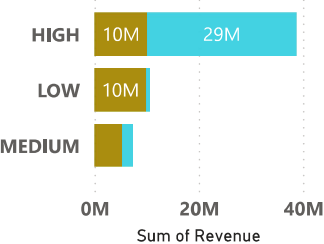
Top 5 States



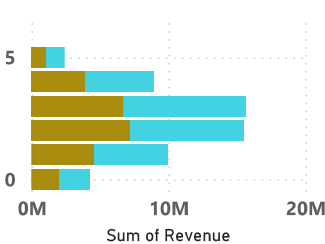
Revenue by Marietal Status



Revenue by Income Group



Revenue by Dependent Count



Revenue by Education

