

# PROFIT ANALYSIS



Sales  
2.3M



Profit  
286.4K

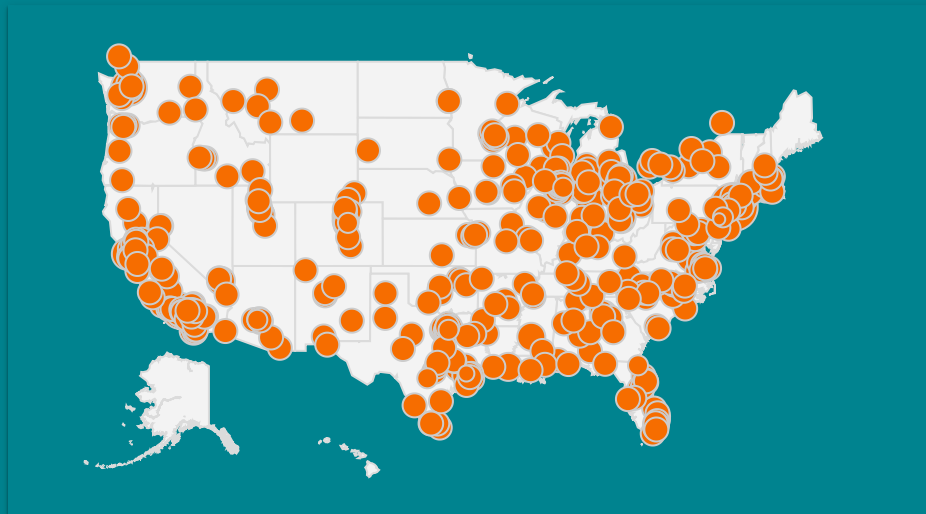


Quantity  
37.9K



# of States  
49

USA Map



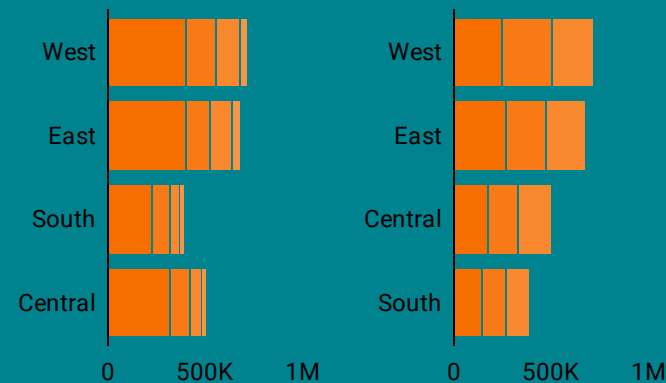
State	City	Region	Profit ▾
New York	New York City	East	62,036.98
California	Los Angeles	West	30,440.76
Washington	Seattle	West	29,156.1
California	San Francisco	West	17,507.39
Michigan	Detroit	Central	13,181.79
Indiana	Lafayette	Central	8,976.1

1 - 100 / 604

Region | Ship Mode



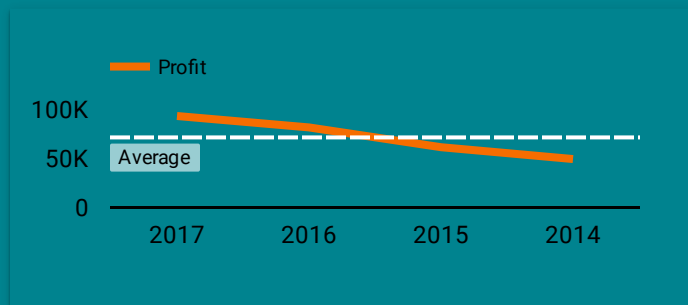
Region | Category



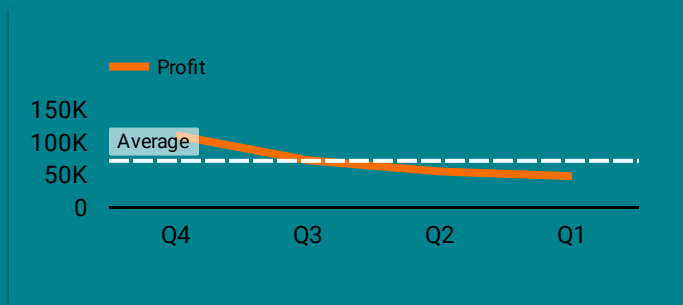
Region	Category	Shipping	Profit ▾
West	Office Sup...	Standard ...	30,501.2
East	Technology	Standard ...	30,004.72
East	Office Sup...	Standard ...	25,707.07
Central	Technology	Standard ...	24,331.28
West	Technology	Standard ...	18,696.98
West	Technology	First Class	13,813.07

1 - 48 / 48

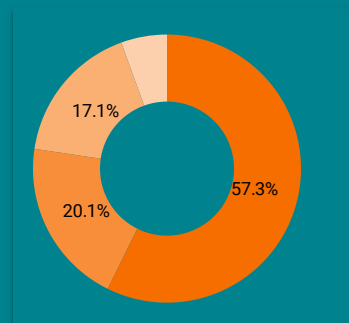
Profit by Year



Profit by Quarter



Ship Mode



Category

