

Product Sales Analysis

Date
2018

City
All

Product
All

Sales Channel
All

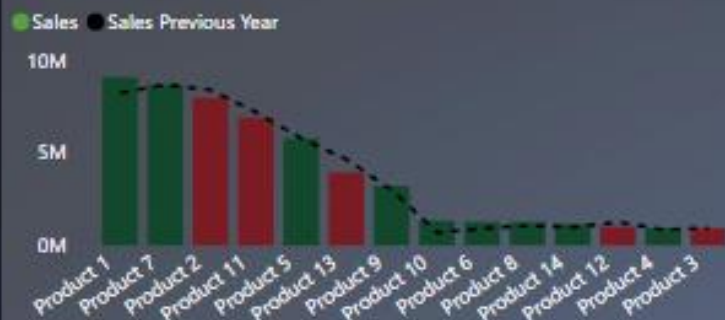
Sales
53.46M vs PY% 1.65%

Profit
19.79M vs PY% 0.56%

Profit Margin
37.0%

Products Sold
23K

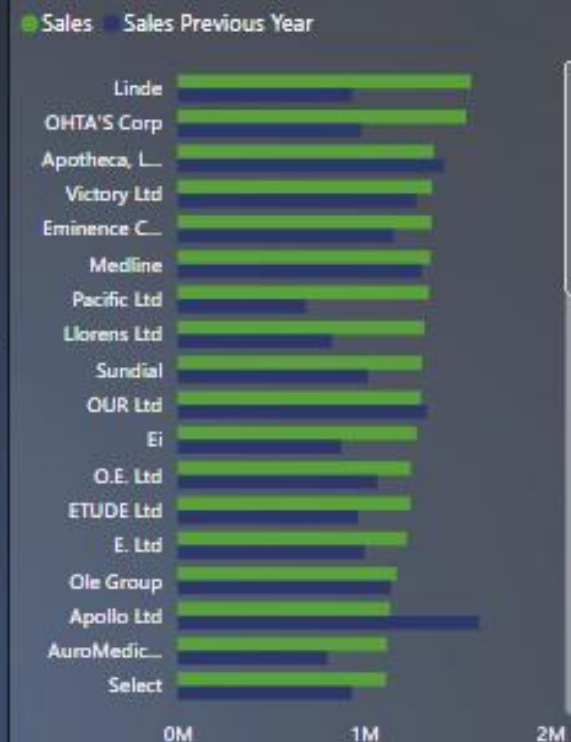
Current Year and Previous Year Sales by Product



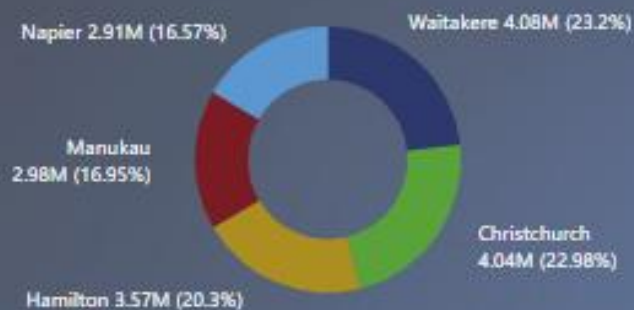
Current Year and Previous Year Sales by Product



Sales and Sales Previous Year by Customer Names



Sales by City



Profit, Profit Last Year and Profit Margin by Channel

