

Security Incidents & Manpower Overview


Year

All



Total Incidents

3,189



Average Daily Officers

80


Incident Rate per 100 Officers

1.98



Human Factor Incidents

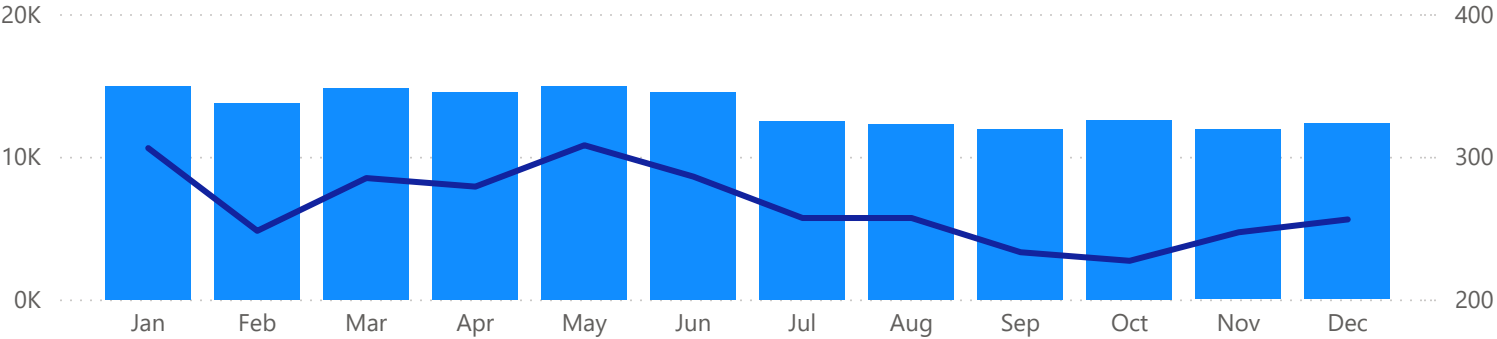
79.90% 2,548



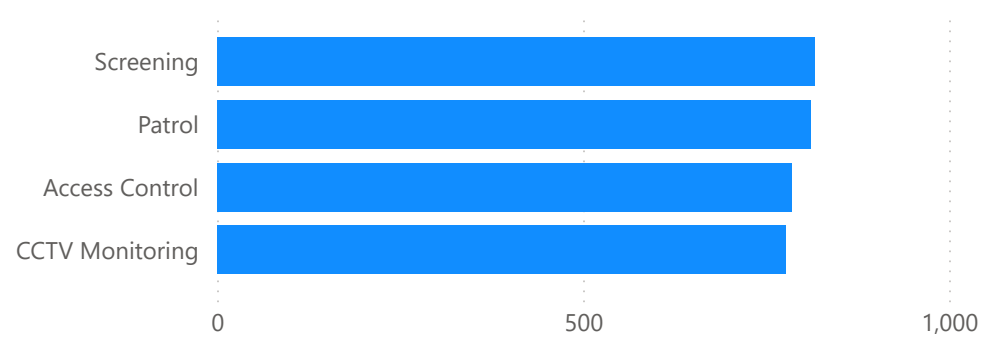
Average Fatigue Score

4.95

Monthly Incidents Vs Manpower Levels



Top Incident-Prone Stations



Airport

All

Station

All

Shift

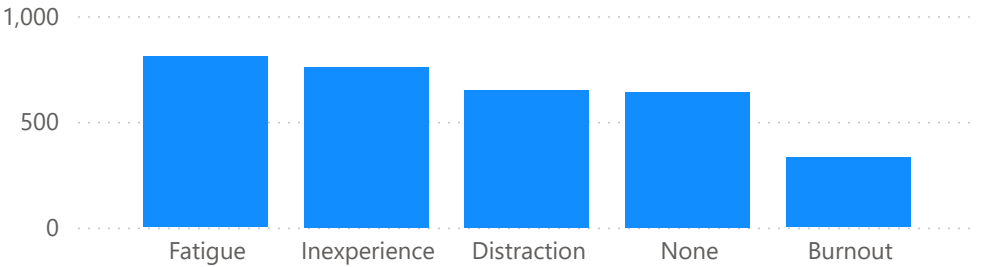
All

Category

All

| Airport | Station | Shift | Category | Root Cause | Officer ID |
|-----------------------|----------------|-----------|---------------|--------------|------------|
| Harry Mwanga Nkumbula | Access Control | Afternoon | Access Breach | Distraction | O3064 |
| Harry Mwanga Nkumbula | Access Control | Afternoon | Access Breach | Distraction | O5078 |
| Harry Mwanga Nkumbula | Access Control | Afternoon | Access Breach | Distraction | O8750 |
| Harry Mwanga Nkumbula | Access Control | Afternoon | Access Breach | Distraction | O8807 |
| Harry Mwanga Nkumbula | Access Control | Afternoon | Access Breach | Fatigue | O2409 |
| Harry Mwanga Nkumbula | Access | Afternoon | Access | Inexperience | O1802 |

Distribution of Human Factors



Date

All

Month Name

All