

# Cucumber Report

16-Mar-2023, 8:10:35 pm

Start : Mar 16, 8:10:19.788 pm

End : Mar 16, 8:10:33.664 pm

Duration : 13.876 s

Features

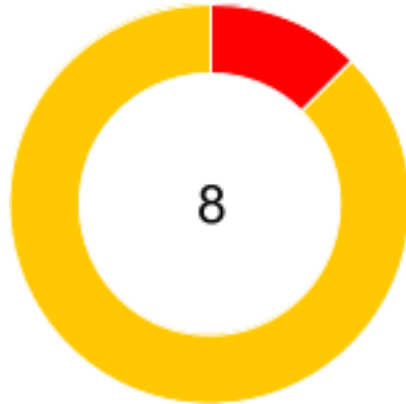
Scenarios

Steps

PASSED - 0  
FAILED - 1  
SKIPPED - 0

PASSED - 0  
FAILED - 1  
SKIPPED - 0

PASSED - 0  
FAILED - 1  
SKIPPED - 7







#	Feature Name	T	P	F	S	Duration
1	User Creates Contact in Salesforce Application	1	0	1	0	13.876 s

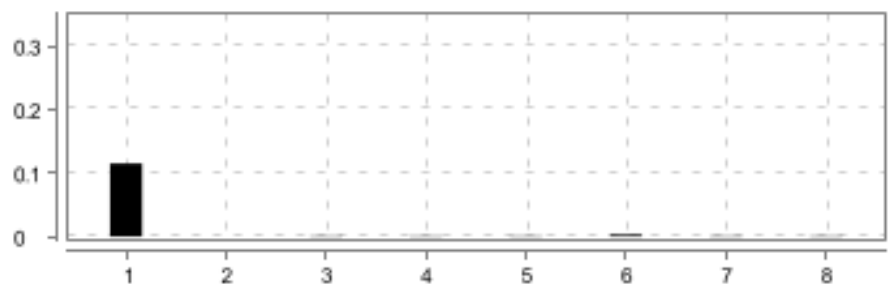




#	Feature Name	Scenario Name	T	P	F	S	Duration
1	User Creates Contact in Salesforce Application	User Login with valid user details and creates contact	8	0	1	7	13.869 s

**(F)- User Creates Contact in Salesforce Application**

<b>FAILED</b>	<b>DURATION - 13.876 s</b>	Scenarios		Steps	
/ 8:10:19.788 pm // 8:10:33.664 pm /		Total - 1	1	Total - 8	8
		Pass - 0		Pass - 0	
		Fail - 1		Fail - 1	
		Skip - 0		Skip - 7	

**(S)- User Login with valid user details and creates contact**

<div><div>FAILED</div><div>DURATION - 13.869 s</div></div>		<div></div>	<div>Steps</div> <div>Total - 8</div> <div>Pass - 0</div> <div>Fail - 1</div> <div>Skip - 7</div> <td rowspan="4"><div></div></td>	<div></div>
/ 8:10:19.795 pm // 8:10:33.664 pm /				
User Creates Contact in Salesforce Application				
@CreateContact				

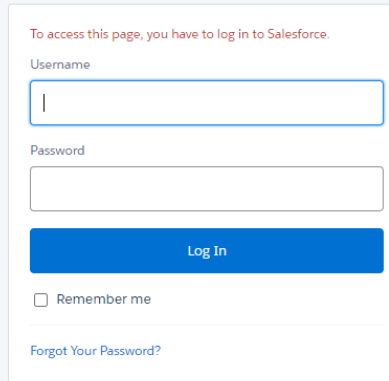
#	Step / Hook Details	Status	Duration
1	Given - Given User opens salesforce login page java.lang.NullPointerException: Cannot invoke "org.openqa.selenium.WebDriver.get(String)" because "this.driver" is null at pages.SalesforceLoginPage.loginToApplication(SalesforceLoginPage.java:33) at stepDefinitions.CreateContactSteps.userOpensSalesforceLoginPage(CreateContactSteps.java:22) at ?.User opens salesforce login page(file:///C:/Users/DELL/IdeaProjects/2021mt93106_Bits_Project/src/test/resources/features/userCreateContact.feature:6) * Not displayable characters are replaced by '?'. 	FAILED	0.115 s
2	When - When User login with valid username and password	SKIPPED	0.000 s
3	Then - Then User is successfully logged in	SKIPPED	0.001 s
4	When - When User navigates to home page	SKIPPED	0.001 s
5	When - When User clicks on Contact tab	SKIPPED	0.001 s
6	When - When User selects New	SKIPPED	0.003 s
7	And - And clicks on Save	SKIPPED	0.001 s
8	Then - Then New Contact is created successfully	SKIPPED	0.001 s
	AFTER - stepDefinitions.BaseSteps.tearDown(io.cucumber.java.Scenario)	PASSED	1.072 s
	User_Login_with_valid_user_details_and_creates_contact		

#	Step / Hook Details	Status	Duration
			

(Step) AFTER - stepDefinitions.  
BaseSteps.tearDown(io.cucumber.java.  
Scenario)

(S) User Login with valid user details and  
creates contact

(F) User Creates Contact in Salesforce  
Application



The image shows the Salesforce login page. At the top center is the Salesforce logo, which consists of a blue cloud shape with the word "salesforce" in white lowercase letters. Below the logo is a white rectangular login form. Inside the form, at the top, is a red error message: "To access this page, you have to log in to Salesforce." Below this message are two input fields: "Username" and "Password". The "Username" field contains a single vertical bar character "|". Below the password field is a blue "Log In" button. Under the button is a checkbox labeled "Remember me". At the bottom of the form is a blue link that says "Forgot Your Password?".