

BANK LOAN REPORT | SUMMARY



Total Loan Applications

38.6K

MTD

4.3K

MoM

6.91%

Total Funded Amount

\$435.8M

MTD

\$54M

MoM

13.0%

Total Received Amount

473.1M

MTD

58M

MoM

15.8%

Avg Interest Rate

12.0%

MTD
12.36%

MoM
3.5%

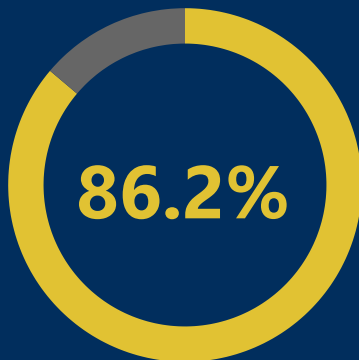
Avg DTI

13.3%

MTD
13.67%

MoM
2.7%

GOOD LOAN ISSUED



Good Loan Applications

33K

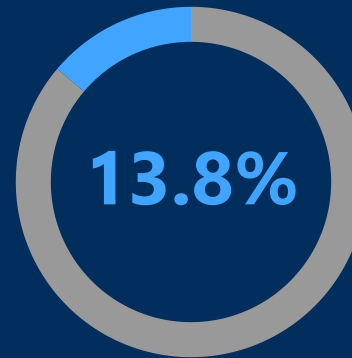
Good Loan Funded Amount

\$370.2M

Good Loan Received Amount

\$435.8M

BAD LOAN ISSUED



Bad Loan Applications

5K

Bad Loan Funded Amount

\$65.5M

Bad Loan Received...

\$37.3M

State

All

Grade

All

Purpose

All

LOAN STATUS

Loan Status	Total loan applications	Total Funded Amount	Total Received Amount	MTD Funded Amount	MTD Received Amount	AVG Interest Rate	Avg DTI
Current	1,098.0	\$18,866,500.0	24,199,914.0	\$3,946,625	4,934,318	15.1%	14.7%
Charged Off	5,333.0	\$65,532,225.0	37,284,763.0	\$8,732,775	5,324,211	13.9%	14.0%
Fully Paid	32,145.0	\$351,358,350.0	411,586,256.0	\$41,302,025	47,815,851	11.6%	13.2%
Grad Total	38,576.0	\$435,757,075.0	473,070,933.0	\$53,981,425	58,074,380	12.0%	13.3%

BANK LOAN REPORT | OVERVIEW



Total Loan Applications

38.6K

MTD

4.3K

MoM

6.91%

Total Funded Amount

\$435.8M

MTD

\$54M

MoM

13.0%

Total Received Amount

473.1M

MTD

58M

MoM

15.8%

Avg Interest Rate

12.0%

MTD

12.36%

MoM

3.5%

Avg DTI

13.3%

MTD

13.67%

MoM

2.7%

Select Measure

Total Funded Amount

State

All

Grade

All

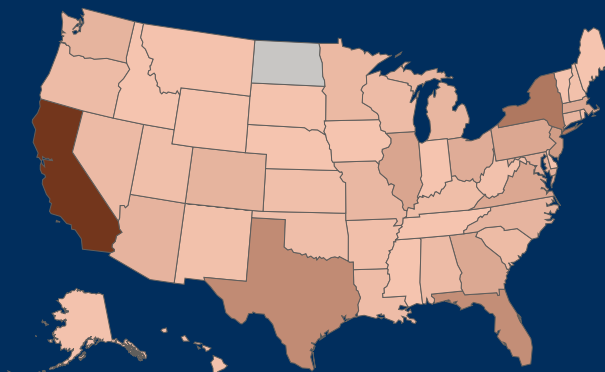
Purpose

All

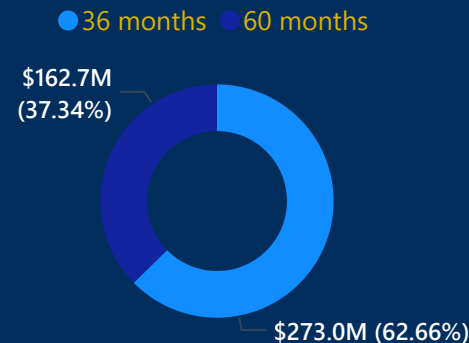
Total Funded Amount by Month



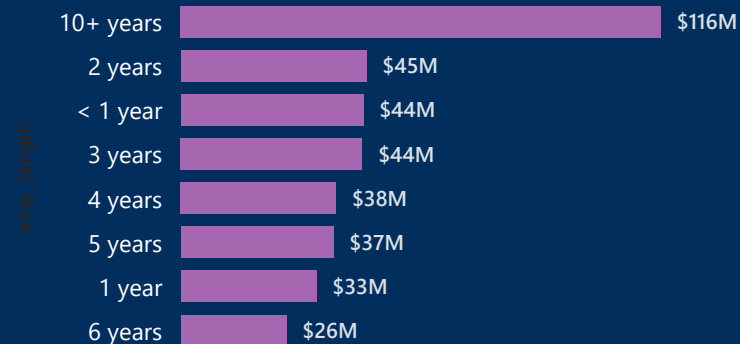
Total Funded Amount by State



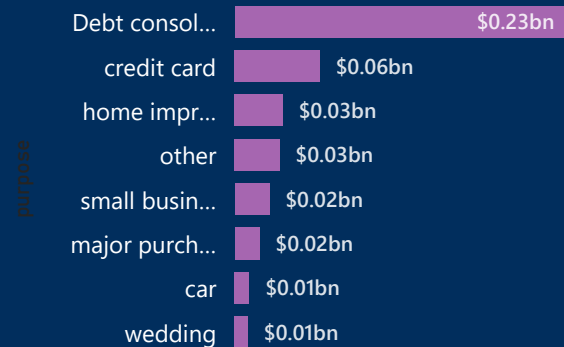
Total Funded Amount by term




Total Funded Amount by emp_length



Total Funded Amount by purpose



Total Funded Amount by home_ownership



BANK LOAN REPORT | DETAILS



Total Loan Applications

38.6K

MTD

4.3K

MoM

6.91%

Total Funded Amount

\$435.8M

MTD

\$54M

MoM

13.0%

Total Received Amount

473.1M

MTD

58M

MoM

15.8%

Avg Interest Rate

12.0%

MTD

12.36%

MoM

3.5%

Avg DTI

13.3%

MTD

13.67%

MoM

2.7%

Select Measure

Total Funded Amount

State

All

Grade

All

Purpose

All

id	Purpose	Home Ownership	grade	Grade	Issue Date	Funded Amount	Interest Rate	Installment	Amount Received
54734	Debt consolidation	RENT	B	B4	Monday, August 09, 2021	\$25,000.0	0.12	829.10	29,330.0
55742	credit card	RENT	B	B5	Saturday, May 08, 2021	\$7,000.0	0.11	228.22	8,216.0
57245	Debt consolidation	OWN	C	C2	Wednesday, March 10, 2021	\$1,200.0	0.13	40.50	1,458.0
57416	Debt consolidation	RENT	C	C3	Tuesday, November 09, 2021	\$10,800.0	0.14	366.86	13,208.0
58915	Debt consolidation	RENT	B	B3	Thursday, April 08, 2021	\$7,500.0	0.10	162.34	5,844.0
59006	credit card	MORTGAGE	C	C5	Thursday, September 09, 2021	\$3,000.0	0.14	102.92	3,705.0
61390	credit card	MORTGAGE	A	A5	Wednesday, February 10, 2021	\$4,000.0	0.08	125.13	4,452.0
61419	Debt consolidation	RENT	D	D2	Wednesday, February 10, 2021	\$5,600.0	0.15	194.02	6,475.0
62102	Debt consolidation	RENT	B	B1	Saturday, April 10, 2021	\$3,200.0	0.10	103.08	3,414.0
65426	car	MORTGAGE	B	B1	Monday, August 09, 2021	\$4,000.0	0.11	131.22	2,755.0
65640	home improvement	MORTGAGE	C	C2	Saturday, May 08, 2021	\$5,000.0	0.11	87.19	3,154.0
66431	Debt consolidation	RENT	B	B5	Tuesday, February 09, 2021	\$2,525.0	0.12	84.12	3,028.0
66749	Debt consolidation	MORTGAGE	C	C4	Wednesday, December 08, 2021	\$10,625.0	0.13	360.43	12,975.0
66943	Debt consolidation	RENT	B	B4	Tuesday, August 10, 2021	\$2,800.0	0.11	61.57	3,144.0
66964	Debt consolidation	MORTGAGE	D	D3	Tuesday, June 08, 2021	\$7,500.0	0.13	253.58	9,129.0
67503	Debt consolidation	MORTGAGE	A	A4	Saturday, October 09, 2021	\$10,000.0	0.09	316.11	11,280.0
68163	small business	MORTGAGE	A	A3	Wednesday, February 10, 2021	\$3,000.0	0.07	92.82	3,342.0
68381	Debt consolidation	RENT	A	A5	Monday, March 08, 2021	\$6,625.0	0.09	209.54	7,542.0