



Extracting and Visualizing Stock Data

Description

Extracting essential data from a dataset and displaying it is a necessary part of data science; therefore individuals can make correct decisions based on the data. In this assignment, you will extract some stock data, you will then display this data in a graph.

Table of Contents

- Define a Function that Makes a Graph
- Question 1: Use yfinance to Extract Stock Data
- Question 2: Use Webscraping to Extract Tesla Revenue Data
- Question 3: Use yfinance to Extract Stock Data
- Question 4: Use Webscraping to Extract GME Revenue Data
- Question 5: Plot Tesla Stock Graph
- Question 6: Plot GameStop Stock Graph

Estimated Time Needed: **30 min**

***Note*:-** If you are working in IBM Cloud Watson Studio, please replace the command for installing nbformat from `!pip install nbformat==4.2.0` to simply `!pip install nbformat`

```
In [5]: !pip install yfinance==0.1.67
!mamba install bs4==4.10.0 -y
!pip install nbformat==4.2.0
```

Collecting yfinance==0.1.67

Downloading yfinance-0.1.67-py2.py3-none-any.whl (25 kB)

Requirement already satisfied: pandas>=0.24 in /home/jupyterlab/conda/envs/python/lib/python3.7/site-packages (from yfinance==0.1.67) (1.3.5)

Requirement already satisfied: numpy>=1.15 in /home/jupyterlab/conda/envs/python/lib/python3.7/site-packages (from yfinance==0.1.67) (1.21.6)

Requirement already satisfied: requests>=2.20 in /home/jupyterlab/conda/envs/python/lib/python3.7/site-packages (from yfinance==0.1.67) (2.29.0)

Collecting multitasking>=0.0.7 (from yfinance==0.1.67)

Downloading multitasking-0.0.11-py3-none-any.whl (8.5 kB)

Requirement already satisfied: lxml>=4.5.1 in /home/jupyterlab/conda/envs/python/lib/python3.7/site-packages (from yfinance==0.1.67) (4.9.2)

Requirement already satisfied: python-dateutil>=2.7.3 in /home/jupyterlab/conda/envs/python/lib/python3.7/site-packages (from pandas>=0.24->yfinance==0.1.67) (2.8.2)

Requirement already satisfied: pytz>=2017.3 in /home/jupyterlab/conda/envs/python/lib/python3.7/site-packages (from pandas>=0.24->yfinance==0.1.67) (2023.3)

Requirement already satisfied: charset-normalizer<4,>=2 in /home/jupyterlab/conda/envs/python/lib/python3.7/site-packages (from requests>=2.20->yfinance==0.1.67) (3.1.0)

Requirement already satisfied: idna<4,>=2.5 in /home/jupyterlab/conda/envs/python/lib/python3.7/site-packages (from requests>=2.20->yfinance==0.1.67) (3.4)

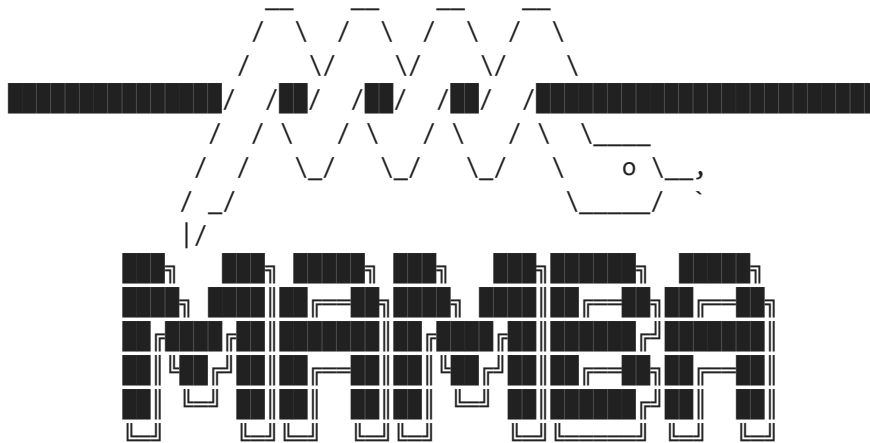
Requirement already satisfied: urllib3<1.27,>=1.21.1 in /home/jupyterlab/conda/envs/python/lib/python3.7/site-packages (from requests>=2.20->yfinance==0.1.67) (1.26.15)

Requirement already satisfied: certifi>=2017.4.17 in /home/jupyterlab/conda/envs/python/lib/python3.7/site-packages (from requests>=2.20->yfinance==0.1.67) (2023.5.7)

Requirement already satisfied: six>=1.5 in /home/jupyterlab/conda/envs/python/lib/python3.7/site-packages (from python-dateutil>=2.7.3->pandas>=0.24->yfinance==0.1.67) (1.16.0)

Installing collected packages: multitasking, yfinance

Successfully installed multitasking-0.0.11 yfinance-0.1.67



mamba (1.4.2) supported by @QuantStack

GitHub: <https://github.com/mamba-org/mamba>

Twitter: <https://twitter.com/QuantStack>

Looking for: ['bs4==4.10.0']

[+] 0.0s						
[+] 0.1s						
pkgs/main/linux-64		0.0 B /	???.?MB @	???.?MB/s	0.1s	
pkgs/main/noarch		0.0 B /	???.?MB @	???.?MB/s	0.1s	
pkgs/r/linux-64		0.0 B /	???.?MB @	???.?MB/s	0.1s	
pkgs/r/noarch		0.0 B /	???.?MB @	???.?MB/s	0.1s	[+]
0.2s						
pkgs/main/linux-64		16.4kB /	???.?MB @	105.8kB/s	0.2s	
pkgs/main/noarch		0.0 B /	???.?MB @	???.?MB/s	0.2s	
pkgs/r/linux-64		0.0 B /	???.?MB @	???.?MB/s	0.2s	
pkgs/r/noarch		0.0 B /	???.?MB @	???.?MB/s	0.2s	[+]
0.3s						
pkgs/main/linux-64		434.2kB /	???.?MB @	1.7MB/s	0.3s	
pkgs/main/noarch		540.7kB /	???.?MB @	2.1MB/s	0.3s	
pkgs/r/linux-64		417.8kB /	???.?MB @	1.6MB/s	0.3s	
pkgs/r/noarch		446.5kB /	???.?MB @	1.8MB/s	0.3s	pkg
s/main/noarch		855.4kB @	2.7MB/s	0.3s		
[+] 0.4s						
pkgs/main/linux-64		880.6kB /	???.?MB @	2.5MB/s	0.4s	
pkgs/r/linux-64		897.0kB /	???.?MB @	2.5MB/s	0.4s	
pkgs/r/noarch		905.2kB /	???.?MB @	2.5MB/s	0.4s	[+]
0.5s						
pkgs/main/linux-64		1.3MB /	???.?MB @	2.8MB/s	0.5s	
pkgs/r/linux-64		1.3MB /	???.?MB @	2.9MB/s	0.5s	
pkgs/r/noarch		1.4MB /	???.?MB @	3.0MB/s	0.5s	[+]
0.6s						
pkgs/main/linux-64		1.8MB @	3.2MB/s		0.6s	
pkgs/r/linux-64		1.9MB @	3.2MB/s	Finalizing	0.6s	
pkgs/r/noarch		1.8MB @	3.3MB/s		0.6s	pkg
s/r/linux-64		@	3.2MB/s	0.6s		
[+] 0.7s						
pkgs/main/linux-64		2.2MB @	3.4MB/s		0.7s	
pkgs/r/noarch		2.3MB @	3.5MB/s	Finalizing	0.7s	pkg
s/r/noarch		@	3.5MB/s	0.7s		
[+] 0.8s						
pkgs/main/linux-64		2.7MB /	???.?MB @	3.5MB/s	0.8s	[+]
0.9s						
pkgs/main/linux-64		3.1MB /	???.?MB @	3.6MB/s	0.9s	[+]
1.0s						
pkgs/main/linux-64		3.5MB /	???.?MB @	3.6MB/s	1.0s	[+]
1.1s						
pkgs/main/linux-64		3.9MB /	???.?MB @	3.6MB/s	1.1s	[+]
1.2s						
pkgs/main/linux-64		4.4MB /	???.?MB @	3.7MB/s	1.2s	[+]
1.3s						
pkgs/main/linux-64		4.9MB /	???.?MB @	3.8MB/s	1.3s	[+]
1.4s						
pkgs/main/linux-64		4.9MB /	???.?MB @	3.8MB/s	1.4s	[+]
1.5s						
pkgs/main/linux-64		5.7MB /	???.?MB @	3.9MB/s	1.5s	[+]
1.6s						
pkgs/main/linux-64		6.1MB /	???.?MB @	3.9MB/s	1.6s	[+]
1.7s						
pkgs/main/linux-64		6.4MB /	???.?MB @	3.9MB/s	1.7s	[+]
1.8s						
pkgs/main/linux-64		6.5MB @	4.0MB/s	1.8s		

Pinned packages:
- python 3.7.*

Transaction




































Prefix: /home/jupyterlab/conda/envs/python

Updating specs:

- bs4==4.10.0
- ca-certificates
- certifi
- openssl

Package	Version	Build	Channel	Size
Install:				
+ bs4	4.10.0	hd3eb1b0_0	pkgs/main/noarch	10kB
Upgrade:				
- ca-certificates	2023.5.7	hbcca054_0	conda-forge	
+ ca-certificates	2023.12.12	h06a4308_0	pkgs/main/linux-64	129kB
- openssl	1.1.1t	h0b41bf4_0	conda-forge	
+ openssl	1.1.1w	h7f8727e_0	pkgs/main/linux-64	4MB
Downgrade:				
- beautifulsoup4	4.11.1	pyha770c72_0	conda-forge	
+ beautifulsoup4	4.10.0	pyh06a4308_0	pkgs/main/noarch	87kB
Summary:				
Install: 1 packages				
Upgrade: 2 packages				
Downgrade: 1 packages				
Total download: 4MB				

[+] 0.0s				
Downloading	<div></div>	0.0 B		0.0s
Extracting	<div></div>	0		0.0s[+]
0.1s				
Downloading (4)	<div></div>	0.0 B	beautifulsoup4	0.0s
Extracting	<div></div>	0		0.0sca-c
ertificates		128.7kB @ 846.6kB/s		0.2s

bs4			10.2kB @ 64.5kB/s	0.2s
openssl			3.9MB @ 23.6MB/s	0.2s
beautifulsoup4			86.6kB @ 481.7kB/s	0.2s
[+] 0.2s				
Downloading			4.1MB	0.1s
Extracting (4)			0 beautifulsoup4	0.0s[+]
0.3s				
Downloading			4.1MB	0.1s
Extracting (4)			0 beautifulsoup4	0.1s[+]
0.4s				
Downloading			4.1MB	0.1s
Extracting (4)			0 beautifulsoup4	0.2s[+]
0.5s				
Downloading			4.1MB	0.1s
Extracting (4)			0 beautifulsoup4	0.3s[+]
0.6s				
Downloading			4.1MB	0.1s
Extracting (4)			0 bs4	0.4s[+]
0.7s				
Downloading			4.1MB	0.1s
Extracting (4)			0 bs4	0.5s[+]
0.8s				
Downloading			4.1MB	0.1s
Extracting (4)			0 bs4	0.6s[+]
0.9s				
Downloading			4.1MB	0.1s
Extracting (4)			0 bs4	0.7s[+]
1.0s				
Downloading			4.1MB	0.1s
Extracting (4)			0 ca-certificates	0.8s[+]
1.1s				
Downloading			4.1MB	0.1s
Extracting (4)			0 ca-certificates	0.9s[+]
1.2s				
Downloading			4.1MB	0.1s
Extracting (4)			0 ca-certificates	1.0s[+]
1.3s				
Downloading			4.1MB	0.1s
Extracting (4)			0 ca-certificates	1.1s[+]
1.4s				
Downloading			4.1MB	0.1s
Extracting (4)			0 openssl	1.2s[+]
1.5s				
Downloading			4.1MB	0.1s
Extracting (4)			0 openssl	1.3s[+]
1.6s				
Downloading			4.1MB	0.1s
Extracting (4)			0 openssl	1.4s[+]
1.7s				
Downloading			4.1MB	0.1s
Extracting (4)			0 openssl	1.5s[+]
1.8s				
Downloading			4.1MB	0.1s
Extracting (4)			0 beautifulsoup4	1.6s[+]
1.9s				
Downloading			4.1MB	0.1s

Activity	Count	Progress Bar	Package Name	Time
Extracting	(4)	<div><div></div><div></div></div>	0 beautifulsoup4	1.7s[+]
Downloading		<div><div></div></div>	4.1MB	0.1s
Extracting	(3)	<div><div></div><div></div></div>	1 beautifulsoup4	1.8s[+]
Downloading		<div><div></div></div>	4.1MB	0.1s
Extracting	(3)	<div><div></div><div></div></div>	1 beautifulsoup4	1.9s[+]
Downloading		<div><div></div></div>	4.1MB	0.1s
Extracting	(1)	<div><div></div><div></div></div>	3 openssl	2.0s[+]
Downloading		<div><div></div></div>	4.1MB	0.1s
Extracting		<div><div></div></div>	4	2.1s

Downloading and Extracting Packages

```
Preparing transaction: done
```

Verifying transaction: done

Executing transaction: done

Collecting nbformat==4.2.0

Downloading nbformat-4.2.0-py2.py3-none-any.whl (153 kB)

153.3/153.3 kB 27.1 MB/s eta 0:00:00

Requirement already satisfied: ipython-genutils in /home/jupyterlab/conda/envs/python/lib/python3.7/site-packages (from nbformat==4.2.0) (0.2.0)

Requirement already satisfied: jsonschema!=2.5.0,>=2.4 in /home/jupyterlab/conda/envs/python/lib/python3.7/site-packages (from nbformat==4.2.0) (4.17.3)

Requirement already satisfied: jupyter-core in /home/jupyterlab/conda/envs/python/lib/python3.7/site-packages (from nbformat==4.2.0) (4.12.0)

Requirement already satisfied: traitlets>=4.1 in /home/jupyterlab/conda/envs/python/lib/python3.7/site-packages (from nbformat==4.2.0) (5.9.0)

Requirement already satisfied: attrs>=17.4.0 in /home/jupyterlab/conda/envs/python/1
ib/python3.7/site-packages (from jsonschema!=2.5.0,>=2.4->nbformat==4.2.0) (23.1.0)

Requirement already satisfied: importlib-metadata in /home/jupyterlab/conda/envs/python/lib/python3.7/site-packages (from jsonschema!=2.5.0,>=2.4->nbformat==4.2.0) (4.1.1.4)

Requirement already satisfied: importlib-resources>=1.4.0 in /home/jupyterlab/conda/envs/python/lib/python3.7/site-packages (from jsonschema!=2.5.0,>=2.4->nbformat==4.2.0) (5.12.0)

Requirement already satisfied: pkgutil-resolve-name>=1.3.10 in /home/jupyterlab/conda/envs/python/lib/python3.7/site-packages (from jsonschema!=2.5.0,>=2.4->nbformat==4.2.0) (1.3.10)

Requirement already satisfied: pyparsing!=0.17.0,!0.17.1,!0.17.2,>=0.14.0 in /home/jupyterlab/conda/envs/python/lib/python3.7/site-packages (from jsonschema!=2.5.0,>=2.4->nbformat==4.2.0) (0.19.3)

```
Requirement already satisfied: typing-extensions in /home/jupyterlab/conda/envs/python/lib/python3.7/site-packages (from jsonschema!=2.5.0,>=2.4->nbformat==4.2.0) (4.5.0)
```

Requirement already satisfied: zipp>=3.1.0 in /home/jupyterlab/conda/envs/python/lib/python3.7/site-packages (from importlib-resources>=1.4.0->jschema!=2.5.0,>=2.4->nbformat==4.2.0) (3.15.0)

```
Installing collected packages: nbformat
```

```
Attempting uninstall: nbformat
```

```
Found existing installation: nbformat 5.8.0
```

```
Uninstalling nbformat-5.8.0:
```

Successfully uninstalled nbformat-5.8.0

```
ERROR: pip's dependency resolver does not currently take into account all the packages that are installed. This behaviour is the source of the following dependency conf
```

licts.

jupyter-server 1.24.0 requires nbformat>=5.2.0, but you have nbformat 4.2.0 which is incompatible.

nbclient 0.7.4 requires nbformat>=5.1, but you have nbformat 4.2.0 which is incompatible.

nbconvert 7.4.0 requires nbformat>=5.1, but you have nbformat 4.2.0 which is incompatible.

Successfully installed nbformat-4.2.0

```
In [6]: import yfinance as yf
import pandas as pd
import requests
from bs4 import BeautifulSoup
import plotly.graph_objects as go
from plotly.subplots import make_subplots
```

In Python, you can ignore warnings using the warnings module. You can use the filterwarnings function to filter or ignore specific warning messages or categories.

```
In [7]: import warnings
# Ignore all warnings
warnings.filterwarnings("ignore", category=FutureWarning)
```

Define Graphing Function

In this section, we define the function `make_graph`. You don't have to know how the function works, you should only care about the inputs. It takes a dataframe with stock data (dataframe must contain Date and Close columns), a dataframe with revenue data (dataframe must contain Date and Revenue columns), and the name of the stock.

```
In [8]: def make_graph(stock_data, revenue_data, stock):
fig = make_subplots(rows=2, cols=1, shared_xaxes=True, subplot_titles=("Histori
stock_data_specific = stock_data[stock_data.Date <= '2021-06-14']
revenue_data_specific = revenue_data[revenue_data.Date <= '2021-04-30']
fig.add_trace(go.Scatter(x=pd.to_datetime(stock_data_specific.Date, infer_datet
fig.add_trace(go.Scatter(x=pd.to_datetime(revenue_data_specific.Date, infer_dat
fig.update_xaxes(title_text="Date", row=1, col=1)
fig.update_xaxes(title_text="Date", row=2, col=1)
fig.update_yaxes(title_text="Price ($US)", row=1, col=1)
fig.update_yaxes(title_text="Revenue ($US Millions)", row=2, col=1)
fig.update_layout(showlegend=False,
height=900,
title=stock,
xaxis_rangeslider_visible=True)
fig.show()
```

Question 1: Use yfinance to Extract Stock Data

Using the `Ticker` function enter the ticker symbol of the stock we want to extract data on to create a ticker object. The stock is Tesla and its ticker symbol is `TSLA`.

```
In [9]: tesla = yf.Ticker('TSLA')
```

Using the ticker object and the function `history` extract stock information and save it in a dataframe named `tesla_data`. Set the `period` parameter to `max` so we get information for the maximum amount of time.

```
In [10]: tesla_data = tesla.history(period="max")
```

Reset the index using the `reset_index(inplace=True)` function on the `tesla_data` DataFrame and display the first five rows of the `tesla_data` dataframe using the `head` function. Take a screenshot of the results and code from the beginning of Question 1 to the results below.

```
In [11]: tesla_data.reset_index(inplace=True)
tesla_data.head()
```

```
Out[11]:
```

	Date	Open	High	Low	Close	Volume	Dividends	Stock Splits
0	2010-06-29	1.266667	1.666667	1.169333	1.592667	281494500	0	0.0
1	2010-06-30	1.719333	2.028000	1.553333	1.588667	257806500	0	0.0
2	2010-07-01	1.666667	1.728000	1.351333	1.464000	123282000	0	0.0
3	2010-07-02	1.533333	1.540000	1.247333	1.280000	77097000	0	0.0
4	2010-07-06	1.333333	1.333333	1.055333	1.074000	103003500	0	0.0

Question 2: Use Webscraping to Extract Tesla Revenue Data

Use the `requests` library to download the webpage <https://cf-courses-data.s3.us.cloud-object-storage.appdomain.cloud/IBMDDeveloperSkillsNetwork-PY0220EN-SkillsNetwork/labs/project/revenue.htm> Save the text of the response as a variable named `html_data`.

```
In [12]: url = " https://cf-courses-data.s3.us.cloud-object-storage.appdomain.cloud/IBMDewel
```



```
html_data = requests.get(url).text  
print(html_data)
```

```

<!DOCTYPE html>
<!--[if lt IE 7]>      <html class="no-js lt-ie9 lt-ie8 lt-ie7"> <![endif]-->
<!--[if IE 7]>         <html class="no-js lt-ie9 lt-ie8"> <![endif]-->
<!--[if IE 8]>         <html class="no-js lt-ie9"> <![endif]-->
<!--[if gt IE 8]><!--> <html class="no-js"> <!--<![endif]-->
  <head>
    <meta charset="utf-8">
    <meta http-equiv="X-UA-Compatible" content="IE=edge,chrome=1">
    <link rel="canonical" href="https://www.macrotrends.net/stocks/chart
s/TSLA/tesla/revenue" />
    <title>Tesla Revenue 2010-2022 | TSLA | MacroTrends</title>
    <meta name="description" content="Tesla annual/quarterly revenue his
tory and growth rate from 2010 to 2022. Revenue can be defined as the amount of mone
y a company receives from its customers in exchange for the sales of goods or servic
es. Revenue is the top line item on an income statement from which all costs and ex
penses are subtracted to arrive at net income.

    <ul style='margin-top:10px;'>
      <li>Tesla revenue for the quarter ending Septe
mber 30, 2022 was <strong>$21.454B</strong>, a <strong>55.95% incr
ease</strong> year-over-year.</li>
      <li>Tesla revenue for the twelve months ending
September 30, 2022 was <strong>$74.863B</strong>, a <strong>59.8%
increase</strong> year-over-year.</li>
      <li>Tesla annual revenue for 2021 was <stro
ng>$53.823B</strong>, a <strong>70.67% increase</strong> from 2
020.</li>
      <li>Tesla annual revenue for 2020 was <stro
ng>$31.536B</strong>, a <strong>28.31% increase</strong> from 2
019.</li>
      <li>Tesla annual revenue for 2019 was <stro
ng>$24.578B</strong>, a <strong>14.52% increase</strong> from 2
018.</li>
    </ul>" />
    <meta name="robots" content="" />

    <link rel="shortcut icon" href="/assets/images/icons/FAVICON/macro-t
rends_favicon.ico" type="image/x-icon">

    <meta name="msvalidate.01" content="1228954C688F5907894001CD8E5E624
B" />
    <meta name="google-site-verification" content="6MnD_3iDtAP1ZyoGK1YMy
VIVck4r5Ws80I9xD3ue4_A" />

    <!-- Load in Roboto Font -->
    <link rel='stylesheet' href='https://fonts.googleapis.com/css?family
=Roboto:400,600,700'>

    <!-- Bootstrap -->
    <link rel="stylesheet" href="//maxcdn.bootstrapcdn.com/bootstrap/3.
3.7/css/bootstrap.min.css"> <!--for Bootstrap CDN version-->
    <link rel="stylesheet" href="//maxcdn.bootstrapcdn.com/bootstrap/3.
3.7/css/bootstrap-theme.min.css">

    <!-- Font Awesome -->
    <link rel="stylesheet" href="//stackpath.bootstrapcdn.com/font-aweso

```

```

me/4.7.0/css/font-awesome.min.css"> <!--for Font Awesome CDN version-->

    <!-- JQuery, Bootstrap and Menu Javascript -->
    <script src="//code.jquery.com/jquery-1.12.4.min.js" integrity="sha2
56-ZosEbRLbNqzLpnKIkEdrPv7lOy9C27hHQ+Xp8a4MxAQ=" crossorigin="anonymous"></script>
    <script src="//maxcdn.bootstrapcdn.com/bootstrap/3.3.7/js/bootstrap.
min.js"></script>

    <!-- Modernizr for cross-browser support -->
    <script type="text/javascript" src="/assets/javascript/modernizr-2.
6.2-respond-1.1.0.min.js"></script>

    <!-- Latest compiled and minified CSS -->
    <link rel="stylesheet" href="//www.fuelcdn.com/fuelux/3.13.0/css/fue
lux.min.css">

    <!-- Latest compiled and minified JavaScript -->
    <script src="//www.fuelcdn.com/fuelux/3.13.0/js/fuelux.min.js"></scr
ipt>

    <!-- Twitter Card data -->
    <meta name="twitter:card" content="summary_large_image">
    <meta name="twitter:site" content="@tmacro trends">
    <meta name="twitter:title" content="Tesla Revenue 2010-2022 | TSL
A">
    <meta name="twitter:description" content="Tesla annual/quarterly r
evenue history and growth rate from 2010 to 2022. Revenue can be defined as the amou
nt of money a company receives from its customers in exchange for the sales of goods
or services. Revenue is the top line item on an income statement from which all cos
ts and expenses are subtracted to arrive at net income.

        <ul style='margin-top:10px;'>
            <li>Tesla revenue for the quarter ending September 3
0, 2022 was <strong>$21.454B</strong>, a <strong>55.95% increase</strong> year-over-
year.</li>
            <li>Tesla revenue for the twelve months ending Septe
mber 30, 2022 was <strong>$74.863B</strong>, a <strong>59.8% increase</strong> year-
over-year.</li>
            <li>Tesla annual revenue for 2021 was <strong>$53.82
3B</strong>, a <strong>70.67% increase</strong> from 2020.</li>
            <li>Tesla annual revenue for 2020 was <strong>$31.53
6B</strong>, a <strong>28.31% increase</strong> from 2019.</li>
            <li>Tesla annual revenue for 2019 was <strong>$24.57
8B</strong>, a <strong>14.52% increase</strong> from 2018.</li>
        </ul>">

    <!-- Open Graph data -->
    <meta property="og:url" content="https://www.macro trends.net/stock
s/charts/TSLA/tesla/revenue" />
    <meta property="og:title" content="Tesla Revenue 2010-2022 | TSLA"
/>
    <meta property="og:description" content="Tesla annual/quarterly re
venue history and growth rate from 2010 to 2022. Revenue can be defined as the amoun
t of money a company receives from its customers in exchange for the sales of goods
or services. Revenue is the top line item on an income statement from which all cos

```

ts and expenses are subtracted to arrive at net income.

```

        <ul style='margin-top:10px;'>
            <li>Tesla revenue for the quarter ending September 3
0, 2022 was <strong>$21.454B</strong>, a <strong>55.95% increase</strong> year-over-
year.</li>
            <li>Tesla revenue for the twelve months ending Septe
mber 30, 2022 was <strong>$74.863B</strong>, a <strong>59.8% increase</strong> year-
over-year.</li>
            <li>Tesla annual revenue for 2021 was <strong>$53.82
3B</strong>, a <strong>70.67% increase</strong> from 2020.</li>
            <li>Tesla annual revenue for 2020 was <strong>$31.53
6B</strong>, a <strong>28.31% increase</strong> from 2019.</li>
            <li>Tesla annual revenue for 2019 was <strong>$24.57
8B</strong>, a <strong>14.52% increase</strong> from 2018.</li>
        </ul>" />

```

```

        <!-- JQXGRID STYLES AND JAVASCRIPT -->
        <link rel="stylesheet" href="/assets/php/jqfiles/jqwidgets/styles/jq
x.base.css" type="text/css" />
        <link rel="stylesheet" href="/assets/php/jqfiles/jqwidgets/styles/jq
x.bootstrap.css" type="text/css" />

```

```

        <!-- LOAD THESE SCRIPTS EARLY SO THE TICKER INPUT FIELD IS STYLED IN
STANTLY -->
        <script type="text/javascript" src="/assets/php/jqfiles/jqwidgets/jq
xcore.js"></script>
        <script type="text/javascript" src="/assets/php/jqfiles/jqwidgets/jq
xdata.js"></script>
        <script type="text/javascript" src="/assets/php/jqfiles/jqwidgets/jq
xinput.js"></script>

```

```

        <!-- Styling for search box -->
        <link rel="stylesheet" type="text/css" href="/assets/php/jquery-type
ahead/jquery.typeahead_pages.css">

```

```

        <!-- Search box javascript -->
        <script src="/assets/php/jquery-typeahead/jquery.typeahead.min.js">
</script>

```

```

        <link href="//cdnjs.cloudflare.com/ajax/libs/select2/4.0.3/css/selec
t2.min.css" rel="stylesheet" />
        <script src="//cdnjs.cloudflare.com/ajax/libs/select2/4.0.3/js/selec
t2.min.js"></script>

```

```

        <!-- ToolTips -->
        <script src="/assets/php/tipped-4.6.1/js/tipped/tipped.js"></script>
        <link rel="stylesheet" href="/assets/php/tipped-4.6.1/css/tipped/tip
ped.css">

```

```

        <!-- START IC AD INSERT -->

```

```

        <script>InvestingChannelQueue = window.InvestingChannelQueue || [];</script>

```

```

<script async src="https://u5.investingchannel.com/static/uat.js"></script>

<script type="text/javascript">

    //Push Run command with the API-Key, so that UAT will start processing publi
shers request.
    InvestingChannelQueue.push(function() {
        ic_page = InvestingChannel.UAT.Run("df17ac1e-cc7f-11e8-82a5-0abbb61c4a6
a");
    });

    var tickerValue = 'TSLA';
var oopDivTag;
    var subLeaderboardTag;
    var rightSidebarTag1;
    var rightSidebarTag2;
    var searchButtonTag;
    var partner_center_tag;
    var videoTag;
    var ic_3x7_1;
    //var IC_D_300x250_BCC;
    //var IC_D_3x7_BCC;

    //To define new tags/out of page tags.
    InvestingChannelQueue.push(function() {

        ic_page.setKval({'t': tickerValue});

        //videoTag = ic_page.defineNativeTag("Macrotrends/fundamentalanalysi
s","3x6, 728x90, Fluid","IC_D_3x6",35);

        oopDivTag = ic_page.defineOutOfPageTag("Macrotrends/fundamentalanalysi
s","oopDivTag_1");
        oopDivTag.setKval({"adslot":"IC_OOP_1"});

        LeaderboardTag = ic_page.defineTag("Macrotrends/fundamentala
nalysis","970x250,728x90,970x90,fluid", "IC_D_970x250_1");
        LeaderboardTag.setKval({"adslot":"IC_D_970x250_1"});

        subLeaderboardTag = ic_page.defineTag("Macrotrends/fundament
alanalysis","728x90","ic_728x90_1");
        subLeaderboardTag.setKval({"adslot":"IC_728x90_1"});

        rightSidebarTag1 = ic_page.defineTag("Macrotrends/fundamenta
lanalysis","300x250,Fluid","ic_300x250_1");
        rightSidebarTag1.setKval({"adslot":"IC_300x250_1"});

        rightSidebarTag2 = ic_page.defineTag("Macrotrends/fundamenta
lanalysis","300x600,300x250,160x600,300x1050,Fluid","ic_300x600_1");
        rightSidebarTag2.setKval({"adslot":"IC_300x600_1"});
    });

```

```

        searchButtonTag = ic_page.defineTag("Macro trends/fundamental
analysis", "88x31", "ic_88x31_1");
        searchButtonTag.setKval({"pc": "pc", "adslot": "IC_88x31"});

        partner_center_tag = ic_page.defineTag("macro trends/fundamen
tal analysis", "728x214, 728x90", "IC_728x214_1");
        partner_center_tag.setKval({"pc": "pc", "adslot": "d_728x90_
2"});

        ic_3x7_1 = ic_page.defineNativeTag("macro trends/fundamental a
nalysis", "3x7, 728x90, Fluid", "IC_3x7_1", 35);

        //IC_D_300x250_BCC = ic_page.defineTag(adCategory, "300x250, F
luid", "IC_D_300x250_BCC");
        //IC_D_300x250_BCC.setKval({"adslot": "IC_D_300x250_BCC"});

        //IC_D_3x7_BCC = ic_page.defineTag(adCategory, "3x7, Flui
d", "IC_D_3x7_BCC");
        //IC_D_3x7_BCC.setKval({"adslot": "IC_D_3x7_BCC"});

    });

    //To render tags.
    InvestingChannelQueue.push(function() {
        ic_page.renderTags();
    });

</script>

<!-- END IC AD INSERT -->

<!-- Global site tag (gtag.js) - Google Analytics -->
<script async src="https://www.googletagmanager.com/gtag/js?id=UA-62
099500-1"></script>
<script>
    window.dataLayer = window.dataLayer || [];
    function gtag(){dataLayer.push(arguments);}
    gtag('js', new Date());

    gtag('config', 'UA-62099500-1');
</script>

<!-- Google tag (gtag.js) -->
<script async src="https://www.googletagmanager.com/gtag/js?id=G-3KL
0LYERBH"></script>
<script>
    window.dataLayer = window.dataLayer || [];
    function gtag(){dataLayer.push(arguments);}
    gtag('js', new Date());

    gtag('config', 'G-3KL0LYERBH');
</script>

```

```

<!--<script>
    (function(i,s,o,g,r,a,m){i['GoogleAnalyticsObject']=r;i[r]=i
[r]||function(){
    (i[r].q=i[r].q||[]).push(arguments)},i[r].l=1*new Date();a=
s.createElement(o),
m=s.getElementsByTagName(o)[0];a.async=1;a.src=g;m.parentNod
e.insertBefore(a,m)
})(window,document,'script','//www.google-analytics.com/anal
ytics.js','ga');

    ga('create', 'UA-62099500-1', 'auto');
    ga('send', 'pageview');

    //Send one event to GA at 30 seconds to control bounce rate
    setTimeout("ga('send','event','Engaged User','30 Second Enga
gement')",30000);

    //This code sends events to ga every 30 seconds when the window is
in focus

    var count = 0;
    var myInterval;

    // Active
    window.addEventListener('load', startTimer);
    window.addEventListener('focus', startTimer);

    // Inactive
    window.addEventListener('blur', stopTimer);

    function timerHandler() {
        count++;

        if(count % 60 == 0 && count <= 1800) {

            var interval = (count/60);
            interval = interval.toFixed(0);

            var action = interval + " Minute Engagemen
t";

            ga('send','event','Engaged User',action);

        }

    }

    // Start timer
    function startTimer() {
        myInterval = window.setInterval(timerHandler, 1000);
    }

```

```

        // Stop timer
        function stopTimer() {
            window.clearInterval(myInterval);
        }

    </script>-->

<style>

#style-1::-webkit-scrollbar-track
{
    -webkit-box-shadow: inset 0 0 6px rgba(0,0,0,0.3);
    border-radius: 3px;
    background-color: #F5F5F5;
}

#style-1::-webkit-scrollbar
{
    width: 18px;
    background-color: #F5F5F5;
}

#style-1::-webkit-scrollbar-thumb
{
    border-radius: 3px;
    -webkit-box-shadow: inset 0 0 6px rgba(0,0,0,.3);
    background-color: #5B9BD5;
}

html {
    width:100%;
    position: relative;
    min-height: 100%;
}

body {

    width:100%;

    /* Margin bottom by footer height */
    margin-bottom: 80px;
    color: #444;
    background-color:#fff;
    font-family: 'Roboto', sans-serif;
    font-size:14px;
}

.header_content_container {

    min-width: 1280px;

```



```
        padding: 0px;
    }

    .main_content_container {

        min-width: 1280px;
        max-width: 1280px;
        padding: 0px 30px 100px 30px;

    }

    .sub_main_content_container {

    }


#main_content {

    padding:0px 20px 0px 0px;
    width:826px;
    float:left;

}

#right_sidebar {

    width: 300px;
    float:left;
    height:3200px;

}

#sticky_ad_left {

    position: -webkit-sticky;
    position: sticky;
    top: 30px;

}

#sticky_ad_right {

    position: -webkit-sticky;
    position: sticky;
    top: 30px;

}
```

```
.footer {
  position: absolute;
  bottom: 0;
  width: 100%;
  /* Set the fixed height of the footer here */
  height: 100px;
  margin-top: 10px;
  padding: 30px 20px 20px 20px;
  color:#fff !important;
  background-color:#444;
  text-align: center;
  font-size:16px;
}

.footer a {
  color:#fff !important;
}

.ticker_search_box {

  background-color:#F5F5F5;
  border: 1px solid #E0E0E0;
  border-bottom:none;
  padding:10px 30px 10px 10px;
  margin:0px 0px 0px 0px;
  text-align:center;
}

.related_tickers {

  width:100%;
  background-color:#F5F5F5;
  border: 1px solid #E0E0E0;
  border-top: 0px;
  padding:3px 30px 3px 10px;
  margin:0px 0px 0px 0px;
  text-align:center;
}

.statement_type_select {

  width:100%;
  height:28px;
}

.frequency_select {

  width:100%;
  height:28px;
  font-weight:600;
}
```

```
.select2 {  
  
    text-align:left;  
    font-weight:600;  
  
}  
  
#jqxInput {  
  
    width:100%;  
    height:28px;  
  
}  
  
.header__parent_container {  
  
    width:100%;  
    height:50px;  
    padding:15px 0px 10px -20px;  
    margin:0px 0px 0px 0px;  
    background-color:#444;  
  
}  
  
.header_container {  
  
    width:100%;  
    height:50px;  
    padding:15px 0px 10px -20px;  
    margin:0px 0px 0px 0px;  
    background-color:#444;  
  
}  
  
.header_logo {  
  
    padding-top:10px;  
    margin-left:50px;  
  
}  
  
.menu_parent_container {  
  
    width:100%;  
    height:34px;  
    font-size:16px;  
    padding:15px 0px 10px -20px;  
    margin:0px 0px 0px 0px;  
    background-color:#0089de;  
  
}  
  
.menu_container {
```

```
        width:1280px;
        height:34px;
        font-size:16px;
        padding:11px 0px 0px -20px;
        margin: 0 auto;
        background-color:#0089de;
        z-index:1000;
    }

    .menu_item {

        height:34px;
        float:left;
        font-size:14px;
        font-weight:bold;
        color:#fff;
        text-align:center;
        padding:7px 16px 0px 16px;

    }

    .menu_item:hover
    {
        background-color:#32a0e4;
        cursor: pointer;
    }

    .menu_item a
    {
        color:#fff;
        cursor: pointer;
    }

    .menu_item a:hover
    {
        text-decoration:none;
        cursor: pointer;
    }

    .leaderboard_ad {

        margin-top:20px;
        margin-bottom:20px;
        text-align:center;
        min-height:100px;

    }

    #filter_result_count {

        width:100%;
        text-align:center;
        font-size:24px;
        font-weight:bold;
        padding:10px 15px;
        background-color:#efefef;
```

```
        border: 1px solid #dfdfdf;
        margin:20px;
    }

    select {
        color: #444;
        background-color: #FFF;
        border: 1px solid #AAA;
        border-radius: 4px;
        box-sizing: border-box;
        cursor: pointer;
        display: block;
        height:40px;
        line-height: 40px;
    }

    .historical_data_table {
        table-layout: fixed;
        margin:20px;
    }

    .historical_data_table tbody tr td {

        padding:6px;
        vertical-align: middle !important;
    }

    .descriptors {

        text-align:center;
        font-size:14px;
        padding:15px;
    }

    .td_metric_name {

        width:110px;
        padding-top:17px;
    }

    .metric_link {

        font-size:14px;
        font-weight:bold;
    }

    .help_icon {

        width:15px;
```

```
        height:18px;
        padding-bottom:3px;
    }

    .td_min_value {

        width:75px;
        text-align:center;
        font-size:13px;

    }

    .td_max_value {

        width:75px;
        text-align:center;
        font-size:13px;

    }

    #myCombobox .form-control {

        background-color: #99d5ff;

    }

    .dropdown-toggle {

        height:24px;
        padding-top:0px;
        padding-left:7px;
        width:24px;

    }

    .dropdown-menu-right {

        min-width:75px;
        font-size:13px;

    }

    .form-control {

        font-size:12px;
        padding:5px 10px;
        height:24px;

    }

    #myPills1 {

        margin:0px 15px 10px 0px;
```

```
}

#jqxgrid {

    border-radius:0px;

}

.jqx-widget-header {

    font-family: 'Roboto', sans-serif;
    font-size:13px;

}

.jqx-item {

    font-family: 'Roboto', sans-serif;
    font-size: 13px;

}

.jqx-widget-content {

    border-color: #E0E0E0;

}

#jqxgrid .jqx-grid-cell {

    border-color: #E0E0E0;

}

#jqxgrid .jqx-grid-cell-pinned {

    border-color: #E0E0E0;
    background-color: #F5F5F5;

}

#jqxgrid .jqx-grid-column-header {

    border-color: #E0E0E0;
    background-color: #F5F5F5;

}

.clear_zero {

    height:0px;

}
```

```
/* Styles for Popup Charts */

.tpd-size-large {

    margin:0px;
    padding: 0px;
}

.popup_window_wrapper {

    margin:15px;

}

.popup_stock_name {

    font-size:16px;
    font-weight:bold;
    margin:5px;

}

.popup_stock_attributes {

    font-size:13px;
    font-weight:bold;
    margin:5px;

}

.popup_stock_description {

    font-size:12px;
    margin:5px;

}

.jqx-input {

    font-size:14px;

}

.jqx-menu-item {

    font-size:14px;

}

.jqx-input {

    padding:5px 10px;

}
```



```
.nav-tabs {
  border: 1px solid #E0E0E0;
  background-color:#F5F5F5;
  padding: 3px 5px 0px 5px;
  margin: 0px 0px 10px 0px;
}

.nav-tabs>li>a {
  font-size:13px;
  padding:7px 11px;
  font-weight:600;
  margin-right: 0px;
  line-height: 1.42857143;
  border: 0px;
  border-radius: 0px 0px 0 0;
  background-color:#F5F5F5;
}

.nav-tabs>li>a .active {
  margin-right: 0px;
  line-height: 1.42857143;
  border: 1px solid #E0E0E0;
  border-radius: 0px 0px 0 0;
  background-color:#F5F5F5;
}

.nav-tabs>li>a:hover {
  background-color: #F5F5F5;
  text-decoration: underline;
}

.donate_buttons {

  margin-left:20px;

}

.modal-body {

  margin:10px 40px 20px 40px;
  text-align:left;
  font-size:18px;
}

.modal-body li {

  margin-top:20px;
  font-size:14px;
}

}
```

```

.modal_title {

    text-align:center;
    margin-bottom:30px;

}

.modal-body th{

    margin-left:10px;
    font-size:14px;
}

.modal-body td {

    color: #337ab7;
    margin-left:10px;
    font-size:14px;
}

.modal_button {

    margin-top:50px;
    text-align:center;
    font-size:16px;

}

</style>

</head>
    <body class="fuelux">
        <!--[if lt IE 7]>
            <p class="browsehappy">You are using an <strong>outdated</strong> browse
r. Please <a href="https://browsehappy.com/">upgrade your browser</a> to improve you
r experience.</p>
            <![endif]-->

        <div class="header_content_container container-fluid">

            <div class="header_parent_container">

                <div class="header_container">

                    <div class="header_logo col-xs-2">
                        <a class="logo" href="https://www.macrotrends.net" title="MacroTrend
s Home Page"></a>
                    </div>

                    <div class="col-xs-1 pull-right" style="padding-top:8px; margin-right:10p
x; margin-left:0px; padding-left:0px;">

```

```

        <div id="ic_88x31_1">

        </div>

    </div>

    <div class="col-xs-5 pull-right" style="padding-top:8px;">
<form>
    <div class="typeahead__container">
        <div class="typeahead__field">

            <span class="typeahead__query">
                <input class="js-typeahead"
                    name="q"
                    type="search"
                    placeholder="Search over 200,000 chart
s..."
                    autofocus
                    autocomplete="off">
            </span>
            <span class="typeahead__button">
                <button type="submit">
                    <span class="typeahead__search-icon"></span>
                </button>
            </span>

        </div>
    </div>
</form>

    </div>

    </div>

</div>

<div class="menu_parent_container">

<div class="menu_container">

    <a href="/stocks/stock-screener"><div class="menu_item">Stock Screener</div>
</a>
    <a href="/stocks/research"><div class="menu_item">Stock Research</div></a>
    <a href="/charts/stock-indexes"><div class="menu_item">Market Indexes</div>
</a>
    <a href="/charts/precious-metals"><div class="menu_item">Precious Metals</di
v></a>
    <a href="/charts/energy"><div class="menu_item">Energy</div></a>
    <a href="/charts/commodities"><div class="menu_item">Commodities</div></a>
    <a href="/charts/exchange-rates"><div class="menu_item">Exchange Rates</div>
</a>

```

```

        <a href="/charts/interest-rates"><div class="menu_item">Interest Rates</div>
    </a>
    <a href="/charts/economy"><div class="menu_item">Economy</div></a>
    <a href="/countries/topic-overview"><div class="menu_item">Global Metrics</d
iv></a>

</div>

</div>

</div>

<div id="main_content_container" class="main_content_container container-fluid">

    <div id="ic_leaderboard" class="adx_top_ad col-xs-12" style="margin: 20px 20
px 30px 20px; min-height:265px; text-align:center;">

        <div id="IC_D_970x250_1"></div>

        <!--Smartad # 4058: Macrotrends - 970x250 Image - Placement 2-->
        <!--<iframe id="dianomi_leaderboard" WIDTH="970" HEIGHT="250" SCROLL
ING="NO" src="//www.dianomi.com/smartads.epl?id=4058" style="height: 250px; border:
none; overflow: hidden;"></iframe>-->

    </div>

    <div style="margin:20px 20px 20px 5px;">

        <h2 style="margin-left:0px; font-weight:600; color:#
444;">Tesla Revenue 2010-2022 | TSLA</h2>

    </div>

    <div class="sub_main_content_container">

        <div id="main_content">

            <div class="navigation_tabs" style="margin-bottom:20px;">

                <ul class="nav nav-tabs" id="myTabs" style="font-size:15px;">

                    <li><a href="https://www.macrotrends.net/stocks/char
ts/TSLA/tesla/stock-price-history">Prices</a></li>

```

```
<li><a href="https://www.macrotrends.net/stocks/charts/TSLA/tesla/financial-statements">Financials</a></li>
```

```
<li class="active"><a href="https://www.macrotrends.net/stocks/charts/TSLA/tesla/revenue">Revenue & Profit</a></li>
```

```
<li><a href="https://www.macrotrends.net/stocks/charts/TSLA/tesla/total-assets">Assets & Liabilities</a></li>
```

```
<li><a href="https://www.macrotrends.net/stocks/charts/TSLA/tesla/profit-margins">Margins</a></li>
```

```
<li><a href="https://www.macrotrends.net/stocks/charts/TSLA/tesla/pe-ratio">Price Ratios</a></li>
```

```
<li><a href="https://www.macrotrends.net/stocks/charts/TSLA/tesla/current-ratio">Other Ratios</a></li>
```

```
<li><a href="https://www.macrotrends.net/stocks/charts/TSLA/tesla/dividend-yield-history">Other Metrics</a></li>
```

```
</ul>
```

```
<ul class="nav nav-tabs" id="myTabs" style="font-size:15px;">
```

```
<li class="active"><a href="https://www.macrotrends.net/stocks/charts/TSLA/tesla/revenue">Revenue</a></li>
```

```
<li><a href="https://www.macrotrends.net/stocks/charts/TSLA/tesla/gross-profit">Gross Profit</a></li>
```

```
<li><a href="https://www.macrotrends.net/stocks/charts/TSLA/tesla/operating-income">Operating Income</a></li>
```

```
<li><a href="https://www.macrotrends.net/stocks/charts/TSLA/tesla/ebitda">EBITDA</a></li>
```

```
<li><a href="https://www.macrotrends.net/stocks/charts/TSLA/tesla/net-income">Net Income</a></li>
```

```
<li><a href="https://www.macrotrends.net/stocks/charts/TSLA/tesla/eps-earnings-per-share-diluted">EPS</a></li>
```

```
<li><a href="https://www.macrotrends.net/stocks/charts/TSLA/tesla/shares-outstanding">Shares Outstanding</a></li>
```

```
</ul>
```

```
</div>
```

```
<div style="background-color:#fff; margin: 0px 0px 20px 0px;
padding:20px 30px; border:1px solid #dfdfdf;">
```

```
<span style="color:#444; line-height: 1.8;">Tesla an
nual/quarterly revenue history and growth rate from 2010 to 2022. Revenue can be def
ined as the amount of money a company receives from its customers in exchange for th
e sales of goods or services. Revenue is the top line item on an income statement f
rom which all costs and expenses are subtracted to arrive at net income.
```

```
<ul style='margin-top:10px;'>
<li>Tesla revenue for the quarter ending September 3
0, 2022 was <strong>$21.454B</strong>, a <strong>55.95% increase</strong> year-over-
year.</li>
<li>Tesla revenue for the twelve months ending Septe
mber 30, 2022 was <strong>$74.863B</strong>, a <strong>59.8% increase</strong> year-
over-year.</li>
<li>Tesla annual revenue for 2021 was <strong>$53.82
3B</strong>, a <strong>70.67% increase</strong> from 2020.</li>
<li>Tesla annual revenue for 2020 was <strong>$31.53
6B</strong>, a <strong>28.31% increase</strong> from 2019.</li>
<li>Tesla annual revenue for 2019 was <strong>$24.57
8B</strong>, a <strong>14.52% increase</strong> from 2018.</li>
</ul></span>
```

```
</div>
```

```
<div style="background-color:#fff; margin: 30px 0px 30px 0p
x; text-align:center; min-height:90px;">
```

```
<div id="ic_728x90_1" style="margin:10px 20px;">
```

```
</div>
```

```
</div>
```

```
<div class="ticker_search_box" style="text-align:center;">
```

```
<div style="width:400px; margin-left:20px; border-bottom:none;">
```

```

<script type="text/javascript">
    $(document).ready(function () {

        var url = "https://www.macrotrends.net/assets/php/ticker_search_list.php";

        // prepare the data
        var source =
        {
            datatype: "json",
            datafields: [
                { name: 'n' },
                { name: 's' }
            ],
            url: url
        };
        var dataAdapter = new $.jqx.dataAdapter(source);
        // Create a jqxInput
        $("#jqxInput").jqxInput({ source: dataAdapter, minLength: 1, placeholder: "Search for ticker or company name...", items: 20, searchMode: 'containsignorecase', displayMember: "n", valueMember: "s", width: '100%', height: 22, theme: 'bootstrap' });
        $("#jqxInput").on('select', function (event) {
            if (event.args) {
                var item = event.args.item;

                //Have to split the ticker and slug
                back out since jqxinput only seems to allow one data value
                var itemArray = item.value.split
                ("\\/");

                var ticker = itemArray[0];
                var slug = itemArray[1];

                if (item) {

                    window.location = "https://www.macrotrends.net/stocks/charts/" + ticker + "/" + slug + "/revenue";

                }
            }
        });
    });
</script>
<input id="jqxInput" autocomplete="off"/>

</div>

<div style="width:280px; margin-top: -32px; margin-left:80px; border-bottom:none; float:right;">

<button id="compareStocks" style="margin-right:15px;" class="chart_buttons btn btn-success btn-sm"><span class="glyphicon glyphicon-stats"></span>&nbsp;&nbsp;&nbsp;<strong>Compare TSLA With Other Stocks</strong></button>&nbsp;&nbsp;&nbsp;

</div>

```



```

    </div>

    <div style="height:690px; background-color:#fff; border:1px solid #d
fdfdf;">

    <iframe id="chart_iframe" title="Interactive chart: Tesla Revenue 2010-2022 | TSLA"
valign="middle" margin="0px" width="800" height="680" marginheight=0 marginwidth=0 f
rameborder=0 vspace=0 hspace=0 scrolling=NO src="https://www.macrotrends.net/asset
s/php/fundamental_iframe.php?t=TSLA&type=revenue&statement=income-statement&freq=Q">
</iframe>

    </div>

    <div id="ic_video_ad" style="height:317px; margin:30px;">

        <div id="IC_D_3x6"></div>

    </div>

    <div style="background-color:#fff; margin: 30px 0px; paddin
g:10px 30px; border:1px solid #dfdfff;">

        <iframe id="dianomi_below_chart" valign="middle" width="10
0%" height="300" marginheight=0 marginwidth=0 frameborder=0 vspace=0 hspace=0 scroll
ing=NO src="//www.dianomi.com/smartads.epl?id=4057"></iframe>

        <!--<div id="IC_D_3x7_BCC"></div>-->

    </div>

    <div id="style-1" style="background-color:#fff; height:510p
x; overflow:auto; margin: 30px 0px 30px 0px; padding:0px 30px 20px 0px; border:1px s
olid #dfdfff;">

        <div class="col-xs-6">

            <table class="historical_data_table table">
            <thead>
            <tr>
                <th colspan=2 style="text-align:center">Tesl
a Annual Revenue<br /><span style="font-size:14px;">(Millions of US $)</span></th>
            </tr>
            </thead>

```

```
<tbody>

<tr>
    <td style="text-align:center">2021</td>

    <td style="text-align:center">$53,823</td>
</tr>

<tr>
    <td style="text-align:center">2020</td>

    <td style="text-align:center">$31,536</td>
</tr>

<tr>
    <td style="text-align:center">2019</td>

    <td style="text-align:center">$24,578</td>
</tr>

<tr>
    <td style="text-align:center">2018</td>

    <td style="text-align:center">$21,461</td>
</tr>

<tr>
    <td style="text-align:center">2017</td>
```

\$11,759	
	2016
\$7,000	
	2015
\$4,046	
	2014
\$3,198	
	2013
\$2,013	

```
<td style="text-align:center">2012</td>

<td
style="text-align:center">$413</td>

</tr>

<tr>
<td style="text-align:center">2011</td>

<td
style="text-align:center">$204</td>

</tr>

<tr>
<td style="text-align:center">2010</td>

<td
style="text-align:center">$117</td>

</tr>

<tr>
<td style="text-align:center">2009</td>

<td
style="text-align:center">$112</td>

</tr>

</tbody>
</table>
</div>
<div class="col-xs-6">

<table class="historical_data_table table">
<thead>
```

```

        <tr>
            <th colspan=2 style="text-align:center">Tesla Quarterly Revenue<br /><span style="font-size:14px;">(Millions of US $)</span></th>
        </tr>
    </thead>
    <tbody>

        <tr>
            <td style="text-align:center">2022-09-30</td>

            <td style="text-align:center">$21,454</td>

        </tr>

        <tr>
            <td style="text-align:center">2022-06-30</td>

            <td style="text-align:center">$16,934</td>

        </tr>

        <tr>
            <td style="text-align:center">2022-03-31</td>

            <td style="text-align:center">$18,756</td>

        </tr>
    </tbody>
</table>

```

<tr>	<td style="text-align:center">2021-12-31</td>
>	
	<td style="text-align:center">\$17,71
9</td>	
	</tr>
<tr>	<td style="text-align:center">2021-09-30</td>
>	
	<td style="text-align:center">\$13,75
7</td>	
	</tr>
<tr>	<td style="text-align:center">2021-06-30</td>
>	
	<td style="text-align:center">\$11,95
8</td>	
	</tr>
<tr>	<td style="text-align:center">2021-03-31</td>
>	

9</td>	<td style="text-align:center">\$10,38
	</tr>
>	<tr> <td style="text-align:center">2020-12-31</td>
4</td>	<td style="text-align:center">\$10,74
	</tr>
>	<tr> <td style="text-align:center">2020-09-30</td>
</td>	<td style="text-align:center">\$8,771
	</tr>
>	<tr> <td style="text-align:center">2020-06-30</td>
</td>	<td style="text-align:center">\$6,036
	</tr>

```
<tr>
  <td style="text-align:center">2020-03-31</td>

  <td style="text-align:center">$5,985

</td>

</tr>

<tr>
  <td style="text-align:center">2019-12-31</td>

  <td style="text-align:center">$7,384

</td>

</tr>

<tr>
  <td style="text-align:center">2019-09-30</td>

  <td style="text-align:center">$6,303

</td>

</tr>

<tr>
  <td style="text-align:center">2019-06-30</td>
>
```


	<td style="text-align:center">\$6,350
</td>	
	</tr>
<tr>	
>	<td style="text-align:center">2019-03-31</td
</td>	<td style="text-align:center">\$4,541
	</tr>
<tr>	
>	<td style="text-align:center">2018-12-31</td
</td>	<td style="text-align:center">\$7,226
	</tr>
<tr>	
>	<td style="text-align:center">2018-09-30</td
</td>	<td style="text-align:center">\$6,824
	</tr>

```
<tr>
  <td style="text-align:center">2018-06-30</td
>

  <td style="text-align:center">$4,002
</td>

</tr>

<tr>
  <td style="text-align:center">2018-03-31</td
>

  <td style="text-align:center">$3,409
</td>

</tr>

<tr>
  <td style="text-align:center">2017-12-31</td
>

  <td style="text-align:center">$3,288
</td>

</tr>

<tr>
  <td style="text-align:center">2017-09-30</td
>
```

```
</td>                <td style="text-align:center">$2,985

</tr>

<tr>
    <td style="text-align:center">2017-06-30</td>
    <td style="text-align:center">$2,790
</td>

</tr>

<tr>
    <td style="text-align:center">2017-03-31</td>
    <td style="text-align:center">$2,696
</td>

</tr>

<tr>
    <td style="text-align:center">2016-12-31</td>
    <td style="text-align:center">$2,285
</td>

</tr>
```

```
<tr>
  <td style="text-align:center">2016-09-30</td
>

  <td style="text-align:center">$2,298
</td>

</tr>

<tr>
  <td style="text-align:center">2016-06-30</td
>

  <td style="text-align:center">$1,270
</td>

</tr>

<tr>
  <td style="text-align:center">2016-03-31</td
>

  <td style="text-align:center">$1,147
</td>

</tr>

<tr>
  <td style="text-align:center">2015-12-31</td
>
```

```
<td style="text-align:center">$1,214
</td>

</tr>

<tr>
<td style="text-align:center">2015-09-30</td
>

<td style="text-align:center">$937</
td>

</tr>

<tr>
<td style="text-align:center">2015-06-30</td
>

<td style="text-align:center">$955</
td>

</tr>

<tr>
<td style="text-align:center">2015-03-31</td
>

<td style="text-align:center">$940</
td>

</tr>
```

```
<tr>
  <td style="text-align:center">2014-12-31</td
>

  <td style="text-align:center">$957</
td>

  </tr>

<tr>
  <td style="text-align:center">2014-09-30</td
>

  <td style="text-align:center">$852</
td>

  </tr>

<tr>
  <td style="text-align:center">2014-06-30</td
>

  <td style="text-align:center">$769</
td>

  </tr>

<tr>
  <td style="text-align:center">2014-03-31</td
>
```

```
td>                <td style="text-align:center">$621</td>

                </tr>

        <tr>
        <td style="text-align:center">2013-12-31</td>

        >

                <td style="text-align:center">$615</td>

        </tr>

        <tr>
        <td style="text-align:center">2013-09-30</td>

        >

                <td style="text-align:center">$431</td>

        </tr>

        <tr>
        <td style="text-align:center">2013-06-30</td>

        >

                <td style="text-align:center">$405</td>

        </tr>
```

```
<tr>
  <td style="text-align:center">2013-03-31</td
>

  <td style="text-align:center">$562</
td>

  </tr>

<tr>
  <td style="text-align:center">2012-12-31</td
>

  <td style="text-align:center">$306</
td>

  </tr>

<tr>
  <td style="text-align:center">2012-09-30</td
>

  <td style="text-align:center">$50</t
d>

  </tr>

<tr>
  <td style="text-align:center">2012-06-30</td
>
```



```

d>
<td style="text-align:center">$27</td>

</tr>

<tr>
<td style="text-align:center">2012-03-31</td>

>

d>
<td style="text-align:center">$30</td>

</tr>

<tr>
<td style="text-align:center">2011-12-31</td>

>

d>
<td style="text-align:center">$39</td>

</tr>

<tr>
<td style="text-align:center">2011-09-30</td>

>

d>
<td style="text-align:center">$58</td>

</tr>
```

```
<tr>
  <td style="text-align:center">2011-06-30</td
>

  <td style="text-align:center">$58</t
d>

</tr>

<tr>
  <td style="text-align:center">2011-03-31</td
>

  <td style="text-align:center">$49</t
d>

</tr>

<tr>
  <td style="text-align:center">2010-12-31</td
>

  <td style="text-align:center">$36</t
d>

</tr>

<tr>
  <td style="text-align:center">2010-09-30</td
>
```

```

d>
                                <td style="text-align:center">$31</t

                                </tr>

                                <tr>
                                <td style="text-align:center">2010-06-30</td

>

                                <td style="text-align:center">$28</t

d>

                                </tr>

                                <tr>
                                <td style="text-align:center">2010-03-31</td

>

                                <td style="text-align:center">$21</t

d>

                                </tr>

                                <tr>
                                <td style="text-align:center">2009-12-31</td

>

                                <td style="text-align:center"></td>

                                </tr>
```

```
<tr>
  <td style="text-align:center">2009-09-30</td>
</tr>

  <td style="text-align:center">$46</td>
</tr>

<tr>
  <td style="text-align:center">2009-06-30</td>
</tr>

  <td style="text-align:center">$27</td>
</tr>

</tbody>
</table>
</div>

</div>
```

```
<div style="background-color:#fff; margin: 0px 0px 20px 0px; padding: 5px 50px 5px 10px; border:1px solid #dfdfdf;">

  <table class="historical_data_table table">
    <thead>
      <tr>
        <th style="text-align:center">Sector</th>
        <th style="text-align:center">Industry</th>
        <th style="text-align:center">Market Cap</th>
        <th style="text-align:center">Revenue</th>
      </tr>
    </thead>
```

```

<tbody>
  <tr>
    <td style="text-align:center"><a href='http
s://www.macrotrends.net/stocks/sector/5/auto-tires-trucks'>Auto/Tires/Trucks</a></td>
    <td style="text-align:center"><a href='http
s://www.macrotrends.net/stocks/industry/7/'>Auto Manufacturers - Domestic</a></td>
    <td style="text-align:center">$549.575B</td>
    <td style="text-align:center">$53.823B</td>
  </tr>
  <tr>
    <td colspan="4" style="padding:15px;">
      <span>Tesla is the market leader in
battery-powered electric car sales in the United States, with roughly 70% market sha
re. The company's flagship Model 3 is the best-selling EV model in the United State
s. Tesla, which has managed to garner the reputation of a gold standard over the yea
rs, is now a far bigger entity than what it started off since its IPO in 2010, with
its market cap crossing $1 trillion for the first time in October 2021. The EV kin
g's market capitalization is more than the combined value of legacy automakers inclu
ding Toyota, Volkswagen, Daimler, General Motors and Ford. Over the years, Tesla has
shifted from developing niche products for affluent buyers to making more affordable
EVs for the masses. The firm's three-pronged business model approach of direct sale
s, servicing, and charging its EVs sets it apart from other carmakers. Tesla, which
is touted as the clean energy revolutionary automaker, is much more than just a car
manufacturer.</span>
    </td>
  </tr>
</tbody>
</table>
</div>

```

```

<div style="background-color:#fff; margin: 20px 0px 30px 0px; paddin
g:5px 50px 5px 10px; border:1px solid #dfdfdf;">

```

```

<table class="historical_data_table table">
  <thead>
    <tr>
      <th style="text-align:center; width:40%;">St
ock Name</th>
      <th style="text-align:center; width:20%;">Co
untry</th>
      <th style="text-align:center; width:20%;">Ma
rket Cap</th>
      <th style="text-align:center; width:20%;">PE
Ratio</th>
    </tr>
  </thead>
  <tbody>
    <tr>
      <td style="text-align:left"><a href='/stock
s/charts/GM/general-motors/revenue'>General Motors (GM)</a></td>

```

```

</td>
<td style="text-align:center">United States
</td>
<td style="text-align:center">$53.930B</td>
<td style="text-align:center">5.56</td>
</tr>

<tr>
<td style="text-align:left"><a href='/stock
s/charts/F/ford-motor/revenue'>Ford Motor (F)</a></td>
<td style="text-align:center">United States
</td>
<td style="text-align:center">$52.668B</td>
<td style="text-align:center">8.09</td>
</tr>

<tr>
<td style="text-align:left"><a href='/stock
s/charts/HOG/harley-davidson/revenue'>Harley-Davidson (HOG)</a></td>
<td style="text-align:center">United States
</td>
<td style="text-align:center">$6.762B</td>
<td style="text-align:center">9.56</td>
</tr>

<tr>
<td style="text-align:left"><a href='/stock
s/charts/PII/polaris/revenue'>Polaris (PII)</a></td>
<td style="text-align:center">United States
</td>
<td style="text-align:center">$6.267B</td>
<td style="text-align:center">11.86</td>
</tr>

<tr>
<td style="text-align:left"><a href='/stock
s/charts/IAA/iaa/revenue'>IAA (IAA)</a></td>
<td style="text-align:center">United States
</td>
<td style="text-align:center">$5.134B</td>
<td style="text-align:center">16.40</td>
</tr>

<tr>
<td style="text-align:left"><a href='/stock
s/charts/FSR/fisker/revenue'>Fisker (FSR)</a></td>
<td style="text-align:center">United States

```

```

</td>

        <td style="text-align:center">$2.261B</td>
        <td style="text-align:center">0.00</td>
    </tr>

    <tr>
        <td style="text-align:left"><a href='/stock
s/charts/LEV/lion-electric/revenue'>Lion Electric (LEV)</a></td>
        <td style="text-align:center">Canada</td>
        <td style="text-align:center">$0.551B</td>
        <td style="text-align:center">0.00</td>
    </tr>

    <tr>
        <td style="text-align:left"><a href='/stock
s/charts/VLTA/volta/revenue'>Volta (VLTA)</a></td>
        <td style="text-align:center">United States
</td>
        <td style="text-align:center">$0.071B</td>
        <td style="text-align:center">0.00</td>
    </tr>

    <tr>
        <td style="text-align:left"><a href='/stock
s/charts/BRDS/bird-global/revenue'>Bird Global (BRDS)</a></td>
        <td style="text-align:center">United States
</td>
        <td style="text-align:center">$0.054B</td>
        <td style="text-align:center">0.00</td>
    </tr>

    <tr>
        <td style="text-align:left"><a href='/stock
s/charts/ZEV/lightning-emotors/revenue'>Lightning EMotors (ZEV)</a></td>
        <td style="text-align:center">United States
</td>
        <td style="text-align:center">$0.043B</td>
        <td style="text-align:center">0.00</td>
    </tr>

</tbody>
</table>

</div>

<div>

```

```

        <!-- Partner Center Ad Unit -->
        <div id="IC_728x214_1" style="width:728px; height:214px; margin-left:30px;">

        </div>

        </div>

        </div>

        <div id="right_sidebar">

                <!--<a href="/stocks/stock-screener" style="text-decoration:none; color: #fff; ">
                <div style="margin:0px; padding: 20px; width:300px; background-color: #01579b; min-height:150px; text-align:center;">

                <h2 style="font-weight:600;">Try our
                new<br />stock screener!</h2></a>

                </div>
                </a>-->

                <!--<div style="margin-top:0px; min-height:250px;">

                <script src="//ads.investingchannel.com/adtags/MacroTrends/fundamentalanalysis/300x600.js?zhpos=300_2&multi_size=false" type='text/javascript' charset='utf-8'></script>

                </div>-->

                <div style="margin-top:0px; min-height:250px;">

                <div id="ic_300x250_1">

                </div>

                </div>

                <div id="sticky_ad_right" style="margin-top:30px; height:1000px;">

                <script type="text/javascript" id="dianomi_context_script" src="https://www.dianomi.com/js/contextfeed.js"></script>

```


[illegible]

```

        <div class="modal_title"><h2><strong>We Need Your Support!</strong>
</h2></div>

        <p>Backlinks from other websites are the lifeblood of our site and a
primary source of new traffic.</p>

<p>If you use our chart images on your site or blog, we ask that you provide attribu
tion via a "dofollow" link back to this page. We have provided a few examples below
that you can copy and paste to your site:</p>

<br />

<table class="table">
<thead>
<tr>
<th>Link Preview</th>
<th>HTML Code (Click to Copy)</th>
</tr>
</thead>
<tbody>
<tr>
<td><a>Tesla Revenue 2010-2022 | TSLA</a></td>
<td><input type="text" class="modal_link" size="60" value="<a href='https://www.macr
otrends.net/stocks/charts/TSLA/tesla/revenue'>Tesla Revenue 2010-2022 | TSLA</a>"></
td>
</tr>
<tr>
<td><a>Macrotrends</a></td>
<td><input type="text" class="modal_link" size="60" value="<a href='https://www.macr
otrends.net/stocks/charts/TSLA/tesla/revenue'>Macrotrends</a>"></td>
</tr>
<tr>
<td><a>Source</a></td>
<td><input type="text" class="modal_link" size="60" value="<a href='https://www.macr
otrends.net/stocks/charts/TSLA/tesla/revenue'>Source</a>"></td>
</tr>

</tbody>
</table>

<br />

<p style="text-align:center">Your image export is now complete. Please check your d
ownload folder. </p>

        </div>
        <div class="modal-footer">
            <button type="button" class="btn btn-primary" data-dismiss="modal">Close Win
dow</button>
        </div>
    </div>
</div>

```

```

<div class="modal" id="smallWidthModal2" tabindex="-1" role="dialog" aria-labelledby="exampleModalLabel" aria-hidden="true">
  <div class="modal-dialog modal-lg">
    <div class="modal-content">
      <div class="modal-body">

        <div class="modal_title"><h2><strong>We Need Your Support!</strong>
</h2></div>

        <p>Backlinks from other websites are the lifeblood of our site and a
primary source of new traffic.</p>

        <p>If you use our datasets on your site or blog, we ask that you provide attribution
via a "dofollow" link back to this page. We have provided a few examples below that
you can copy and paste to your site:</p>

        <br />

        <table class="table">
          <thead>
            <tr>
              <th>Link Preview</th>
              <th>HTML Code (Click to Copy)</th>
            </tr>
          </thead>
          <tbody>
            <tr>
              <td><a>Tesla Revenue 2010-2022 | TSLA</a></td>
              <td><input type="text" class="modal_link" size="50" value="<a href='https://www.macrotrends.net/stocks/charts/TSLA/tesla/revenue'>Tesla Revenue 2010-2022 | TSLA</a>"></td>
            </tr>
            <tr>
              <td><a>Macrotrends</a></td>
              <td><input type="text" class="modal_link" size="50" value="<a href='https://www.macrotrends.net/stocks/charts/TSLA/tesla/revenue'>Macrotrends</a>"></td>
            </tr>
            <tr>
              <td><a>Source</a></td>
              <td><input type="text" class="modal_link" size="50" value="<a href='https://www.macrotrends.net/stocks/charts/TSLA/tesla/revenue'>Source</a>"></td>
            </tr>
          </tbody>
        </table>

        <br />

        <p style="text-align:center">Your data export is now complete. Please check your download folder. </p>

      </div>
    <div class="modal-footer">

```

```

        <button type="button" class="btn btn-primary" data-dismiss="modal">Close Win
dow</button>
    </div>
</div>
</div>
</div>

```

```

<script type="text/javascript">
    $.typeahead({
        input: '.js-typeahead',
        minLength: 1,
        filter: false, //Disables typeahead filter to just show everything i
n the results from the database
        debug: false,
        highlight: true,
        maxItem: 10,
        dynamic: true,
        delay: 200,
        searchOnFocus: true,
        backdrop: {
            "background-color": "#fff"
        },
        href: "{{url}}",
        emptyTemplate: "no result for {{query}}",
        display: ["name"],
        source: {
            users: {
                ajax: {
                    url: '/assets/php/all_pages_query.php',
                    data: {
                        q: '{{query}}'
                    }
                }
            }
        }
    });
</script>

```

```

<script>

    // /*! js-cookie v3.0.0-rc.1 | MIT */
    // !function(e,t){"object"==typeof exports&&"undefined"!=typeof module?modul
e.exports=t():"function"==typeof define&&define.amd?define(t):(e=e||self,function()
{var n=e.Cookies,r=e.Cookies=t();r.noConflict=function(){return e.Cookies=n,r}}())}
(this,function(){function e(e){for(var t=1;t<arguments.length;t++){var
n=arguments[t];for(var r in n)e[r]=n[r]}return e}var t={read:function(e){return e.re
place(/(%[\dA-F]{2})+/gi,decodeURIComponent)},write:function(e){return encodeURIComp
onent(e).replace(/%(2[346BF]|3[AC-F]|40|5[BDE]|60|7[BCD])/g,decodeURIComponent)};re
turn function n(r,o){function i(t,n,i){if("undefined"!=typeof document){if("number"==ty
peof(i=e({},o,i)).expires&&(i.expires=new Date(Date.now()+864e5*i.expires)),i.expir
e&&(i.expires=i.expires.toUTCString()),t=encodeURIComponent(t).replace(/%(2[346B]|5E
|60|7C)/g,decodeURIComponent).replace(/([()]/g,escape),n=r.write(n,t);var c="";for(va
r u in i)i[u]&&(c+=" "; "+u,!0!==i[u]&&(c+="="+i[u].split(";")[0]));return document.co
okie=t+"="+n+c}}return Object.create({set:i,get:function(e){if("undefined"!=typeof d
ocument&&(arguments.length||e)){for(var n=document.cookie?document.cookie.split(";

```

```

"):[],o={},i=0;i<n.length;i++){var c=n[i].split("="),u=c.slice(1).join("=");''===u
[0]&&(u=u.slice(1,-1));try{var f=t.read(c[0]);if(o[f]=r.read(u,f),e===f)break}catch
(e){}}return e?o[e]:o}},remove:function(t,n){i(t,"",e({},n,{expires:-1})),withAttri
butes:function(t){return n(this.converter,e({},this.attributes,t))},withConverter:fu
nction(t){return n(e({},this.converter,t),this.attributes)}},{attributes:{value:Obje
ct.freeze(o)},converter:{value:Object.freeze(r)}}}(t,{path:"/"}));

```

```

// // Cookie Settings
// var maxCookieValue = 4, initCookie = 1, expirationDays = 1;
// var cookieName = "session_pageviews";
// var getCookie = Cookies.get(cookieName);

// // Under the Hood
// if (getCookie == null) {
//     Cookies.set(cookieName, initCookie, { expires: expirationDays });
//     console.log('Cookie set to value 1');
//     $( "#ic_video_ad" ).append( "<div id=\"IC_D_3x6\" style=\"margin:
30px;\>\></div>" );
// } else {
//     if (getCookie >= initCookie && getCookie < maxCookieValue) {
//         getCookie++;
//         Cookies.set(cookieName, getCookie, { expires: expirationD
ays });
//         console.log('Cookie incremented. New value is ' + getCook
ie);
//         $( "#ic_video_ad" ).append( "<div id=\"IC_D_3x6\" style=
\"margin:30px;\>\></div>" );
//     }
//     else if (getCookie >= maxCookieValue && getCookie < 7) {
//         getCookie++;
//         Cookies.set(cookieName, getCookie, { expires: expirationD
ays });
//         console.log('Cookie max allowed value reached. No video a
ds showing. New value is ' + getCookie);
//         Cookies.remove(cookieName);
//         // if cookie is equal with the number you've set, then do
something
//         // hide an element, delete the cookie etc...
//     }
//     else if (getCookie >= 7) {
//         Cookies.remove(cookieName);
//         // if cookie is equal with the number you've set, then do
something
//         // hide an element, delete the cookie etc...
//     }
// }

</script>

<script>

```

```

$(document).ready(function() {

    var user_data = '171.76.81.154';          var country_code = 'United States';
    $.post('https://www.macrotrends.net/assets/php/user_frequency_tracking.php',
    {user_ip: user_data, user_country: country_code});

    // Selects all of the text in the chart export window when clicked
    $(".modal_link").focus(function() {
        var $this = $(this);
        $this.select();

        // Work around Chrome's little problem
        $this.mouseup(function() {
            // Prevent further mouseup intervention
            $this.unbind("mouseup");
            return false;
        });
    });

    $('[data-toggle="tooltip"]').tooltip();

    $('.statement_type_select').select2({

        theme: "classic",
        minimumResultsForSearch: 20

    });

    $('.frequency_select').select2({

        theme: "classic",
        minimumResultsForSearch: 20

    });

});

$( "#compareStocks" ).click(function() {

    window.location.href = '/stocks/stock-comparison?s=revenue&axis=single&comp=
    TSLA';

});

$( "#chartExport" ).click(function() {

    window.$('#smallWidthModal1').modal();

    //Turn off scroll bar for image export
    chart.chartScrollbarSettings.enabled = false;

```

```

        chart.validateNow();

        chart.export.capture({},function() {
            this.toPNG({},function(data) {
                // Download the image to the browser
                this.download( data, "image/png", "TSLA-revenue-2022
-12-09-macrorends.png" );

            });

            //Turn scroll bar back on again
            chart.chartScrollbarSettings.enabled = true;
            chart.validateNow();

        });

    });

    $( ".statement_type_select" ).change(function() {

        window.location.href = 'https://testing.macrorends.net/assets/php/income_statemen
t_testing.php?t=ZEV&type=' + this.value + '&freq=Q';

    });

    $( ".frequency_select" ).change(function() {

        window.location.href = '/assets/php/new_chart_page.php?t=ZEV&type=revenue&freq=' +
this.value;

    });

</script>

<!--<div class="modal" id="contribute_modal" tabindex="-1" role="dialog" aria-labelle
dby="exampleModalLabel" aria-hidden="false">
    <div class="modal-dialog modal-lg">
        <div class="modal-content">
            <div class="modal-body" style="margin:20px 40px 20px 40px; text-align:left;font
t-size:18px;">

<div class="row">

<div class="col-xs-6">

<script src="https://donorbox.org/widget.js" paypalExpress="true"></script><iframe s
rc="https://donorbox.org/embed/macrorends-donations?hide_donation_meter=true" heigh
t="685px" width="100%" style="max-width:500px; min-width:310px; max-height:none!impo
rtant" seamless="seamless" name="donorbox" frameborder="0" scrolling="no" allowpayme
ntrequest></iframe>

</div>

```

```

<div class="col-xs-6">

    <div class="modal_title"><h1><strong>We Need Your Support!</strong>
</h1></div>

    <p><strong>Macrotrends has been subscription-free since 2010 and we
want to keep it that way.</strong></p>

<p>Our goal has always been to serve as an easily accessible, high quality source of
investment research for both professionals and amateurs alike.</p>

<p>Any amount that you can contribute will help ensure we can keep the site complete
ly free for many years to come.</p>

<p style="margin-top:20px;">Regards,</p>
<p>The Macrotrends Team</p>

</div>

</div>

</div>

    <div class="modal-footer" style="text-align:center;">
        <button type="button" class="btn btn-success" data-dismiss="modal">Maybe Nex
t Time...</button>
    </div>
</div>
</div>
</div>

<script src="/ads.js" type="text/javascript"></script>

<script>

$(document).ready(function() {

    var botPattern = "(googlebot\\|Googlebot-Mobile|Googlebot-Image|Google favic
on|Mediapartners-Google|bingbot|slurp|java|wget|curl|Commons-HttpClient|Python-urlli
b|libwww|httpunit|nutch|phpcrawl|msnbot|jyrobot|FAST-WebCrawler|FAST Enterprise Crawl
er|biglotron|teoma|convera|seekbot|gigablast|exabot|ngbot|ia_archiver|GingerCrawler
|webmon |httrack|webcrawler|grub.org|UsineNouvelleCrawler|antibot|netresearchserver|
speedy|fluffy|bibnum.bnf|findlink|msrbot|panscient|yacybot|AISearchBot|IOI|ips-agent
|tagoobot|MJ12bot|dotbot|woribot|yanga|buzzbot|mlbot|yandexbot|purebot|Linguee Bot|
Voyager|CyberPatrol|voilabot|baiduspider|citeseerxbot|spbot|twengabot|postrank|turni
tinbot|scribobot|page2rss|sitebot|linkdex|Adidxbot|blekkobot|ezooms|dotbot|Mail.RU_B
ot|discobot|heritrix|findthatfile|europarchive.org|NerdByNature.Bot|sistrix crawler|
ahrefsbot|Aboundex|domaincrawler|wbsearchbot|summify|ccbot|edisterbot|seznambot|ec2l
inkfinder|gslfbot|aihitbot|inteliu_bot|facebookexternalhit|yeti|RetrevoPageAnalyzer
|lb-spider|sogou|lssbot|careerbot|wotbox|wocbot|ichiro|DuckDuckBot|lssrocketcrawler|
drupact|webcompanycrawler|acoonbot|openindexspider|gnam gnam spider|web-archive-net.
com.bot|backlinkcrawler|coccoc|integromedb|content crawler spider|toplistbot|seokick
s-robot|it2media-domain-crawler|ip-web-crawler.com|siteexplorer.info|elisabot|proxim
ic|changedetection|blexbot|arabot|WeSEE:Search|niki-bot|CrystalSemanticsBot|rogerbot
|360Spider|psbot|InterfaxScanBot|Lipperhey SEO Service|CC Metadata Scaper|g00g1e.net

```



```
|GrapeshotCrawler|urlappendbot|brainobot|fr-crawler|binlar|SimpleCrawler|Livelapbot|
Twitterbot|cXensebot|smtbot|bnf.fr_bot|A6-Indexer|ADmantX|Facebot|Twitterbot|OrangeB
ot|memorybot|AdvBot|MegaIndex|SemanticScholarBot|ltx71|nerdybot|xovibot|BUbiNG|Qwant
ify|archive.org_bot|Applebot|TweetmemeBot|crawler4j|findxbot|SemrushBot|yoozBot|lipp
erhey|y!j-asr|Domain Re-Animator Bot|AddThis)";
```

```
var re = new RegExp(botPattern, 'i');

if (re.test(navigator.userAgent)) {

} else {

    //Check to see whether they are running an ad blocker
    if(document.getElementById('12mORwMnaEkJXlxz')){
        var ad_blocker = 'N';
    } else {
        var ad_blocker = 'Y';
    }

    $.post('https://api.ipstack.com/check?access_key=14fe63e83d5cfefa0b3
d4cec498479ba&output=json&fields=ip,continent_name,country_name,region_name,city',
        function(ip_data){

            $.post('https://www.macrotrends.net/assets/php/page_view_tra
cking.php', {ip: ip_data.ip,continent: ip_data.continent_name, country: ip_data.coun
try_name, state: ip_data.region_name, city: ip_data.city, screen_width: screen.widt
h, ads: ad_blocker, page_type: 'stock'},
                function(data){
                    /*
                    if(data % 20 === 0) {

                        $('#contribute_modal').modal();

                    }
                    */
                });

        });

    }

});

$.post('https://api.ipstack.com/check?access_key=14fe63e83d5cfefa0b3d4cec498479ba&ou
tput=json&fields=ip,continent_name,country_name,region_name,city',
    function(ip_data){

        $(".contribute_user_id").val(ip_data.ip);

    });

$( ".donate_buttons" ).click(function() {
```

```

        var payment = $(this).attr("value");

        $.post('https://api.ipstack.com/check?access_key=14fe63e83d5cfefa0b3d4cec498479ba&output=json&fields=ip,continent_name,country_name,region_name,city',
            function(ip_data){

                $.post('https://www.macrotrends.net/assets/php/page_view_tracking.php', {ip: ip_data.ip, paid: payment});

            });

    });

</script>

-->

<script type="text/javascript">
var clicky_site_ids = clicky_site_ids || [];
clicky_site_ids.push(100827248);
(function() {
    var s = document.createElement('script');
    s.type = 'text/javascript';
    s.async = true;
    s.src = '//static.getclicky.com/js';
    ( document.getElementsByTagName('head')[0] || document.getElementsByTagName('body')[0] ).appendChild( s );
})();
</script>
<noscript><p></p></noscript>

<!-- This site is converting visitors into subscribers and customers with OptinMonster - https://optinmonster.com -->
<!-- <script type="text/javascript" src="https://a.omappapi.com/app/js/api.min.js" data-account="6392" data-user="15772" async></script> -->
<!-- / OptinMonster -->

</body>

</html>

```

Parse the html data using `beautiful_soup` .

```
In [22]: soup = BeautifulSoup(html_data)
```

Using `BeautifulSoup` or the `read_html` function extract the table with `Tesla Revenue` and store it into a dataframe named `tesla_revenue` . The dataframe should have columns `Date` and `Revenue` .

► Click here if you need help locating the table

```
In [23]: table = soup.find_all("table")[1]

tesla_revenue = pd.read_html(str(table))[0]

tesla_revenue.columns = ["Date", "Revenue"]

print(tesla_revenue)
```

	Date	Revenue
0	2022-09-30	\$21,454
1	2022-06-30	\$16,934
2	2022-03-31	\$18,756
3	2021-12-31	\$17,719
4	2021-09-30	\$13,757
5	2021-06-30	\$11,958
6	2021-03-31	\$10,389
7	2020-12-31	\$10,744
8	2020-09-30	\$8,771
9	2020-06-30	\$6,036
10	2020-03-31	\$5,985
11	2019-12-31	\$7,384
12	2019-09-30	\$6,303
13	2019-06-30	\$6,350
14	2019-03-31	\$4,541
15	2018-12-31	\$7,226
16	2018-09-30	\$6,824
17	2018-06-30	\$4,002
18	2018-03-31	\$3,409
19	2017-12-31	\$3,288
20	2017-09-30	\$2,985
21	2017-06-30	\$2,790
22	2017-03-31	\$2,696
23	2016-12-31	\$2,285
24	2016-09-30	\$2,298
25	2016-06-30	\$1,270
26	2016-03-31	\$1,147
27	2015-12-31	\$1,214
28	2015-09-30	\$937
29	2015-06-30	\$955
30	2015-03-31	\$940
31	2014-12-31	\$957
32	2014-09-30	\$852
33	2014-06-30	\$769
34	2014-03-31	\$621
35	2013-12-31	\$615
36	2013-09-30	\$431
37	2013-06-30	\$405
38	2013-03-31	\$562
39	2012-12-31	\$306
40	2012-09-30	\$50
41	2012-06-30	\$27
42	2012-03-31	\$30
43	2011-12-31	\$39
44	2011-09-30	\$58
45	2011-06-30	\$58
46	2011-03-31	\$49
47	2010-12-31	\$36
48	2010-09-30	\$31
49	2010-06-30	\$28
50	2010-03-31	\$21
51	2009-12-31	NaN
52	2009-09-30	\$46
53	2009-06-30	\$27

Execute the following line to remove the comma and dollar sign from the `Revenue` column.

```
In [24]: tesla_revenue["Revenue"] = tesla_revenue['Revenue'].str.replace(',', '\$', "")
```

Execute the following lines to remove an null or empty strings in the Revenue column.

```
In [25]: tesla_revenue.dropna(inplace=True)

tesla_revenue = tesla_revenue[tesla_revenue['Revenue'] != ""]
```

Display the last 5 row of the `tesla_revenue` dataframe using the `tail` function. Take a screenshot of the results.

```
In [26]: last_5_rows = tesla_revenue.tail(5)

print(last_5_rows)
```

	Date	Revenue
48	2010-09-30	31
49	2010-06-30	28
50	2010-03-31	21
52	2009-09-30	46
53	2009-06-30	27

Question 3: Use yfinance to Extract Stock Data

Using the `Ticker` function enter the ticker symbol of the stock we want to extract data on to create a ticker object. The stock is GameStop and its ticker symbol is `GME`.

```
In [27]: gameStop = yf.Ticker("GME")
```

Using the ticker object and the function `history` extract stock information and save it in a dataframe named `gme_data`. Set the `period` parameter to `max` so we get information for the maximum amount of time.

```
In [28]: gme_data = gameStop.history(period="max")
```

Reset the index using the `reset_index(inplace=True)` function on the `gme_data` DataFrame and display the first five rows of the `gme_data` dataframe using the `head` function. Take a screenshot of the results and code from the beginning of Question 3 to the results below.

```
In [29]: gme_data.reset_index(inplace=True)

gme_data.head()
```

Out[29]:

	Date	Open	High	Low	Close	Volume	Dividends	Stock Splits
0	2002-02-13	1.620129	1.693350	1.603296	1.691667	76216000	0.0	0.0
1	2002-02-14	1.712707	1.716074	1.670626	1.683250	11021600	0.0	0.0
2	2002-02-15	1.683250	1.687458	1.658002	1.674834	8389600	0.0	0.0
3	2002-02-19	1.666418	1.666418	1.578047	1.607504	7410400	0.0	0.0
4	2002-02-20	1.615920	1.662210	1.603296	1.662210	6892800	0.0	0.0

Question 4: Use Webscraping to Extract GME Revenue Data

Use the `requests` library to download the webpage <https://cf-courses-data.s3.us.cloud-object-storage.appdomain.cloud/IBMDeveloperSkillsNetwork-PY0220EN-SkillsNetwork/labs/project/stock.html>. Save the text of the response as a variable named `html_data`.

```
In [30]: url = "https://cf-courses-data.s3.us.cloud-object-storage.appdomain.cloud/IBMDevelo

html_data = requests.get(url).text

print(html_data)
```

```

<!DOCTYPE html>
<!-- saved from url=(0105)https://web.archive.org/web/20200814131437/https://www.macrotrends.net/stocks/charts/GME/gamestop/revenue -->
<html class=" js flexbox canvas canvastext webgl no-touch geolocation postmessage websqlindex indexeddb hashchange history draganddrop websockets rgba hsla multiplebgs backgroundsize borderimage borderradius boxshadow textshadow opacity cssanimation s csscolumns cssgradients cssreflections csstransforms csstransforms3d csstransition s fontface generatedcontent video audio localstorage sessionstorage webworkers no-applicationcache svg inlinesvg smil svgclippaths" style=""><!--<![endif]--><head><meta http-equiv="Content-Type" content="text/html; charset=UTF-8"><script type="text/javascript" async="" src="/GameStop Revenue 2006-2020 _ GME _ MacroTrends_files/analytcs.js.download"></script><script async="" type="text/javascript" src="/GameStop Revenue 2006-2020 _ GME _ MacroTrends_files/gpt.js.download"></script><script async="" src="/GameStop Revenue 2006-2020 _ GME _ MacroTrends_files/analytics.js(1).download"></script><script async="" src="/GameStop Revenue 2006-2020 _ GME _ MacroTrends_files/analytics.js(1).download"></script><script src="/GameStop Revenue 2006-2020 _ GME _ MacroTrends_files/analytics.js(2).download" type="text/javascript"></script><script type="text/javascript">window.addEventListener('DOMContentLoaded',function(){var v=archive_analytics.values;v.service='wb';v.server_name='wwwb-app201.us.archive.org';v.server_ms=286;archive_analytics.send_pageview({});});</script><script type="text/javascript" src="/GameStop Revenue 2006-2020 _ GME _ MacroTrends_files/bundle-playback.js.download" charset="utf-8"></script><script type="text/javascript" src="/GameStop Revenue 2006-2020 _ GME _ MacroTrends_files/wombat.js.download" charset="utf-8"></script><script type="text/javascript">__wm.init("https://web.archive.org/web");__wm.wombat("https://www.macrotrends.net/stocks/charts/GME/gamestop/revenue","20200814131437","https://web.archive.org/","web","/_static/","1597410877");</script><link rel="stylesheet" type="text/css" href="/GameStop Revenue 2006-2020 _ GME _ MacroTrends_files/banner-styles.css"><link rel="stylesheet" type="text/css" href="/GameStop Revenue 2006-2020 _ GME _ MacroTrends_files/iconochive.css"><!-- End Wayback Rewrite JS Include -->

    <meta http-equiv="X-UA-Compatible" content="IE=edge,chrome=1">
    <link rel="canonical" href="https://web.archive.org/web/20200814131437/https://www.macrotrends.net/stocks/charts/GME/gamestop/revenue">
    <title>GameStop Revenue 2006-2020 | GME | MacroTrends</title>
    <meta name="description" content="GameStop revenue from 2006 to 2020. Revenue can be defined as the amount of money a company receives from its customers in exchange for the sales of goods or services. Revenue is the top line item on an income statement from which all costs and expenses are subtracted to arrive at net income.">
    <meta name="robots" content="">

    <link rel="shortcut icon" href="https://web.archive.org/web/20200814131437im_/https://www.macrotrends.net/assets/images/icons/FAVICON/macro-trends_favicon.ico" type="image/x-icon">

    <meta name="msvalidate.01" content="1228954C688F5907894001CD8E5E624B">
    <meta name="google-site-verification" content="6MnD_3iDtAP1ZyoGK1YMyVIVck4r5Ws80I9xD3ue4_A">

```

```

<!-- Load in Roboto Font -->
<link rel="stylesheet" href="./GameStop Revenue 2006-2020 _ GME _ MacroTrends_files/css">

<!-- Bootstrap -->
<link rel="stylesheet" href="./GameStop Revenue 2006-2020 _ GME _ MacroTrends_files/bootstrap.min.css"> <!--for Bootstrap CDN version-->
<link rel="stylesheet" href="./GameStop Revenue 2006-2020 _ GME _ MacroTrends_files/bootstrap-theme.min.css">

<!-- Font Awesome -->
<link rel="stylesheet" href="./GameStop Revenue 2006-2020 _ GME _ MacroTrends_files/font-awesome.min.css"> <!--for Font Awesome CDN version-->

<!-- JQuery, Bootstrap and Menu Javascript -->
<script src="./GameStop Revenue 2006-2020 _ GME _ MacroTrends_files/jquery-1.12.4.min.js.download" integrity="" crossorigin="anonymous"></script>
<script src="./GameStop Revenue 2006-2020 _ GME _ MacroTrends_files/bootstrap.min.js.download"></script>

<!-- Modernizr for cross-browser support -->
<script type="text/javascript" src="./GameStop Revenue 2006-2020 _ GME _ MacroTrends_files/modernizr-2.6.2-respond-1.1.0.min.js.download"></script>

<!-- Latest compiled and minified CSS -->
<link rel="stylesheet" href="./GameStop Revenue 2006-2020 _ GME _ MacroTrends_files/fuelux.min.css">

<!-- Latest compiled and minified JavaScript -->
<script src="./GameStop Revenue 2006-2020 _ GME _ MacroTrends_files/fuelux.min.js.download"></script>

<!-- Twitter Card data -->
<meta name="twitter:card" content="summary_large_image">
<meta name="twitter:site" content="@tmacrorends">
<meta name="twitter:title" content="GameStop Revenue 2006-2020 | GME">
<meta name="twitter:description" content="GameStop revenue from 2006 to 2020. Revenue can be defined as the amount of money a company receives from its customers in exchange for the sales of goods or services. Revenue is the top line item on an income statement from which all costs and expenses are subtracted to arrive at net income.">

<!-- Open Graph data -->
<meta property="og:url" content="https://web.archive.org/web/20200814131437/https://www.macrorends.net/stocks/charts/GME/gamestop/revenue">
<meta property="og:title" content="GameStop Revenue 2006-2020 | GME">
<meta property="og:description" content="GameStop revenue from 2006 to 2020. Revenue can be defined as the amount of money a company receives from its customers in exchange for the sales of goods or services. Revenue is the top line item on an income statement from which all costs and expenses are subtracted to arrive at net income.">

```



```

<!-- JQXGRID STYLES AND JAVASCRIPT -->
<link rel="stylesheet" href="./GameStop Revenue 2006-2020 _ GME _ MacroTrends_files/jqx.base.css" type="text/css">
<link rel="stylesheet" href="./GameStop Revenue 2006-2020 _ GME _ MacroTrends_files/jqx.bootstrap.css" type="text/css">

<!-- LOAD THESE SCRIPTS EARLY SO THE TICKER INPUT FIELD IS STYLED INSTANTLY -->
<script type="text/javascript" src="./GameStop Revenue 2006-2020 _ GME _ MacroTrends_files/jqxc.js.download"></script>
<script type="text/javascript" src="./GameStop Revenue 2006-2020 _ GME _ MacroTrends_files/jqxd.js.download"></script>
<script type="text/javascript" src="./GameStop Revenue 2006-2020 _ GME _ MacroTrends_files/jqxinput.js.download"></script>

<!-- Styling for search box -->
<link rel="stylesheet" type="text/css" href="./GameStop Revenue 2006-2020 _ GME _ MacroTrends_files/jquery.typeahead_pages.css">

<!-- Search box javascript -->
<script src="./GameStop Revenue 2006-2020 _ GME _ MacroTrends_files/jquery.typeahead.min.js.download"></script>

<link href="./GameStop Revenue 2006-2020 _ GME _ MacroTrends_files/select2.min.css" rel="stylesheet">
<script src="./GameStop Revenue 2006-2020 _ GME _ MacroTrends_files/select2.min.js.download"></script>

<!-- ToolTips -->
<script src="./GameStop Revenue 2006-2020 _ GME _ MacroTrends_files/tipped.js.download"></script>
<link rel="stylesheet" href="./GameStop Revenue 2006-2020 _ GME _ MacroTrends_files/tipped.css">

<script async="" src="./GameStop Revenue 2006-2020 _ GME _ MacroTrends_files/uat.js.download"></script>
<script type="text/javascript">
    InvestingChannelQueue = window.InvestingChannelQueue || [];
    var ic_page;
    InvestingChannelQueue.push(function() {ic_page = InvestingChannel.UAT.Run("df17ac1e-cc7f-11e8-82a5-0abbb61c4a6a");});
</script>

<!-- Global site tag (gtag.js) - Google Analytics -->
<script async="" src="./GameStop Revenue 2006-2020 _ GME _ MacroTrends_files/js"></script>
<script>
    window.dataLayer = window.dataLayer || [];
    function gtag(){dataLayer.push(arguments);}
    gtag('js', new Date());

    gtag('config', 'UA-62099500-1');
</script>

```

```

<!-- Amcharts Files -->
<script src="./GameStop Revenue 2006-2020 _ GME _ MacroTrends_files/
amcharts.js.download" type="text/javascript"></script>
<script src="./GameStop Revenue 2006-2020 _ GME _ MacroTrends_files/serial.j
s.download" type="text/javascript"></script>
<script src="./GameStop Revenue 2006-2020 _ GME _ MacroTrends_files/light.j
s.download" type="text/javascript"></script>
<script src="./GameStop Revenue 2006-2020 _ GME _ MacroTrends_files/amstock.
js.download" type="text/javascript"></script>
<script type="text/javascript" src="./GameStop Revenue 2006-2020 _ G
ME _ MacroTrends_files/export.min.js.download"></script>
<script type="text/javascript" src="./GameStop Revenue 2006-2020 _ G
ME _ MacroTrends_files/fabric.min.js.download"></script>
<script type="text/javascript" src="./GameStop Revenue 2006-2020 _ G
ME _ MacroTrends_files/FileSaver.js.download"></script>
<link rel="stylesheet" href="./GameStop Revenue 2006-2020 _ GME _ Ma
croTrends_files/export.css" type="text/css" media="all">

```

```

<!--<script>
    (function(i,s,o,g,r,a,m){i['GoogleAnalyticsObject']=r;i[r]=i
[r]||function(){
    (i[r].q=i[r].q||[]).push(arguments)},i[r].l=1*new Date();a=
s.createElement(o),
    m=s.getElementsByTagName(o)[0];a.async=1;a.src=g;m.parentNod
e.insertBefore(a,m)
    })(window,document,'script','//www.google-analytics.com/anal
ytics.js','ga');

    ga('create', 'UA-62099500-1', 'auto');
    ga('send', 'pageview');

```

```

//Send one event to GA at 30 seconds to control bounce rate
setTimeout("ga('send','event','Engaged User','30 Second Enga
gement')",30000);

```

```

//This code sends events to ga every 30 seconds when the window is
in focus

```

```

var count = 0;
var myInterval;

// Active
window.addEventListener('load', startTimer);
window.addEventListener('focus', startTimer);

// Inactive
window.addEventListener('blur', stopTimer);

function timerHandler() {
    count++;

```

```

        if(count % 60 == 0 && count <= 1800) {

            var interval = (count/60);
            interval = interval.toFixed(0);

            var action = interval + " Minute Engagemen

t";

            ga('send','event','Engaged User',action);

        }

    }

    // Start timer
    function startTimer() {
        myInterval = window.setInterval(timerHandler, 1000);
    }

    // Stop timer
    function stopTimer() {
        window.clearInterval(myInterval);
    }

</script>-->

<style>

#style-1::-webkit-scrollbar-track
{
    -webkit-box-shadow: inset 0 0 6px rgba(0,0,0,0.3);
    border-radius: 3px;
    background-color: #F5F5F5;
}

#style-1::-webkit-scrollbar
{
    width: 18px;
    background-color: #F5F5F5;
}

#style-1::-webkit-scrollbar-thumb
{
    border-radius: 3px;
    -webkit-box-shadow: inset 0 0 6px rgba(0,0,0,.3);
    background-color: #5B9BD5;
}

html {
    width:100%;
    position: relative;
    min-height: 100%;
}

```

```
body {  
  
    width:100%;  
  
    /* Margin bottom by footer height */  
    margin-bottom: 80px;  
    color: #444;  
    background-color:#fff;  
    font-family: 'Roboto', sans-serif;  
    font-size:14px;  
}
```

```
.header_content_container {  
  
    min-width: 1250px;  
    padding: 0px;  
}
```

```
.main_content_container {  
  
    min-width: 1366px;  
    max-width: 1366px;  
    padding: 0px 30px 100px 30px;  
}
```

```
.sub_main_content_container {  
  
}
```

```
#left_sidebar {  
  
    width: 180px;  
    float:left;  
    height:3080px;  
}
```

```
#main_content {  
  
    padding:0px 20px 0px 0px;  
    width:826px;  
    float:left;  
}
```

```
#right_sidebar {  
  
    width: 300px;  
    float:left;
```

```
        height:3080px;

    }

    #sticky_ad_left {

        position: -webkit-sticky;
        position: sticky;
        top: 30px;

    }

    #sticky_ad_right {

        position: -webkit-sticky;
        position: sticky;
        top: 30px;

    }


.footer {
    position: absolute;
    bottom: 0;
    width: 100%;
    /* Set the fixed height of the footer here */
    height: 100px;
    margin-top: 10px;
    padding: 30px 20px 20px 20px;
    color:#fff !important;
    background-color:#444;
    text-align: center;
    font-size:16px;
}

.footer a {
    color:#fff !important;
}

.ticker_search_box {

    background-color:#F5F5F5;
    border: 1px solid #E0E0E0;
    border-bottom:none;
    padding:10px 30px 10px 10px;
    margin:0px 0px 0px 0px;
    text-align:center;

}

.related_tickers {
```

```
        width:100%;
        background-color:#F5F5F5;
        border: 1px solid #E0E0E0;
        border-top: 0px;
        padding:3px 30px 3px 10px;
        margin:0px 0px 0px 0px;
        text-align:center;
    }

    .statement_type_select {

        width:100%;
        height:28px;

    }

    .frequency_select {

        width:100%;
        height:28px;
        font-weight:600;

    }

    .select2 {

        text-align:left;
        font-weight:600;

    }

    #jqxInput {

        width:100%;
        height:28px;

    }

    .header__parent_container {

        width:100%;
        height:50px;
        padding:15px 0px 10px -20px;
        margin:0px 0px 0px 0px;
        background-color:#444;

    }

    .header_container {

        width:100%;
```

```
        height:50px;
        padding:15px 0px 10px -20px;
        margin:0px 0px 0px 0px;
        background-color:#444;
    }

    .header_logo {

        padding-top:10px;
        margin-left:50px;

    }

    .menu_parent_container {

        width:100%;
        height:34px;
        font-size:16px;
        padding:15px 0px 10px -20px;
        margin:0px 0px 0px 0px;
        background-color:#0089de;
    }

    .menu_container {

        width:1280px;
        height:34px;
        font-size:16px;
        padding:11px 0px 0px -20px;
        margin: 0 auto;
        background-color:#0089de;
        z-index:1000;
    }

    .menu_item {

        height:34px;
        float:left;
        font-size:14px;
        font-weight:bold;
        color:#fff;
        text-align:center;
        padding:7px 16px 0px 16px;

    }

    .menu_item:hover
    {
        background-color:#32a0e4;
        cursor: pointer;
    }

    .menu_item a
    {
        color:#fff;
    }
```

```
        cursor: pointer;
    }

    .menu_item a:hover
    {
        text-decoration:none;
        cursor: pointer;
    }

    .leaderboard_ad {

        margin-top:20px;
        margin-bottom:20px;
        text-align:center;
        min-height:100px;

    }

    #filter_result_count {

        width:100%;
        text-align:center;
        font-size:24px;
        font-weight:bold;
        padding:10px 15px;
        background-color:#efefef;
        border: 1px solid #dfdfdf;
        margin:20px;

    }


    select {
        color: #444;
        background-color: #FFF;
        border: 1px solid #AAA;
        border-radius: 4px;
        box-sizing: border-box;
        cursor: pointer;
        display: block;
        height:40px;
        line-height: 40px;
    }

    .historical_data_table {
        table-layout: fixed;
        margin:20px;
    }

    .historical_data_table tbody tr td {

        padding:6px;
        vertical-align: middle !important;

    }
```



```
.descriptors {  
  
    text-align:center;  
    font-size:14px;  
    padding:15px;  
  
}  
  
.td_metric_name {  
  
    width:110px;  
    padding-top:17px;  
  
}  
  
.metric_link {  
  
    font-size:14px;  
    font-weight:bold;  
  
}  
  
.help_icon {  
  
    width:15px;  
    height:18px;  
    padding-bottom:3px;  
  
}  
  
.td_min_value {  
  
    width:75px;  
    text-align:center;  
    font-size:13px;  
  
}  
  
.td_max_value {  
  
    width:75px;  
    text-align:center;  
    font-size:13px;  
  
}  
  
#myCombobox .form-control {  
  
    background-color: #99d5ff;  
  
}  
  
.dropdown-toggle {
```

```
        height:24px;
        padding-top:0px;
        padding-left:7px;
        width:24px;
    }

    .dropdown-menu-right {

        min-width:75px;
        font-size:13px;

    }

    .form-control {

        font-size:12px;
        padding:5px 10px;
        height:24px;

    }

    #myPills1 {

        margin:0px 15px 10px 0px;

    }

    #jqxgrid {

        border-radius:0px;

    }

    .jqx-widget-header {

        font-family: 'Roboto', sans-serif;
        font-size:13px;

    }

    .jqx-item {

        font-family: 'Roboto', sans-serif;
        font-size: 13px;

    }

    .jqx-widget-content {

        border-color: #E0E0E0;

    }

    #jqxgrid .jqx-grid-cell {
```

```
        border-color: #E0E0E0;
    }

    #jqxgrid .jqx-grid-cell-pinned {

        border-color: #E0E0E0;
        background-color: #F5F5F5;

    }

    #jqxgrid .jqx-grid-column-header {

        border-color: #E0E0E0;
        background-color: #F5F5F5;

    }

    .clear_zero {

        height:0px;

    }


    /* Styles for Popup Charts */

    .tpd-size-large {

        margin:0px;
        padding: 0px;

    }

    .popup_window_wrapper {

        margin:15px;

    }

    .popup_stock_name {

        font-size:16px;
        font-weight:bold;
        margin:5px;

    }

    .popup_stock_attributes {

        font-size:13px;
        font-weight:bold;
        margin:5px;

    }
```

```
.popup_stock_description {  
  
    font-size:12px;  
    margin:5px;  
  
}  
  
.jqx-input {  
  
    font-size:14px;  
  
}  
  
.jqx-menu-item {  
  
    font-size:14px;  
  
}  
  
.jqx-input {  
  
    padding:5px 10px;  
  
}  
  
.nav-tabs {  
    border: 1px solid #E0E0E0;  
    background-color:#F5F5F5;  
    padding: 3px 5px 0px 5px;  
    margin: 0px 0px 10px 0px;  
}  
  
.nav-tabs>li>a {  
    font-size:13px;  
    padding:7px 12px;  
    font-weight:600;  
    margin-right: 0px;  
    line-height: 1.42857143;  
    border: 0px;  
    border-radius: 0px 0px 0 0;  
    background-color:#F5F5F5;  
  
}  
  
.nav-tabs>li>a .active {  
    margin-right: 0px;  
    line-height: 1.42857143;  
    border: 1px solid #E0E0E0;  
    border-radius: 0px 0px 0 0;  
    background-color:#F5F5F5;  
  
}  
  
.nav-tabs>li>a:hover {  
    background-color: #F5F5F5;
```

```
        text-decoration: underline;
    }

    .donate_buttons {

        margin-left:20px;

    }

    .modal-body {

        margin:10px 40px 20px 40px;
        text-align:left;
        font-size:18px;

    }

    .modal-body li {

        margin-top:20px;
        font-size:14px;

    }

    .modal_title {

        text-align:center;
        margin-bottom:30px;

    }

    .modal-body th{

        margin-left:10px;
        font-size:14px;

    }

    .modal-body td {

        color: #337ab7;
        margin-left:10px;
        font-size:14px;

    }

    .modal_button {

        margin-top:50px;
        text-align:center;
        font-size:16px;

    }
```

</style>

```

<script type="text/javascript" async="" src="./GameStop Revenue 2006-2020 _ GME _ Ma
croTrends_files/js(1)"></script><style type="text/css">@-webkit-keyframes bounce{0%,
20%,50%,80%,to{-webkit-transform:translateY(0);transform:translateY(0)}40%{-webkit-t
ransform:translateY(-30px);transform:translateY(-30px)}60%{-webkit-transform:transla
teY(-15px);transform:translateY(-15px)}}@keyframes bounce{0%,20%,50%,80%,to{-webkit-
transform:translateY(0);transform:translateY(0)}40%{-webkit-transform:translateY(-30
px);transform:translateY(-30px)}60%{-webkit-transform:translateY(-15px);transform:tr
anslateY(-15px)}}.om-animation-bounce{-webkit-animation-duration:1s;animation-durati
on:1s;-webkit-animation-fill-mode:both;animation-fill-mode:both;-webkit-animation-na
me:bounce;animation-name:bounce}@-webkit-keyframes bounceIn{0%{opacity:0;-webkit-tra
nsform:scale(.3);transform:scale(.3)}50%{opacity:1;-webkit-transform:scale(1.05);tra
nsform:scale(1.05)}70%{-webkit-transform:scale(.9);transform:scale(.9)}to{opacity:1;
-webkit-transform:scale(1);transform:scale(1)}}@keyframes bounceIn{0%{opacity:0;-web
kit-transform:scale(.3);transform:scale(.3)}50%{opacity:1;-webkit-transform:scale(1.
05);transform:scale(1.05)}70%{-webkit-transform:scale(.9);transform:scale(.9)}to{opa
city:1;-webkit-transform:scale(1);transform:scale(1)}}.om-animation-bounce-in{-webki
t-animation-duration:1s;animation-duration:1s;-webkit-animation-name:bounceIn;animat
ion-name:bounceIn}@-webkit-keyframes bounceInDown{0%{opacity:0;-webkit-transform:tra
nslateY(-2000px);transform:translateY(-2000px)}60%{opacity:1;-webkit-transform:trans
lateY(30px);transform:translateY(30px)}80%{-webkit-transform:translateY(-10px);trans
form:translateY(-10px)}to{-webkit-transform:translateY(0);transform:translateY(0)}}@
keyframes bounceInDown{0%{opacity:0;-webkit-transform:translateY(-2000px);transform:
translateY(-2000px)}60%{opacity:1;-webkit-transform:translateY(30px);transform:trans
lateY(30px)}80%{-webkit-transform:translateY(-10px);transform:translateY(-10px)}to{-
webkit-transform:translateY(0);transform:translateY(0)}}.om-animation-bounce-in-down
{-webkit-animation-duration:1s;animation-duration:1s;-webkit-animation-name:bounceIn
Down;animation-name:bounceInDown}@-webkit-keyframes bounceInLeft{0%{opacity:0;-webki
t-transform:translateX(-2000px);transform:translateX(-2000px)}60%{opacity:1;-webkit-
transform:translateX(30px);transform:translateX(30px)}80%{-webkit-transform:translat
eX(-10px);transform:translateX(-10px)}to{-webkit-transform:translateX(0);transform:t
ranslateX(0)}}@keyframes bounceInLeft{0%{opacity:0;-webkit-transform:translateX(-200
0px);transform:translateX(-2000px)}60%{opacity:1;-webkit-transform:translateX(30px);
transform:translateX(30px)}80%{-webkit-transform:translateX(-10px);transform:transla
teX(-10px)}to{-webkit-transform:translateX(0);transform:translateX(0)}}.om-animation
-bounce-in-left{-webkit-animation-duration:1s;animation-duration:1s;-webkit-animatio
n-name:bounceInLeft;animation-name:bounceInLeft}@-webkit-keyframes bounceInRight{0%
{opacity:0;-webkit-transform:translateX(2000px);transform:translateX(2000px)}60%{opa
city:1;-webkit-transform:translateX(-30px);transform:translateX(-30px)}80%{-webkit-t
ransform:translateX(10px);transform:translateX(10px)}to{-webkit-transform:translateX
(0);transform:translateX(0)}}@keyframes bounceInRight{0%{opacity:0;-webkit-transfor
m:translateX(2000px);transform:translateX(2000px)}60%{opacity:1;-webkit-transform:tr
anslateX(-30px);transform:translateX(-30px)}80%{-webkit-transform:translateX(10px);t
ransform:translateX(10px)}to{-webkit-transform:translateX(0);transform:translateX
(0)}}.om-animation-bounce-in-right{-webkit-animation-duration:1s;animation-duration:
1s;-webkit-animation-name:bounceInRight;animation-name:bounceInRight}@-webkit-keyfra
mes bounceInUp{0%{opacity:0;-webkit-transform:translateY(2000px);transform:translate
Y(2000px)}60%{opacity:1;-webkit-transform:translateY(-30px);transform:translateY(-30
px)}80%{-webkit-transform:translateY(10px);transform:translateY(10px)}to{-webkit-tra
nsform:translateY(0);transform:translateY(0)}}@keyframes bounceInUp{0%{opacity:0;-we
bkit-transform:translateY(2000px);transform:translateY(2000px)}60%{opacity:1;-webkit
-transform:translateY(-30px);transform:translateY(-30px)}80%{-webkit-transform:trans
lateY(10px);transform:translateY(10px)}to{-webkit-transform:translateY(0);transform:
translateY(0)}}.om-animation-bounce-in-up{-webkit-animation-duration:1s;animation-du

```

```

ration:1s;-webkit-animation-name:bounceInUp;animation-name:bounceInUp}@-webkit-keyframes flash{0%,50%,to{opacity:1}25%,75%{opacity:0}}@keyframes flash{0%,50%,to{opacity:1}25%,75%{opacity:0}}.om-animation-flash{-webkit-animation-duration:1s;animation-duration:1s;-webkit-animation-fill-mode:both;animation-fill-mode:both;-webkit-animation-name:flash;animation-name:flash}@-webkit-keyframes flip{0%{-webkit-transform:perspective(800px) translateZ(0) rotateY(0) scale(1);transform:perspective(800px) translateZ(0) rotateY(0) scale(1);-webkit-animation-timing-function:ease-out;animation-timing-function:ease-out}40%{-webkit-transform:perspective(800px) translateZ(150px) rotateY(170deg) scale(1);transform:perspective(800px) translateZ(150px) rotateY(170deg) scale(1);-webkit-animation-timing-function:ease-out;animation-timing-function:ease-out}50%{-webkit-transform:perspective(800px) translateZ(150px) rotateY(190deg) scale(1);transform:perspective(800px) translateZ(150px) rotateY(190deg) scale(1);-webkit-animation-timing-function:ease-in;animation-timing-function:ease-in}80%{-webkit-transform:perspective(800px) translateZ(0) rotateY(1turn) scale(.95);transform:perspective(800px) translateZ(0) rotateY(1turn) scale(.95);-webkit-animation-timing-function:ease-in;animation-timing-function:ease-in}to{-webkit-transform:perspective(800px) translateZ(0) rotateY(1turn) scale(1);transform:perspective(800px) translateZ(0) rotateY(1turn) scale(1);-webkit-animation-timing-function:ease-in;animation-timing-function:ease-in}}@keyframes flip{0%{-webkit-transform:perspective(800px) translateZ(0) rotateY(0) scale(1);transform:perspective(800px) translateZ(0) rotateY(0) scale(1);-webkit-animation-timing-function:ease-out;animation-timing-function:ease-out}40%{-webkit-transform:perspective(800px) translateZ(150px) rotateY(170deg) scale(1);transform:perspective(800px) translateZ(150px) rotateY(170deg) scale(1);-webkit-animation-timing-function:ease-out;animation-timing-function:ease-out}50%{-webkit-transform:perspective(800px) translateZ(150px) rotateY(190deg) scale(1);transform:perspective(800px) translateZ(150px) rotateY(190deg) scale(1);-webkit-animation-timing-function:ease-in;animation-timing-function:ease-in}80%{-webkit-transform:perspective(800px) translateZ(0) rotateY(1turn) scale(.95);transform:perspective(800px) translateZ(0) rotateY(1turn) scale(.95);-webkit-animation-timing-function:ease-in;animation-timing-function:ease-in}to{-webkit-transform:perspective(800px) translateZ(0) rotateY(1turn) scale(1);transform:perspective(800px) translateZ(0) rotateY(1turn) scale(1);-webkit-animation-timing-function:ease-in;animation-timing-function:ease-in}}.om-animation-flip{-webkit-animation-duration:1s;animation-duration:1s;-webkit-backface-visibility:visible;backface-visibility:visible;-webkit-animation-name:flip;animation-name:flip}@-webkit-keyframes flipInX{0%{-webkit-transform:perspective(800px) rotateX(90deg);transform:perspective(800px) rotateX(90deg);opacity:0}40%{-webkit-transform:perspective(800px) rotateX(-10deg);transform:perspective(800px) rotateX(-10deg)}70%{-webkit-transform:perspective(800px) rotateX(10deg);transform:perspective(800px) rotateX(10deg)}to{-webkit-transform:perspective(800px) rotateX(0deg);transform:perspective(800px) rotateX(0deg);opacity:1}}@keyframes flipInX{0%{-webkit-transform:perspective(800px) rotateX(90deg);transform:perspective(800px) rotateX(90deg);opacity:0}40%{-webkit-transform:perspective(800px) rotateX(-10deg);transform:perspective(800px) rotateX(-10deg)}70%{-webkit-transform:perspective(800px) rotateX(10deg);transform:perspective(800px) rotateX(10deg)}to{-webkit-transform:perspective(800px) rotateX(0deg);transform:perspective(800px) rotateX(0deg);opacity:1}}.om-animation-flip-down{-webkit-animation-duration:1s;animation-duration:1s;-webkit-backface-visibility:visible;backface-visibility:visible;-webkit-animation-name:flipInX;animation-name:flipInX}@-webkit-keyframes flipInY{0%{-webkit-transform:perspective(800px) rotateY(90deg);transform:perspective(800px) rotateY(90deg);opacity:0}40%{-webkit-transform:perspective(800px) rotateY(-10deg);transform:perspective(800px) rotateY(-10deg)}70%{-webkit-transform:perspective(800px) rotateY(10deg);transform:perspective(800px) rotateY(10deg)}to{-webkit-transform:perspective(800px) rotateY(0deg);transform:perspective(800px) rotateY(0deg);opacity:1}}@keyframes flipInY{0%{-webkit-transform:perspective(800px) rotateY(90deg);transform:perspective(800px) rotateY(90deg);opacity:0}40%{-webkit-transform:perspective(800px) rotateY(-10deg);transform:perspective(800px) rotateY(-10deg)}70%{-webkit-transform:perspective(800px) rotateY(10deg);transform:perspective(800px) rotateY

```

```

(10deg)}to{-webkit-transform:perspective(800px) rotateY(0deg);transform:perspective
(800px) rotateY(0deg);opacity:1}}.om-animation-flip-side{-webkit-animation-duration:
1s;animation-duration:1s;-webkit-backface-visibility:visible;backface-visibility:vis
ible;-webkit-animation-name:flipInY;animation-name:flipInY}@-webkit-keyframes lightS
peedIn{0%{-webkit-transform:translateX(100%) skewX(-30deg);transform:translateX(10
0%) skewX(-30deg);opacity:0}60%{-webkit-transform:translateX(-20%) skewX(30deg);tran
sform:translateX(-20%) skewX(30deg);opacity:1}80%{-webkit-transform:translateX(0) sk
ewX(-15deg);transform:translateX(0) skewX(-15deg);opacity:1}to{-webkit-transform:tra
nslateX(0) skewX(0deg);transform:translateX(0) skewX(0deg);opacity:1}}@keyframes lig
htSpeedIn{0%{-webkit-transform:translateX(100%) skewX(-30deg);transform:translateX(1
00%) skewX(-30deg);opacity:0}60%{-webkit-transform:translateX(-20%) skewX(30deg);tra
nsform:translateX(-20%) skewX(30deg);opacity:1}80%{-webkit-transform:translateX(0) s
kewX(-15deg);transform:translateX(0) skewX(-15deg);opacity:1}to{-webkit-transform:tr
anslateX(0) skewX(0deg);transform:translateX(0) skewX(0deg);opacity:1}}.om-animation
-light-speed{-webkit-animation-duration:1s;animation-duration:1s;-webkit-animation-n
ame:lightSpeedIn;animation-name:lightSpeedIn;-webkit-animation-timing-function:ease-
out;animation-timing-function:ease-out}@-webkit-keyframes pulse{0%{-webkit-transfor
m:scale(1);transform:scale(1)}50%{-webkit-transform:scale(1.1);transform:scale(1.1)}
to{-webkit-transform:scale(1);transform:scale(1)}}@keyframes pulse{0%{-webkit-transf
orm:scale(1);transform:scale(1)}50%{-webkit-transform:scale(1.1);transform:scale(1.
1)}to{-webkit-transform:scale(1);transform:scale(1)}}.om-animation-pulse{-webkit-ani
mation-duration:1s;animation-duration:1s;-webkit-animation-fill-mode:both;animation-
fill-mode:both;-webkit-animation-name:pulse;animation-name:pulse}@-webkit-keyframes
rollIn{0%{opacity:0;-webkit-transform:translateX(-100%) rotate(-120deg);transform:tr
anslateX(-100%) rotate(-120deg)}to{opacity:1;-webkit-transform:translateX(0) rotate
(0deg);transform:translateX(0) rotate(0deg)}}@keyframes rollIn{0%{opacity:0;-webkit-
transform:translateX(-100%) rotate(-120deg);transform:translateX(-100%) rotate(-120d
eg)}to{opacity:1;-webkit-transform:translateX(0) rotate(0deg);transform:translateX
(0) rotate(0deg)}}.om-animation-roll-in{-webkit-animation-duration:1s;animation-dura
tion:1s;-webkit-animation-name:rollIn;animation-name:rollIn}@-webkit-keyframes rotat
eIn{0%{-webkit-transform-origin:center center;transform-origin:center center;-webkit
-transform:rotate(-200deg);transform:rotate(-200deg);opacity:0}to{-webkit-transform-
origin:center center;transform-origin:center center;-webkit-transform:rotate(0);tran
sform:rotate(0);opacity:1}}@keyframes rotateIn{0%{-webkit-transform-origin:center ce
nter;transform-origin:center center;-webkit-transform:rotate(-200deg);transform:rota
te(-200deg);opacity:0}to{-webkit-transform-origin:center center;transform-origin:cen
ter center;-webkit-transform:rotate(0);transform:rotate(0);opacity:1}}.om-animation-
rotate{-webkit-animation-duration:1s;animation-duration:1s;-webkit-animation-name:ro
tateIn;animation-name:rotateIn}@-webkit-keyframes rotateInDownLeft{0%{-webkit-transf
orm-origin:left bottom;transform-origin:left bottom;-webkit-transform:rotate(-90de
g);transform:rotate(-90deg);opacity:0}to{-webkit-transform-origin:left bottom;transf
orm-origin:left bottom;-webkit-transform:rotate(0);transform:rotate(0);opacity:1}}@k
eyframes rotateInDownLeft{0%{-webkit-transform-origin:left bottom;transform-origin:l
eft bottom;-webkit-transform:rotate(-90deg);transform:rotate(-90deg);opacity:0}to{-w
ebkit-transform-origin:left bottom;transform-origin:left bottom;-webkit-transform:ro
tate(0);transform:rotate(0);opacity:1}}.om-animation-rotate-down-left{-webkit-animat
ion-duration:1s;animation-duration:1s;-webkit-animation-name:rotateInDownLeft;animat
ion-name:rotateInDownLeft}@-webkit-keyframes rotateInDownRight{0%{-webkit-transform-
origin:right bottom;transform-origin:right bottom;-webkit-transform:rotate(90deg);tr
ansform:rotate(90deg);opacity:0}to{-webkit-transform-origin:right bottom;transform-o
rigin:right bottom;-webkit-transform:rotate(0);transform:rotate(0);opacity:1}}@keyfr
ames rotateInDownRight{0%{-webkit-transform-origin:right bottom;transform-origin:rig
ht bottom;-webkit-transform:rotate(90deg);transform:rotate(90deg);opacity:0}to{-webk
it-transform-origin:right bottom;transform-origin:right bottom;-webkit-transform:rot
ate(0);transform:rotate(0);opacity:1}}.om-animation-rotate-down-right{-webkit-animat
ion-duration:1s;animation-duration:1s;-webkit-animation-name:rotateInDownRight;anima

```



```

tion-name:rotateInDownRight}@-webkit-keyframes rotateInUpLeft{0%{-webkit-transform:origin:left bottom;transform-origin:left bottom;-webkit-transform:rotate(90deg);transform:rotate(90deg);opacity:0}to{-webkit-transform-origin:left bottom;transform-origin:left bottom;-webkit-transform:rotate(0);transform:rotate(0);opacity:1}}@keyframes rotateInUpLeft{0%{-webkit-transform-origin:left bottom;transform-origin:left bottom;-webkit-transform:rotate(90deg);transform:rotate(90deg);opacity:0}to{-webkit-transform-origin:left bottom;transform-origin:left bottom;-webkit-transform:rotate(0);transform:rotate(0);opacity:1}}.om-animation-rotate-up-left{-webkit-animation-duration:1s;animation-duration:1s;-webkit-animation-name:rotateInUpLeft;animation-name:rotateInUpLeft}@-webkit-keyframes rotateInUpRight{0%{-webkit-transform-origin:right bottom;transform-origin:right bottom;-webkit-transform:rotate(-90deg);transform:rotate(-90deg);opacity:0}to{-webkit-transform-origin:right bottom;transform-origin:right bottom;-webkit-transform:rotate(0);transform:rotate(0);opacity:1}}@keyframes rotateInUpRight{0%{-webkit-transform-origin:right bottom;transform-origin:right bottom;-webkit-transform:rotate(-90deg);transform:rotate(-90deg);opacity:0}to{-webkit-transform-origin:right bottom;transform-origin:right bottom;-webkit-transform:rotate(0);transform:rotate(0);opacity:1}}.om-animation-rotate-up-right{-webkit-animation-duration:1s;animation-duration:1s;-webkit-animation-name:rotateInUpRight;animation-name:rotateInUpRight}@-webkit-keyframes rubberBand{0%{-webkit-transform:scale(1);transform:scale(1)}30%{-webkit-transform:scaleX(1.25) scaleY(.75);transform:scaleX(1.25) scaleY(.75)}40%{-webkit-transform:scaleX(.75) scaleY(1.25);transform:scaleX(.75) scaleY(1.25)}60%{-webkit-transform:scaleX(1.15) scaleY(.85);transform:scaleX(1.15) scaleY(.85)}to{-webkit-transform:scale(1);transform:scale(1)}}@keyframes rubberBand{0%{-webkit-transform:scale(1);transform:scale(1)}30%{-webkit-transform:scaleX(1.25) scaleY(.75);transform:scaleX(1.25) scaleY(.75)}40%{-webkit-transform:scaleX(.75) scaleY(1.25);transform:scaleX(.75) scaleY(1.25)}60%{-webkit-transform:scaleX(1.15) scaleY(.85);transform:scaleX(1.15) scaleY(.85)}to{-webkit-transform:scale(1);transform:scale(1)}}.om-animation-rubber-band{-webkit-animation-duration:1s;animation-duration:1s;-webkit-animation-fill-mode:both;animation-fill-mode:both;-webkit-animation-name:rubberBand;animation-name:rubberBand}@-webkit-keyframes shake{0%,to{-webkit-transform:translateX(0);transform:translateX(0)}10%,30%,50%,70%,90%{-webkit-transform:translateX(-10px);transform:translateX(-10px)}20%,40%,60%,80%{-webkit-transform:translateX(10px);transform:translateX(10px)}}@keyframes shake{0%,to{-webkit-transform:translateX(0);transform:translateX(0)}10%,30%,50%,70%,90%{-webkit-transform:translateX(-10px);transform:translateX(-10px)}20%,40%,60%,80%{-webkit-transform:translateX(10px);transform:translateX(10px)}}.om-animation-shake{-webkit-animation-duration:1s;animation-duration:1s;-webkit-animation-fill-mode:both;animation-fill-mode:both;-webkit-animation-name:shake;animation-name:shake}@-webkit-keyframes slideInDown{0%{opacity:0;-webkit-transform:translateY(-2000px);transform:translateY(-2000px)}to{-webkit-transform:translateY(0);transform:translateY(0)}}@keyframes slideInDown{0%{opacity:0;-webkit-transform:translateY(-2000px);transform:translateY(-2000px)}to{-webkit-transform:translateY(0);transform:translateY(0)}}.om-animation-slide-in-down{-webkit-animation-duration:1s;animation-duration:1s;-webkit-animation-name:slideInDown;animation-name:slideInDown}@-webkit-keyframes slideInLeft{0%{opacity:0;-webkit-transform:translateX(-2000px);transform:translateX(-2000px)}to{-webkit-transform:translateX(0);transform:translateX(0)}}@keyframes slideInLeft{0%{opacity:0;-webkit-transform:translateX(-2000px);transform:translateX(-2000px)}to{-webkit-transform:translateX(0);transform:translateX(0)}}.om-animation-slide-in-left{-webkit-animation-duration:1s;animation-duration:1s;-webkit-animation-name:slideInLeft;animation-name:slideInLeft}@-webkit-keyframes slideInRight{0%{opacity:0;-webkit-transform:translateX(2000px);transform:translateX(2000px)}to{-webkit-transform:translateX(0);transform:translateX(0)}}@keyframes slideInRight{0%{opacity:0;-webkit-transform:translateX(2000px);transform:translateX(2000px)}to{-webkit-transform:translateX(0);transform:translateX(0)}}.om-animation-slide-in-right{-webkit-animation-duration:1s;animation-duration:1s;-webkit-animation-name:slideInRight;animation-name:slideInRight}@-webkit-keyframes swing{20%{-webkit-transform:rotate(15deg);transform:rotate(15deg)}40%{-webkit-transform:rotate(-10deg);transform:rotate(-10deg)}60%{-webkit-transform:rotate(5deg);transform:rotate(5deg)}80%{-webkit-transform:rotate(-5deg);transform:rotate(-5deg)}to{-webkit-transform:rotate(0);transform:rotate(0)}}@keyframes swing{20%{-webkit-transform:rotate(15deg);transform:rotate(15deg)}40%{-webkit-transform:rotate(-10deg);transform:rotate(-10deg)}60%{-webkit-transform:rotate(5deg);transform:rotate(5deg)}80%{-webkit-transform:rotate(-5deg);transform:rotate(-5deg)}to{-webkit-transform:rotate(0);transform:rotate(0)}}.om-animation-swing{-webkit-animation-duration:1s;animation-duration:1s;-webkit-animation-name:swing;animation-name:swing}

```

```

orm:rotate(-10deg)}60%{-webkit-transform:rotate(5deg);transform:rotate(5deg)}80%{-we
bkit-transform:rotate(-5deg);transform:rotate(-5deg)}to{-webkit-transform:rotate(0deg);transform:rotate(0deg)}}@keyframes swing{20%{-webkit-transform:rotate(15deg);tran
sform:rotate(15deg)}40%{-webkit-transform:rotate(-10deg);transform:rotate(-10deg)}6
0%{-webkit-transform:rotate(5deg);transform:rotate(5deg)}80%{-webkit-transform:rotat
e(-5deg);transform:rotate(-5deg)}to{-webkit-transform:rotate(0deg);transform:rotate
(0deg)}}.om-animation-swing{-webkit-animation-duration:1s;animation-duration:1s;-web
kit-transform-origin:top center;transform-origin:top center;-webkit-animation-name:s
wing;animation-name:swing}@-webkit-keyframes tada{0%{-webkit-transform:scale(1);tran
sform:scale(1)}10%,20%{-webkit-transform:scale(.9) rotate(-3deg);transform:scale(.9)
rotate(-3deg)}30%,50%,70%,90%{-webkit-transform:scale(1.1) rotate(3deg);transform:sc
ale(1.1) rotate(3deg)}40%,60%,80%{-webkit-transform:scale(1.1) rotate(-3deg);transfo
rm:scale(1.1) rotate(-3deg)}to{-webkit-transform:scale(1) rotate(0);transform:scale
(1) rotate(0)}}@keyframes tada{0%{-webkit-transform:scale(1);transform:scale(1)}10%,
20%{-webkit-transform:scale(.9) rotate(-3deg);transform:scale(.9) rotate(-3deg)}30%,
50%,70%,90%{-webkit-transform:scale(1.1) rotate(3deg);transform:scale(1.1) rotate(3d
eg)}40%,60%,80%{-webkit-transform:scale(1.1) rotate(-3deg);transform:scale(1.1) rota
te(-3deg)}to{-webkit-transform:scale(1) rotate(0);transform:scale(1) rotate(0)}}.om-
animation-tada{-webkit-animation-duration:1s;animation-duration:1s;-webkit-animation
-name:tada;animation-name:tada}@-webkit-keyframes wobble{0%{-webkit-transform:transl
ateX(0);transform:translateX(0)}15%{-webkit-transform:translateX(-25%) rotate(-5deg);transform:translateX(-25%) rotate(-5deg)}30%{-webkit-transform:translateX(20%) ro
tate(3deg);transform:translateX(20%) rotate(3deg)}45%{-webkit-transform:translateX(-15%) rotate(-3deg);transform:translateX(-15%) rotate(-3deg)}60%{-webkit-transform:tr
anslateX(10%) rotate(2deg);transform:translateX(10%) rotate(2deg)}75%{-webkit-transf
orm:translateX(-5%) rotate(-1deg);transform:translateX(-5%) rotate(-1deg)}to{-webkit
-transform:translateX(0);transform:translateX(0)}}@keyframes wobble{0%{-webkit-trans
form:translateX(0);transform:translateX(0)}15%{-webkit-transform:translateX(-25%) ro
tate(-5deg);transform:translateX(-25%) rotate(-5deg)}30%{-webkit-transform:translate
X(20%) rotate(3deg);transform:translateX(20%) rotate(3deg)}45%{-webkit-transform:tra
nslateX(-15%) rotate(-3deg);transform:translateX(-15%) rotate(-3deg)}60%{-webkit-tra
nsform:translateX(10%) rotate(2deg);transform:translateX(10%) rotate(2deg)}75%{-webk
it-transform:translateX(-5%) rotate(-1deg);transform:translateX(-5%) rotate(-1deg)}t
o{-webkit-transform:translateX(0);transform:translateX(0)}}.om-animation-wobble{-web
kit-animation-duration:1s;animation-duration:1s;-webkit-animation-name:wobble;animat
ion-name:wobble}.om-content-lock{color:transparent!important;text-shadow:rgba(0,0,
0,.5) 0 0 10px;-webkit-user-select:none;-moz-user-select:none;-ms-user-select:none;u
ser-select:none;pointer-events:none;filter:url("data:image/svg+xml;utf9,<svg%20versi
on='1.1'%20xmlns='http://www.w3.org/2000/svg'><filter%20id='blur'><feGaussianBlur%20
stdDeviation='10'%20/></filter></svg>#blur");-webkit-filter:blur(10px);-ms-filter:bl
ur(10px);-o-filter:blur(10px);filter:blur(10px)}html.om-mobile-position,html.om-mobi
le-position body{position:fixed!important}html.om-ios-form,html.om-ios-form body{-we
bkit-transform:translateZ(0)!important;transform:translateZ(0)!important;-webkit-ove
rflow-scrolling:touch!important;height:100%!important;overflow:auto!important}html.o
m-position-popup body{overflow:hidden!important}html.om-position-floating-top{transi
tion:padding-top .5s ease!important}html.om-position-floating-bottom{transition:padd
ing-bottom .5s ease!important}html.om-reset-dimensions{height:100%!important;width:1
00%!important}.om-verification-confirmation{font-family:Lato,Arial,Helvetica,sans-se
rif;position:fixed;border-radius:10px;bottom:20px;left:20px;padding:10px 20px;opacit
y:0;transition:opacity .3s ease-in;background:#85bf31;color:#fff;font-size:18px;font
-weight:700;z-index:9999}</style><link rel="preload" href="./GameStop Revenue 2006-2
020 _ GME _ MacroTrends_files/f.txt" as="script"><script type="text/javascript" src
="./GameStop Revenue 2006-2020 _ GME _ MacroTrends_files/f.txt"></script><script src
="./GameStop Revenue 2006-2020 _ GME _ MacroTrends_files/pubads_impl_2020080501.js.d
ownload" async=""></script></head>
<body class="fuelux" data-new-gr-c-s-check-loaded="14.1050.0" data-gr-ext-in

```

```

stalled=""><!-- BEGIN WAYBACK TOOLBAR INSERT -->
<style type="text/css">
body {
    margin-top:0 !important;
    padding-top:0 !important;
    /*min-width:800px !important;*/
}
</style>
<script>__wm.rw(0);</script>
<div id="wm-ipp-base" lang="en" style="display: block; direction: ltr;">
</div><div id="wm-ipp-print">The Wayback Machine - https://web.archive.org/web/20200
814131437/https://www.macrotrends.net/stocks/charts/GME/gamestop/revenue</div>
<script type="text/javascript">
__wm.bt(675,27,25,2,"web","https://www.macrotrends.net/stocks/charts/GME/gamestop/re
venue","20200814131437",1996,"/_static/",[ "_static/css/banner-styles.css?v=fantwOh
2","/_static/css/iconochive.css?v=qtvMKcIJ"], false);
__wm.rw(1);
</script>
<!-- END WAYBACK TOOLBAR INSERT -->
    <!--[if lt IE 7]>
        <p class="browsehappy">You are using an <strong>outdated</strong> browse
r. Please <a href="https://browsehappy.com/">upgrade your browser</a> to improve you
r experience.</p>
    <![endif]-->

<div class="header_content_container container-fluid">

<div class="header_parent_container">

<div class="header_container">

    <div class="header_logo col-xs-2">
        <a class="logo" href="https://web.archive.org/web/20200814131437/htt
ps://www.macrotrends.net/" title="MacroTrends Home Page"></a>
    </div>

    <div class="col-xs-1 pull-right" style="padding-top:8px; margin-right:10p
x; margin-left:0px; padding-left:0px;">

    </div>

    <div class="col-xs-5 pull-right" style="padding-top:8px;">
<form>
    <div class="typeahead__container" style="z-index: 1041; position: relativ
e;">
        <div class="typeahead__field">

            <span class="typeahead__query">
                <span class="typeahead__cancel-button">Ã&#246;</span><input class="js-typ
eahead" name="q" type="search" placeholder="Search over 200,000 charts..." autofocus

```

```

="" autocomplete="off">
    </span>
    <span class="typeahead__button">
        <button type="submit">
            <span class="typeahead__search-icon"></span>
        </button>
    </span>

</div>

<div class="typeahead__result"></div></div><div class="typeahead__backdrop"
style="opacity: 0.6; position: fixed; inset: 0px; z-index: 1040; background-color: r
gb(255, 255, 255);"></div>
</form>

</div>

</div>

</div>

<div class="menu_parent_container">

<div class="menu_container">

    <a href="https://web.archive.org/web/20200814131437/https://www.macrotrends.
net/stocks/stock-screener"><div class="menu_item">Stock Screener</div></a>
    <a href="https://web.archive.org/web/20200814131437/https://www.macrotrends.
net/stocks/research"><div class="menu_item">Stock Research</div></a>
    <a href="https://web.archive.org/web/20200814131437/https://www.macrotrends.
net/charts/stock-indexes"><div class="menu_item">Market Indexes</div></a>
    <a href="https://web.archive.org/web/20200814131437/https://www.macrotrends.
net/charts/precious-metals"><div class="menu_item">Precious Metals</div></a>
    <a href="https://web.archive.org/web/20200814131437/https://www.macrotrends.
net/charts/energy"><div class="menu_item">Energy</div></a>
    <a href="https://web.archive.org/web/20200814131437/https://www.macrotrends.
net/charts/commodities"><div class="menu_item">Commodities</div></a>
    <a href="https://web.archive.org/web/20200814131437/https://www.macrotrends.
net/charts/exchange-rates"><div class="menu_item">Exchange Rates</div></a>
    <a href="https://web.archive.org/web/20200814131437/https://www.macrotrends.
net/charts/interest-rates"><div class="menu_item">Interest Rates</div></a>
    <a href="https://web.archive.org/web/20200814131437/https://www.macrotrends.
net/futures"><div class="menu_item">Futures</div></a>
    <a href="https://web.archive.org/web/20200814131437/https://www.macrotrends.
net/charts/economy"><div class="menu_item">Economy</div></a>
    <a href="https://web.archive.org/web/20200814131437/https://www.macrotrends.
net/countries/topic-overview"><div class="menu_item">Global Metrics</div></a>

</div>

</div>

</div>

```

```

<div id="main_content_container" class="main_content_container container-fluid">

    <div id="ic_leaderboard" class="adx_top_ad col-xs-12" style="margin: 20px 20px 30px 20px; min-height:265px; text-align:center;">

        <!--Smartad # 4058: Macrotrends - 970x250 Image - Placement 2-->
        <iframe id="dianomi_leaderboard" width="970" height="250" scrolling="NO" src="./GameStop Revenue 2006-2020 _ GME _ MacroTrends_files/smartads.html" style="height: 250px; border: none; overflow: hidden;"></iframe>

    </div>

    <div style="margin:20px;">

        <h2 style="margin-left:180px; font-weight:600; color:#444;">GameStop Revenue 2006-2020 | GME</h2>

    </div>

    <div class="sub_main_content_container">

        <div id="left_sidebar">

            <div id="sticky_ad_left">

                <div id="ic_160_600">

                </div>

            </div>

        </div>

        <div id="main_content">

            <div class="navigation_tabs" style="margin-bottom:20px;">

                <ul class="nav nav-tabs" id="myTabs" style="font-size:15px;">

                    <li><a href="https://web.archive.org/web/20200814131437/https://www.macrotrends.net/stocks/charts/GME/gamestop/stock-price-history">Prices</a></li>

```

Financials

<li class="active">Revenue & Profit

Assets & Liabilities

Margins

Price Ratios

Other Ratios

Other Metrics

```
</ul>
```

```
<ul class="nav nav-tabs" id="myTabs" style="font-size:15px;">
```

```
<li class="active"><a href="https://web.archive.org/web/20200814131437/https://www.macrotrends.net/stocks/charts/GME/gamestop/revenue">Revenue</a></li>
```

```
<li><a href="https://web.archive.org/web/20200814131437/https://www.macrotrends.net/stocks/charts/GME/gamestop/gross-profit">Gross Profit</a></li>
```

```
<li><a href="https://web.archive.org/web/20200814131437/https://www.macrotrends.net/stocks/charts/GME/gamestop/operating-income">Operating Income</a></li>
```

```
<li><a href="https://web.archive.org/web/20200814131437/https://www.macrotrends.net/stocks/charts/GME/gamestop/ebitda">EBITDA</a></li>
```

```
<li><a href="https://web.archive.org/web/20200814131437/https://www.macrotrends.net/stocks/charts/GME/gamestop/net-income">Net Income</a></li>
```

```
<li><a href="https://web.archive.org/web/20200814131437/https://www.macrotrends.net/stocks/charts/GME/gamestop/eps-earnings-per-share-diluted">EPS</a></li>
```

```

        <li><a href="https://web.archive.org/web/20200814131
437/https://www.macrotrends.net/stocks/charts/GME/gamestop/shares-outstanding">Share
s Outstanding</a></li>

```

```

    </ul>

```

```

</div>

```

```

        <div style="background-color:#fff; margin: 0px 0px 20px 0px;
padding:20px 30px; border:1px solid #dfdfdf;">

```

```

            <span style="color:#444; line-height: 1.8;">GameStop
revenue from 2006 to 2020. Revenue can be defined as the amount of money a company r
eceives from its customers in exchange for the sales of goods or services. Revenue
is the top line item on an income statement from which all costs and expenses are su
btracted to arrive at net income.</span>

```

```

        </div>

```

```

        <div style="background-color:#fff; margin: 30px 0px 30px 0p
x; text-align:center; min-height:90px;">

```

```

            <div id="ic_728_90" style="margin:10px 20px;">

```

```

            </div>

```

```

        </div>

```

```

        <div class="ticker_search_box" style="text-align:center;">

```

```

            <div style="width:400px; margin-left:20px; border-bottom:none;">

```

```

        <script type="text/javascript">
            $(document).ready(function () {

```

```

                                var url = "https://web.archive.org/web/20200
814131437/https://www.macrotrends.net/assets/php/ticker_search_list.php";

```

```

                // prepare the data

```



```

var source =
{
    datatype: "json",
    datafields: [
        { name: 'n' },
        { name: 's' }
    ],
    url: url
};
var dataAdapter = new $.jqx.dataAdapter(source);
// Create a jqxInput
$("#jqxInput").jqxInput({ source: dataAdapter, minLength: 1, placeholder: "Search for ticker or company name...", items: 20, searchMode: 'containsignorecase', displayMember: "n", valueMember: "s", width: '100%', height: 22, theme: 'bootstrap' });

$("#jqxInput").on('select', function (event) {
    if (event.args) {
        var item = event.args.item;

        //Have to split the ticker and slug
        back out since jqxinput only seems to allow one data value
        var itemArray = item.value.split
        ("\\/");

        var ticker = itemArray[0];
        var slug = itemArray[1];

        if (item) {

            window.location = "https://web.archive.org/web/20200814131437/https://www.macrotrends.net/stocks/chart
s/" + ticker + "/" + slug + "/revenue";

        }
    }
});
</script>
<input id="jqxInput" role="textbox" aria-autocomplete="both" aria-disabled
="false" aria-readonly="false" aria-multiline="false" class="jqx-widget-content jqx-
widget-content-bootstrap jqx-input jqx-input-bootstrap jqx-widget jqx-widget-bootstr
ap jqx-rc-all jqx-rc-all-bootstrap" placeholder="Search for ticker or company nam
e..." style="width: 100%; height: 22px;">

</div>

<div style="width:280px; margin-top: -32px; margin-left:80px; border
-bottom:none; float:right;">

<button id="compareStocks" style="margin-right:15px;" class="chart_buttons btn btn-s
uccess btn-sm"><span class="glyphicon glyphicon-stats"></span>&nbsp;&nbsp;&nbsp;<strong>Co
mpare GME With Other Stocks</strong></button>&nbsp;&nbsp;&nbsp;

</div>

</div>

```

```

<div style="height:690px; background-color:#fff; border:1px solid #d
fdfdf;">

<iframe id="chart_iframe" title="Interactive chart: GameStop Revenue 2006-2020 | GM
E" valign="middle" margin="0px" width="800" height="680" marginheight="0" marginwidt
h="0" frameborder="0" vspace="0" hspace="0" scrolling="NO" src="./GameStop Revenue 2
006-2020 _ GME _ MacroTrends_files/fundamental_iframe.html"></iframe>

</div>

<div style="background-color:#fff; margin: 30px 0px; padding:10px 30
px; border:1px solid #dfdfdf;">

    <iframe id="dianomi_below_chart" valign="middle" width="10
0%" height="300" marginheight="0" marginwidth="0" frameborder="0" vspace="0" hspace
="0" scrolling="NO" src="./GameStop Revenue 2006-2020 _ GME _ MacroTrends_files/smar
tads(1).html"></iframe>

</div>

<div id="style-1" style="background-color:#fff; height:510p
x; overflow:auto; margin: 30px 0px 30px 0px; padding:0px 30px 20px 0px; border:1px s
olid #dfdfdf;">

    <div class="col-xs-6">

        <table class="historical_data_table table">
        <thead>
        <tr>
            <th colspan="2" style="text-align:center">Ga
meStop Annual Revenue<br><span style="font-size:14px;">(Millions of US $)</span></th
>
            </tr>
        </thead>
        <tbody>

            <tr>
                <td style="text-align:center">2020</td>

                <td style="text-align:center">$6,466</td>

```

[illegible]

\$9,296	
	2014
\$9,040	
	2013
\$8,887	
	2012
\$9,551	
	2011
\$9,474	

	<td style="text-align:center">2010</td>
	<td
style="text-align:center">\$9,078</td>	
</tr>	
<tr>	
	<td style="text-align:center">2009</td>
	<td
style="text-align:center">\$8,806</td>	
</tr>	
<tr>	
	<td style="text-align:center">2008</td>
	<td
style="text-align:center">\$7,094</td>	
</tr>	
<tr>	
	<td style="text-align:center">2007</td>
	<td
style="text-align:center">\$5,319</td>	
</tr>	
<tr>	
	<td style="text-align:center">2006</td>
	<td
style="text-align:center">\$3,092</td>	

```

        </tr>

        <tr>
            <td style="text-align:center">2005</td>

            <td style="text-align:center">$1,843</td>
        </tr>

    </tbody>
</table>

</div>

<div class="col-xs-6">

    <table class="historical_data_table table">
    <thead>
        <tr>
            <th colspan="2" style="text-align:center">GameStop Quarterly Revenue<br><span style="font-size:14px;">(Millions of US $)</span>
        </th>
        </tr>
    </thead>
    <tbody>

        <tr>
            <td style="text-align:center">2020-04-30</td>

            <td style="text-align:center">$1,021
        </td>

        </tr>

        <tr>
            <td style="text-align:center">2020-01-31</td>

```

	<td style="text-align:center">\$2,194
</td>	
	</tr>
<tr>	<td style="text-align:center">2019-10-31</td
>	
	<td style="text-align:center">\$1,439
</td>	
	</tr>
<tr>	<td style="text-align:center">2019-07-31</td
>	
	<td style="text-align:center">\$1,286
</td>	
	</tr>
<tr>	<td style="text-align:center">2019-04-30</td
>	
	<td style="text-align:center">\$1,548
</td>	
	</tr>

```
<tr>
  <td style="text-align:center">2019-01-31</td>

  <td style="text-align:center">$3,063

</td>

</tr>

<tr>
  <td style="text-align:center">2018-10-31</td>

  <td style="text-align:center">$1,935

</td>

</tr>

<tr>
  <td style="text-align:center">2018-07-31</td>

  <td style="text-align:center">$1,501

</td>

</tr>

<tr>
  <td style="text-align:center">2018-04-30</td>
```


	<td style="text-align:center">\$1,786
</td>	
	</tr>
<tr>	<td style="text-align:center">2018-01-31</td
>	
	<td style="text-align:center">\$2,825
</td>	
	</tr>
<tr>	<td style="text-align:center">2017-10-31</td
>	
	<td style="text-align:center">\$1,989
</td>	
	</tr>
<tr>	<td style="text-align:center">2017-07-31</td
>	
	<td style="text-align:center">\$1,688
</td>	
	</tr>

```
<tr>
  <td style="text-align:center">2017-04-30</td
>

  <td style="text-align:center">$2,046
</td>

</tr>

<tr>
  <td style="text-align:center">2017-01-31</td
>

  <td style="text-align:center">$2,403
</td>

</tr>

<tr>
  <td style="text-align:center">2016-10-31</td
>

  <td style="text-align:center">$1,959
</td>

</tr>

<tr>
  <td style="text-align:center">2016-07-31</td
>
```

	<td style="text-align:center">\$1,632
</td>	
	</tr>
<tr>	<td style="text-align:center">2016-04-30</td
>	
	<td style="text-align:center">\$1,972
</td>	
	</tr>
<tr>	<td style="text-align:center">2016-01-31</td
>	
	<td style="text-align:center">\$3,525
</td>	
	</tr>
<tr>	<td style="text-align:center">2015-10-31</td
>	
	<td style="text-align:center">\$2,016
</td>	
	</tr>

```
<tr>
  <td style="text-align:center">2015-07-31</td>

  <td style="text-align:center">$1,762
</td>

</tr>

<tr>
  <td style="text-align:center">2015-04-30</td>

  <td style="text-align:center">$2,061
</td>

</tr>

<tr>
  <td style="text-align:center">2015-01-31</td>

  <td style="text-align:center">$3,476
</td>

</tr>

<tr>
  <td style="text-align:center">2014-10-31</td>
>
```

	<td style="text-align:center">\$2,092
</td>	
	</tr>
<tr>	<td style="text-align:center">2014-07-31</td
>	
	<td style="text-align:center">\$1,731
</td>	
	</tr>
<tr>	<td style="text-align:center">2014-04-30</td
>	
	<td style="text-align:center">\$1,996
</td>	
	</tr>
<tr>	<td style="text-align:center">2014-01-31</td
>	
	<td style="text-align:center">\$3,684
</td>	
	</tr>

```
<tr>
  <td style="text-align:center">2013-10-31</td
>

  <td style="text-align:center">$2,107
</td>

</tr>

<tr>
  <td style="text-align:center">2013-07-31</td
>

  <td style="text-align:center">$1,384
</td>

</tr>

<tr>
  <td style="text-align:center">2013-04-30</td
>

  <td style="text-align:center">$1,865
</td>

</tr>

<tr>
  <td style="text-align:center">2013-01-31</td
>
```

	<td style="text-align:center">\$3,562
</td>	
	</tr>
<tr>	<td style="text-align:center">2012-10-31</td
>	
	<td style="text-align:center">\$1,773
</td>	
	</tr>
<tr>	<td style="text-align:center">2012-07-31</td
>	
	<td style="text-align:center">\$1,550
</td>	
	</tr>
<tr>	<td style="text-align:center">2012-04-30</td
>	
	<td style="text-align:center">\$2,002
</td>	
	</tr>

```
<tr>
  <td style="text-align:center">2012-01-31</td>

  <td style="text-align:center">$3,579

</td>

</tr>

<tr>
  <td style="text-align:center">2011-10-31</td>

  <td style="text-align:center">$1,947

</td>

</tr>

<tr>
  <td style="text-align:center">2011-07-31</td>

  <td style="text-align:center">$1,744

</td>

</tr>

<tr>
  <td style="text-align:center">2011-04-30</td>
```


	<td style="text-align:center">\$2,281
</td>	
	</tr>
<tr>	<td style="text-align:center">2011-01-31</td
>	
	<td style="text-align:center">\$3,693
</td>	
	</tr>
<tr>	<td style="text-align:center">2010-10-31</td
>	
	<td style="text-align:center">\$1,899
</td>	
	</tr>
<tr>	<td style="text-align:center">2010-07-31</td
>	
	<td style="text-align:center">\$1,799
</td>	
	</tr>

```
<tr>
  <td style="text-align:center">2010-04-30</td
>

  <td style="text-align:center">$2,083
</td>

</tr>

<tr>
  <td style="text-align:center">2010-01-31</td
>

  <td style="text-align:center">$3,524
</td>

</tr>

<tr>
  <td style="text-align:center">2009-10-31</td
>

  <td style="text-align:center">$1,835
</td>

</tr>

<tr>
  <td style="text-align:center">2009-07-31</td
>
```

	<td style="text-align:center">\$1,739
</td>	
	</tr>
<tr>	<td style="text-align:center">2009-04-30</td
>	
	<td style="text-align:center">\$1,981
</td>	
	</tr>
<tr>	<td style="text-align:center">2009-01-31</td
>	
	<td style="text-align:center">\$3,492
</td>	
	</tr>
<tr>	<td style="text-align:center">2008-10-31</td
>	
	<td style="text-align:center">\$1,696
</td>	
	</tr>

```
<tr>
  <td style="text-align:center">2008-07-31</td
>

  <td style="text-align:center">$1,804
</td>

</tr>

<tr>
  <td style="text-align:center">2008-04-30</td
>

  <td style="text-align:center">$1,814
</td>

</tr>

<tr>
  <td style="text-align:center">2008-01-31</td
>

  <td style="text-align:center">$2,866
</td>

</tr>

<tr>
  <td style="text-align:center">2007-10-31</td
>
```

	<td style="text-align:center">\$1,611
</td>	
	</tr>
<tr>	<td style="text-align:center">2007-07-31</td
>	
	<td style="text-align:center">\$1,338
</td>	
	</tr>
<tr>	<td style="text-align:center">2007-04-30</td
>	
	<td style="text-align:center">\$1,279
</td>	
	</tr>
<tr>	<td style="text-align:center">2007-01-31</td
>	
	<td style="text-align:center">\$2,304
</td>	
	</tr>

```
<tr>
  <td style="text-align:center">2006-10-31</td
>

  <td style="text-align:center">$1,012
</td>

</tr>

<tr>
  <td style="text-align:center">2006-07-31</td
>

  <td style="text-align:center">$963</
td>

</tr>

<tr>
  <td style="text-align:center">2006-04-30</td
>

  <td style="text-align:center">$1,040
</td>

</tr>

<tr>
  <td style="text-align:center">2006-01-31</td
>
```

```
</td>                <td style="text-align:center">$1,667

</tr>

<tr>
    <td style="text-align:center">2005-10-31</td>
    <td style="text-align:center">$534</td>
    <td style="text-align:center">2005-07-31</td>
    <td style="text-align:center">$416</td>
    <td style="text-align:center">2005-04-30</td>
    <td style="text-align:center">$475</td>
</tr>
```

```

        <tr>
            <td style="text-align:center">2005-01-31</td>
        >

            <td style="text-align:center">$709</td>
        </tr>
    </tbody>
</table>
</div>
</div>

```

```

<div style="background-color:#fff; margin: 0px 0px 20px 0px; padding: 5px 50px 5px 10px; border:1px solid #dfdfdf;">

    <table class="historical_data_table table">
        <thead>
            <tr>
                <th style="text-align:center">Sector</th>
                <th style="text-align:center">Industry</th>
                <th style="text-align:center">Market Cap</th>
                <th style="text-align:center">Revenue</th>
            </tr>
        </thead>
        <tbody>
            <tr>
                <td style="text-align:center"><a href="http://web.archive.org/web/20200814131437/https://www.macrotrends.net/stocks/sector/3/retail-wholesale">Retail/Wholesale</a></td>
                <td style="text-align:center"><a href="http://web.archive.org/web/20200814131437/https://www.macrotrends.net/stocks/industry/156/">Retail - Consumer Electronics</a></td>
                <td style="text-align:center">$0.293B</td>
                <td style="text-align:center">$6.466B</td>
            </tr>
            <tr>
                <td colspan="4">
                    <span>GameStop Corp. is the world's largest video game and entertainment software retailer. The company operates 4,816 r

```


etail stores across the United States and in fifteen countries worldwide. The company also operates two e-commerce sites, GameStop.com and EBgames.com, and publishes Game Informer? magazine, a leading multi-platform video game publication. GameStop Corp. sells new and used video game software, hardware and accessories for next generation video game systems from Sony, Nintendo, and Microsoft. In addition, the company sells PC entertainment software, related accessories and other merchandise.

```

        </td>
      </tr>
    </tbody>
  </table>
</div>

```

```

<div style="background-color:#fff; margin: 20px 0px 30px 0px; padding: 5px 50px 5px 10px; border:1px solid #dfdfdf;">

```

```

        <table class="historical_data_table table">
        <thead>
          <tr>
            <th style="text-align:center; width:40%;">Stock Name</th>
            <th style="text-align:center; width:20%;">Country</th>
            <th style="text-align:center; width:20%;">Market Cap</th>
            <th style="text-align:center; width:20%;">PE Ratio</th>
          </tr>
        </thead>
        <tbody>

          <tr>
            <td style="text-align:left"><a href="https://web.archive.org/web/20200814131437/https://www.macrotrends.net/stocks/charts/BBY/best-buy/revenue">Best Buy (BBY)</a></td>
            <td style="text-align:center">United States</td>
            <td style="text-align:center">$27.033B</td>
            <td style="text-align:center">18.16</td>
          </tr>

          <tr>
            <td style="text-align:left"><a href="https://web.archive.org/web/20200814131437/https://www.macrotrends.net/stocks/charts/AAN/aarons,-/revenue">Aaron's, (AAN)</a></td>
            <td style="text-align:center">United States</td>
            <td style="text-align:center">$3.975B</td>
            <td style="text-align:center">15.14</td>
          </tr>

```

```
<tr>
    <td style="text-align:left"><a href="http
s://web.archive.org/web/20200814131437/https://www.macrotrends.net/stocks/charts/GME
LY/gome-retail-holdings/revenue">GOME Retail Holdings (GMELY)</a></td>
    <td style="text-align:center">China</td>
    <td style="text-align:center">$1.684B</td>
    <td style="text-align:center">0.00</td>
</tr>
```

```
<tr>
    <td style="text-align:left"><a href="http
s://web.archive.org/web/20200814131437/https://www.macrotrends.net/stocks/charts/SY
X/systemax/revenue">Systemax (SYX)</a></td>
    <td style="text-align:center">United States
</td>
    <td style="text-align:center">$0.873B</td>
    <td style="text-align:center">18.34</td>
</tr>
```

```
<tr>
    <td style="text-align:left"><a href="http
s://web.archive.org/web/20200814131437/https://www.macrotrends.net/stocks/charts/CON
N/conns/revenue">Conn's (CONN)</a></td>
    <td style="text-align:center">United States
</td>
    <td style="text-align:center">$0.325B</td>
    <td style="text-align:center">0.00</td>
</tr>
```

```
<tr>
    <td style="text-align:left"><a href="http
s://web.archive.org/web/20200814131437/https://www.macrotrends.net/stocks/charts/TAI
T/taitron-components/revenue">Taitron Components (TAIT)</a></td>
    <td style="text-align:center">United States
</td>
    <td style="text-align:center">$0.016B</td>
    <td style="text-align:center">10.50</td>
</tr>
```

```
</tbody>
</table>
```

```
</div>
```

```
</div>
```

```

<div id="right_sidebar" "">

    <!--<a href="/stocks/stock-screener" style="text-decoration:none; color: #fff; ">
        <div style="margin:0px; padding: 20px; width:300px; background-color: #01579b; min-height:150px; text-align:center;">

            <h2 style="font-weight:600;">Try our
new<br />stock screener!</h2></a>

        </div>
    </a-->

    <!--<div style="margin-top:0px; min-height:250px;">

        <script src="//ads.investingchannel.com/adtags/MacroTrends/fundamentalanalysis/300x600.js?zhpos=300_2&multi_size=false" type='text/javascript' charset='utf-8'></script>

    </div-->

</div>

<div style="margin-top:0px; min-height:250px;">

    <div id="ic_300_250">

    </div>

</div>

<div id="sticky_ad_right">

    <div style="margin-top:30px; min-height:250px;">

        <div id="ic_300_600">

        </div>

    </div>

</div>

```

[illegible]

```

<tr>
<td><a>GameStop Revenue 2006-2020 | GME</a></td>
<td><input type="text" class="modal_link" size="60" value="&lt;a href=&#39;https://w
ww.macrotrends.net/stocks/charts/GME/gamestop/revenue&#39;&gt;GameStop Revenue 2006-
2020 | GME&lt;/a&gt;"></td>
</tr>
<tr>
<td><a>Macrotrends</a></td>
<td><input type="text" class="modal_link" size="60" value="&lt;a href=&#39;https://w
ww.macrotrends.net/stocks/charts/GME/gamestop/revenue&#39;&gt;Macrotrends&lt;/a&g
t;"></td>
</tr>
<tr>
<td><a>Source</a></td>
<td><input type="text" class="modal_link" size="60" value="&lt;a href=&#39;https://w
ww.macrotrends.net/stocks/charts/GME/gamestop/revenue&#39;&gt;Source&lt;/a&gt;"></td>
>
</tr>

```

```

</tbody>
</table>

```

```

<br>

```

```

<p style="text-align:center">Your image export is now complete. Please check your d
ownload folder. </p>

```

```

</div>
<div class="modal-footer">
<button type="button" class="btn btn-primary" data-dismiss="modal">Close Win
dow</button>
</div>
</div>
</div>
</div>

```

```

<div class="modal" id="smallWidthModal2" tabindex="-1" role="dialog" aria-labelledby=
="exampleModalLabel" aria-hidden="true">
<div class="modal-dialog modal-lg">
<div class="modal-content">
<div class="modal-body">

<div class="modal_title"><h2><strong>We Need Your Support!</strong>
</h2></div>

```

```

<p>Backlinks from other websites are the lifeblood of our site and a
primary source of new traffic.</p><p>

```

```

</p><p>If you use our datasets on your site or blog, we ask that you provide attribu
tion via a "dofollow" link back to this page. We have provided a few examples below
that you can copy and paste to your site:</p>

```

```

<br>

```

```

<table class="table">
<thead>
<tr>
<th>Link Preview</th>
<th>HTML Code (Click to Copy)</th>
</tr>
</thead>
<tbody>
<tr>
<td><a>GameStop Revenue 2006-2020 | GME</a></td>
<td><input type="text" class="modal_link" size="50" value="&lt;a href=&#39;https://w
ww.macrotrends.net/stocks/charts/GME/gamestop/revenue&#39;&gt;GameStop Revenue 2006-
2020 | GME&lt;/a&gt;"></td>
</tr>
<tr>
<td><a>Macrotrends</a></td>
<td><input type="text" class="modal_link" size="50" value="&lt;a href=&#39;https://w
ww.macrotrends.net/stocks/charts/GME/gamestop/revenue&#39;&gt;Macrotrends&lt;/a&g
t;"></td>
</tr>
<tr>
<td><a>Source</a></td>
<td><input type="text" class="modal_link" size="50" value="&lt;a href=&#39;https://w
ww.macrotrends.net/stocks/charts/GME/gamestop/revenue&#39;&gt;Source&lt;/a&gt;"></td>
</tr>

```

```

</tbody>
</table>

```

```

<br>

```

```

<p style="text-align:center">Your data export is now complete. Please check your do
wnload folder. </p>

```

```

</div>
<div class="modal-footer">
<button type="button" class="btn btn-primary" data-dismiss="modal">Close Win
dow</button>
</div>
</div>
</div>
</div>

```

```

<script type="text/javascript">
$.typeahead({
  input: '.js-typeahead',
  minLength: 1,
  filter: false, //Disables typahead filter to just show everything i
n the results from the database
  debug: false,
  highlight: true,

```

```

        maxItem: 10,
        dynamic: true,
        delay: 200,
        searchOnFocus: true,
        backdrop: {
            "background-color": "#fff"
        },
        href: "{{url}}",
        emptyTemplate: "no result for {{query}}",
        display: ["name"],
        source: {
            users: {
                ajax: {
                    url: '/assets/php/all_pages_query.php',
                    data: {
                        q: '{{query}}'
                    }
                }
            }
        }
    });
</script>

<script>

$(document).ready(function() {

    // Selects all of the text in the chart export window when clicked
    $(".modal_link").focus(function() {
        var $this = $(this);
        $this.select();

        // Work around Chrome's little problem
        $this.mouseup(function() {
            // Prevent further mouseup intervention
            $this.unbind("mouseup");
            return false;
        });
    });

    $('[data-toggle="tooltip"]').tooltip();

    $('.statement_type_select').select2({

        theme: "classic",
        minimumResultsForSearch: 20

    });

    $('.frequency_select').select2({

        theme: "classic",
        minimumResultsForSearch: 20
    });

```

```

    });

});

$( "#compareStocks" ).click(function() {

    window.location.href = '/stocks/stock-comparison?s=revenue&axis=single&comp=GME';

});

$( "#chartExport" ).click(function() {

    window.$('#smallWidthModal1').modal();

    //Turn off scroll bar for image export
    chart.chartScrollbarSettings.enabled = false;
    chart.validateNow();

    chart.export.capture({},function() {
        this.toPNG({},function(data) {
            // Download the image to the browser
            this.download( data, "image/png", "GME-revenue-2020-08-14-macrorends.png" );

        });

        //Turn scroll bar back on again
        chart.chartScrollbarSettings.enabled = true;
        chart.validateNow();

    });

});

$( ".statement_type_select" ).change(function() {

    window.location.href = 'https://web.archive.org/web/20200814131437/https://testing.macrorends.net/assets/php/income_statement_testing.php?t=TAIT&type=' + this.value + '&freq=Q';

});

$( ".frequency_select" ).change(function() {

    window.location.href = '/assets/php/new_chart_page.php?t=TAIT&type=revenue&freq=' + this.value;

});

</script>

```



```

<!--<div class="modal" id="contribute_modal" tabindex="-1" role="dialog" aria-labelle
edby="exampleModallabel" aria-hidden="false">
  <div class="modal-dialog modal-lg">
    <div class="modal-content">
      <div class="modal-body" style="margin:20px 40px 20px 40px; text-align:left;font
t-size:18px;">

<div class="row">

<div class="col-xs-6">

<script src="https://donorbox.org/widget.js" paypalExpress="true"></script><iframe s
rc="https://donorbox.org/embed/macrotrends-donations?hide_donation_meter=true" heigh
t="685px" width="100%" style="max-width:500px; min-width:310px; max-height:none!impo
rtant" seamless="seamless" name="donorbox" frameborder="0" scrolling="no" allowpayme
ntrequest></iframe>

</div>

<div class="col-xs-6">

      <div class="modal_title"><h1><strong>We Need Your Support!</strong>
</h1></div>

      <p><strong>Macrotrends has been subscription-free since 2010 and we
want to keep it that way.</strong></p>

<p>Our goal has always been to serve as an easily accessible, high quality source of
investment research for both professionals and amateurs alike.</p>

<p>Any amount that you can contribute will help ensure we can keep the site complete
ly free for many years to come.</p>

<p style="margin-top:20px;">Regards,</p>
<p>The Macrotrends Team</p>

</div>

</div>

</div>

      <div class="modal-footer" style="text-align:center;">
        <button type="button" class="btn btn-success" data-dismiss="modal">Maybe Nex
t Time...</button>
      </div>
    </div>
  </div>
</div>

<script src="/ads.js" type="text/javascript"></script>

<script>

```

```

$(document).ready(function() {

    var botPattern = "(googlebot|/|Googlebot-Mobile|Googlebot-Image|Google favi  

on|Mediapartners-Google|bingbot|slurp|java|wget|curl|Commons-HttpClient|Python-urlli  

b|libwww|httpunit|nutch|phpcraw|msnbot|jyxobot|FAST-WebCrawler|FAST Enterprise Crawl  

er|biglotron|teoma|convera|seekbot|gigablast|exabot|ngbot|ia_archiver|GingerCrawler  

|webmon |httrack|webcrawler|grub.org|UsineNouvelleCrawler|antibot|netresearchserver|  

speedy|fluffy|bibnum.bnf|findlink|msrbot|panscient|yacybot|AISearchBot|IOI|ips-agent  

|tagoobot|MJ12bot|dotbot|woriobot|yanga|buzzbot|mlbot|yandexbot|purebot|Linguee Bot|  

Voyager|CyberPatrol|voilabot|baiduspider|citeseeerxbot|spbot|twengabot|postrank|turni  

tinbot|scribobot|page2rss|sitebot|linkdex|Adidxbot|blekkobot|ezooms|dotbot|Mail.RU_B  

ot|discobot|heritrix|findthatfile|europarchive.org|NerdByNature.Bot|sistrix crawler|  

ahrefsbot|Aboundex|domaincrawler|wbsearchbot|summify|ccbot|edisterbot|seznambot|ec2l  

inkfinder|gslfbot|aihitbot|intelium_bot|facebookexternalhit|yeti|RetrevoPageAnalyzer  

|lb-spider|sogou|lssbot|careerbot|wotbox|wocbot|ichiro|DuckDuckBot|lssrocketcrawler|  

drupact|webcompanycrawler|acoonbot|openindexspider|gnam gnam spider|web-archive-net.  

com.bot|backlinkcrawler|coccoc|integromedb|content crawler spider|toplistbot|seokick  

s-robot|it2media-domain-crawler|ip-web-crawler.com|siteexplorer.info|elisabot|proxim  

ic|changedetection|blexbot|arabot|WeSEE:Search|niki-bot|CrystalSemanticsBot|rogerbot  

|360Spider|psbot|InterfaxScanBot|Lipperhey SEO Service|CC Metadata Scaper|g00g1e.net  

|GrapeshotCrawler|urlappendbot|brainobot|fr-crawler|binlar|SimpleCrawler|Livelapbot|  

Twitterbot|cXensebot|smtbot|bnf.fr_bot|A6-Indexer|ADmantX|Facebot|Twitterbot|OrangeB  

ot|memorybot|AdvBot|MegaIndex|SemanticScholarBot|ltx71|nerdybot|xovibot|BUbiNG|Qwant  

ify|archive.org_bot|Applebot|TweetmemeBot|crawler4j|findxbot|SemrushBot|yoozBot|lipp  

erhey|y!j-asr|Domain Re-Animator Bot|AddThis)";

    var re = new RegExp(botPattern, 'i');

    if (re.test(navigator.userAgent)) {

    } else {

        //Check to see whether they are running an ad blocker
        if(document.getElementById('12mORwMnaEkJXlXz')){
            var ad_blocker = 'N';
        } else {
            var ad_blocker = 'Y';
        }

        $.post('https://api.ipstack.com/check?access_key=14fe63e83d5cfefa0b3  

d4cec498479ba&output=json&fields=ip,continent_name,country_name,region_name,city',
            function(ip_data){

                $.post('https://www.macrotrends.net/assets/php/page_view_tra  

cking.php', {ip: ip_data.ip,continent: ip_data.continent_name, country: ip_data.coun  

try_name, state: ip_data.region_name, city: ip_data.city, screen_width: screen.widt  

h, ads: ad_blocker, page_type: 'stock'},

                    function(data){
                        /*
                        if(data % 20 === 0) {

                                $('#contribute_modal').modal();

                        }
                        */
                    }
                )
            }
        )
    }
}

```

```

    });

    });

}

});

$.post('https://api.ipstack.com/check?access_key=14fe63e83d5cfefa0b3d4cec498479ba&ou
tput=json&fields=ip,continent_name,country_name,region_name,city',
function(ip_data){

    $(".contribute_user_id").val(ip_data.ip);

});

$( ".donate_buttons" ).click(function() {

    var payment = $(this).attr("value");

    $.post('https://api.ipstack.com/check?access_key=14fe63e83d5cfefa0b3d4cec498
479ba&output=json&fields=ip,continent_name,country_name,region_name,city',
        function(ip_data){

            $.post('https://www.macrotrends.net/assets/php/page_view_tracking.ph
p', {ip: ip_data.ip, paid: payment});

        });

});

</script>

-->

<script>
// Begin editable configuration
window.ABD = {
    bannerSuppress: false, // Optionally suppress the banner asking the user to disa
ble their adblocker.
    bannerTheme: 'blue', // The bannerTheme of the banner (e.g. 'blue', 'black', 'gr
ay')
    bannerSnoozeTime: 86400, // Set in seconds
    remoteURL: "https://web.archive.org/web/20200814131437/https://abd.investingchan
nel.com", // Remote ABD URL for JS bundle fetch and event reporting.
    proxyURL: "/proxy.php" // Proxy URL to use for event and bundle fetching if the
remote URL is unreachable.
};
// End editable configuration

function getBundle(e,n,r){var o=new XMLHttpRequest;o.addEventListener("load",n),o.ad
dEventListener("error",r),o.open("GET",e),o.send()}function handleSuccess(){if(200!=
this.status)throw new Error("ABD was able to reach the server but received a non 20

```

```
0:OK response.");var e=document.createElement("script");e.innerHTML=this.responseText,document.body.appendChild(e)}function handleErrorInitial(){getBundle(window.ABD.proxyURL+"?remoteURL="+encodeURIComponent(window.ABD.remoteURL+"/js/bundle.js"),handleSuccess,handleErrorProxy)}function handleErrorProxy(){throw new Error("ABD was unable to fetch the JS component from the remote site or local proxy.")}getBundle(window.ABD.remoteURL+"/js/bundle.js",handleSuccess,handleErrorInitial);
```

```
</script>
```

```
<script type="text/javascript">
var clicky_site_ids = clicky_site_ids || [];
clicky_site_ids.push(100827248);
(function() {
  var s = document.createElement('script');
  s.type = 'text/javascript';
  s.async = true;
  s.src = '//web.archive.org/web/20200814131437/https://static.getclicky.com/js';
  ( document.getElementsByTagName('head')[0] || document.getElementsByTagName('body')[0] ).appendChild( s );
})();
</script>
<noscript><p></p></noscript>
```

```
<!--<script type="text/javascript">
  window._mfq = window._mfq || [];
  (function() {
    var mf = document.createElement("script");
    mf.type = "text/javascript"; mf.async = true;
    mf.src = "//cdn.mouseflow.com/projects/de879dfd-36cc-4d5e-adcd-3e97d4a41e06.js";
    document.getElementsByTagName("head")[0].appendChild(mf);
  })();
</script>-->
```

```
<!-- This site is converting visitors into subscribers and customers with OptinMonster - https://optinmonster.com-->
<script type="text/javascript" src="./GameStop Revenue 2006-2020 _ GME _ MacroTrends_files/api.min.js.download" data-account="6392" data-user="15772" async=""></script>
<!-- / OptinMonster -->
```

```
<!--
```

FILE ARCHIVED ON 13:14:37 Aug 14, 2020 AND RETRIEVED FROM THE

INTERNET ARCHIVE ON 08:06:04 Feb 24, 2022.

JAVASCRIPT APPENDED BY WAYBACK MACHINE, COPYRIGHT INTERNET ARCHIVE.

ALL OTHER CONTENT MAY ALSO BE PROTECTED BY COPYRIGHT (17 U.S.C. SECTION 108(a)(3)).

```
-->
<!--
playback timings (ms):
  captures_list: 147.271
  exclusion.robots: 0.161
  exclusion.robots.policy: 0.154
  cdx.remote: 0.078
  esindex: 0.008
  LoadShardBlock: 111.691 (3)
  PetaboxLoader3.datanode: 195.902 (4)
  CDXLines.iter: 18.257 (3)
  load_resource: 122.531
  PetaboxLoader3.resolve: 30.75
--><script> </script><script type="text/javascript" async="" src="./GameStop Revenue
2006-2020 _ GME _ MacroTrends_files/in.php"></script></body><grammarly-desktop-integ
ration data-grammarly-shadow-root="true"></grammarly-desktop-integration></html>
```

Parse the html data using `beautiful_soup` .

```
In [31]: soup = BeautifulSoup(html_data)
```

Using `BeautifulSoup` or the `read_html` function extract the table with `GameStop Revenue` and store it into a dataframe named `gme_revenue` . The dataframe should have columns `Date` and `Revenue` . Make sure the comma and dollar sign is removed from the `Revenue` column using a method similar to what you did in Question 2.

► [Click here if you need help locating the table](#)

```
In [33]: gme_revenue = pd.DataFrame(columns = ['Date', 'Revenue'])
for table in soup.find_all('table'):
    if('GameStop Quarterly Revenue' in table.find('th').text):
        rows = table.find_all('tr')
        for row in rows:
            col = row.find_all('td')
            if col != []:
                date = col[0].text
                revenue = col[1].text.replace(',','').replace('$','')
                gme_revenue = gme_revenue.append({'Date':date, 'Revenue':revenue},
```

Display the last five rows of the `gme_revenue` dataframe using the `tail` function. Take a screenshot of the results.

```
In [34]: gme_revenue.tail()
```

Out[34]:

	Date	Revenue
57	2006-01-31	1667
58	2005-10-31	534
59	2005-07-31	416
60	2005-04-30	475
61	2005-01-31	709

Question 5: Plot Tesla Stock Graph

Use the `make_graph` function to graph the Tesla Stock Data, also provide a title for the graph. The structure to call the `make_graph` function is `make_graph(tesla_data, tesla_revenue, 'Tesla')`. Note the graph will only show data upto June 2021.

```
In [40]: tesla_data_graph = make_graph(tesla_data, tesla_revenue, 'Tesla')
```

Question 6: Plot GameStop Stock Graph

Use the `make_graph` function to graph the GameStop Stock Data, also provide a title for the graph. The structure to call the `make_graph` function is `make_graph(gme_data, gme_revenue, 'GameStop')`. Note the graph will only show data upto June 2021.

```
In [36]: gme_data_graph = make_graph(gme_data, gme_revenue, 'Gamestop')
```


About the Authors:

[Joseph Santarcangelo](#) has a PhD in Electrical Engineering, his research focused on using machine learning, signal processing, and computer vision to determine how videos impact human cognition. Joseph has been working for IBM since he completed his PhD.

Azim Hirjani

Change Log

Date (YYYY-MM-DD)	Version	Changed By	Change Description
2022-02-28	1.2	Lakshmi Holla	Changed the URL of GameStop
2020-11-10	1.1	Malika Singla	Deleted the Optional part
2020-08-27	1.0	Malika Singla	Added lab to GitLab

© IBM Corporation 2020. All rights reserved.