



HR Dashboard

Full Insight

Total Employees

1,470



Male

882
60%



Female

588
40%

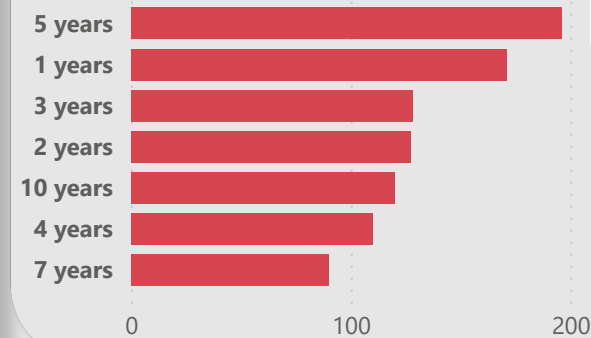
Due for promotion

72
5%

Not Due for promotion

1,398
95%

Service Year



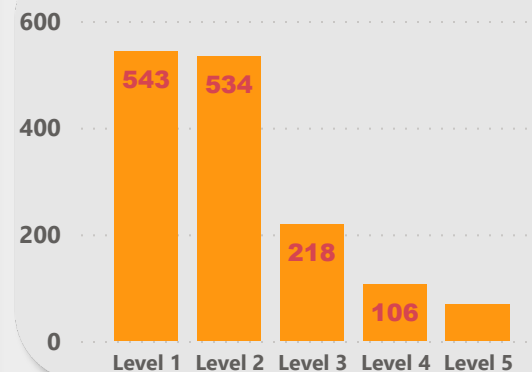
On service

1353
92%

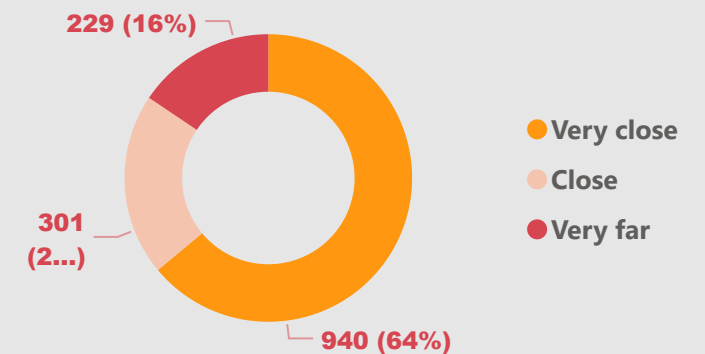
Retrench

117
8%

Job Levels



Distance status





HR Dashboard

Full Insight


Total Employees

1,470



Male

882
60%

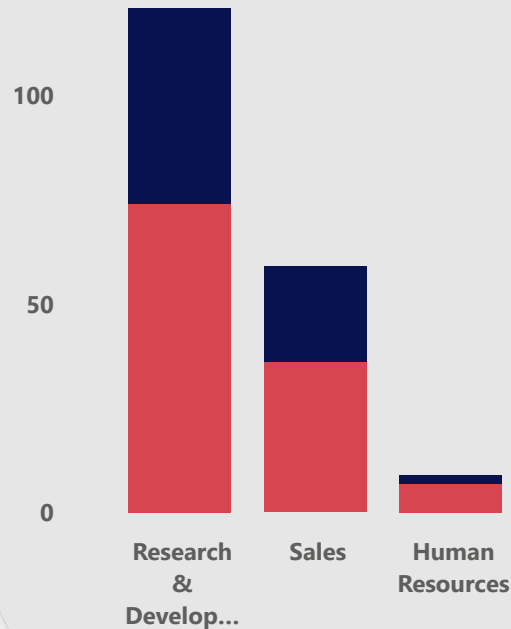


Female

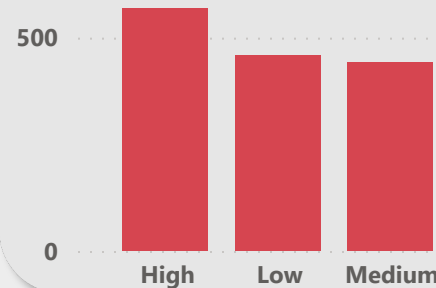
588
40%

Retrenchment and Promotion by Department

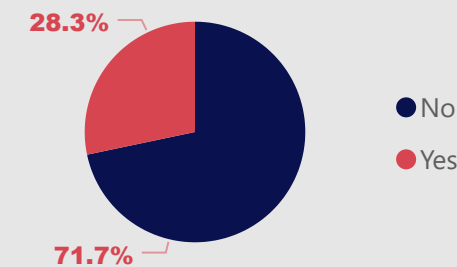
● Due for Retrenchment ● Due for promotion



Job Satisfaction



OverTime



High Rating

1,244

Low Rating

226

JobRole

Total Emp

Due for promotion

Due for Retr

Sales Representative

83

0

Human Resources

52

0

Laboratory Technician

259

3

Research Scientist

292

3

Manufacturing Director

145

4

Total

1,470

72