

Filter Panel

Outlet Location T... ▾

All ▾

Outlet Size ▾

All ▾

Item Type ▾

All ▾

Clear Filters -> 

\$1.20M
TOTAL SALES



\$141
AVERAGE SALES



9K
NO OF ITEMS

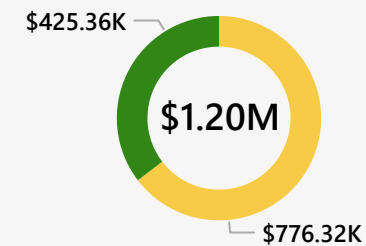


3.9
AVERAGE RATING



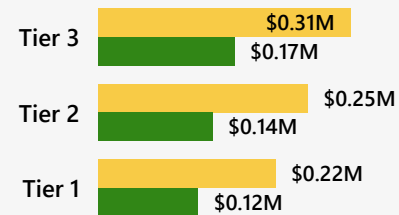
Fat Content

Low Fat Regular



Fat by Outlet

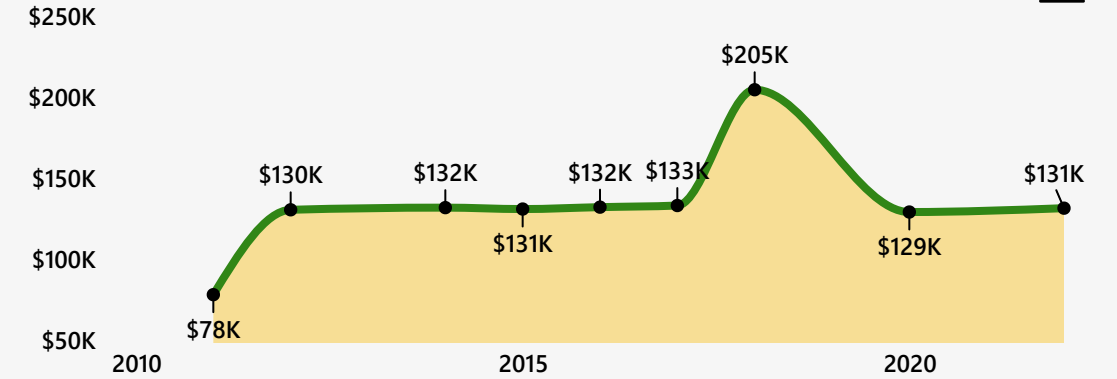
Low Fat Regular



Item Type

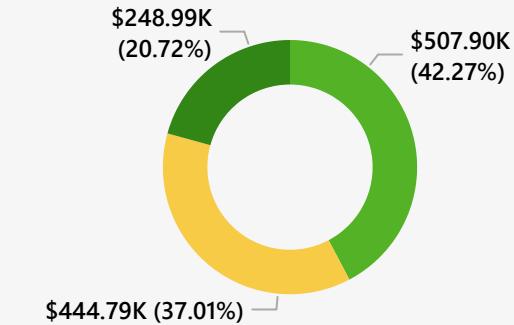


Outlet Establishment Year

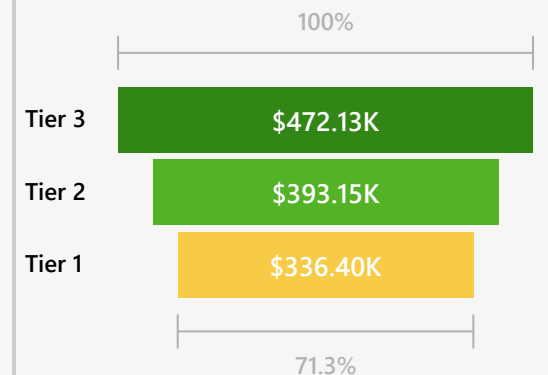


Outlet Size

Medium Small High



Outlet Location Type



Outlet Type

Outlet Type	Total Sales	No of Items	Avg Sales	Avg Rating	Item Visibility
Grocery Store	\$152K	1083	\$140	3.9	0.10
Supermarket Type1	\$788K	5577	\$141	3.9	0.06
Supermarket Type2	\$131K	928	\$142	3.9	0.06
Supermarket Type3	\$131K	935	\$140	3.9	0.06