

# HR ANALYTICS DASHBOARD

Associates  
Degree

Bachelor's  
Degree

Doctoral  
Degree

High School

Master's  
Degree

Overall Employees

1470

Attrition

237

Attrition Rate

16.12%

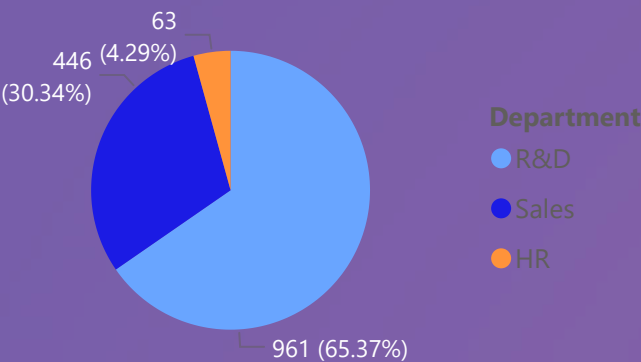
Active Employee

1233

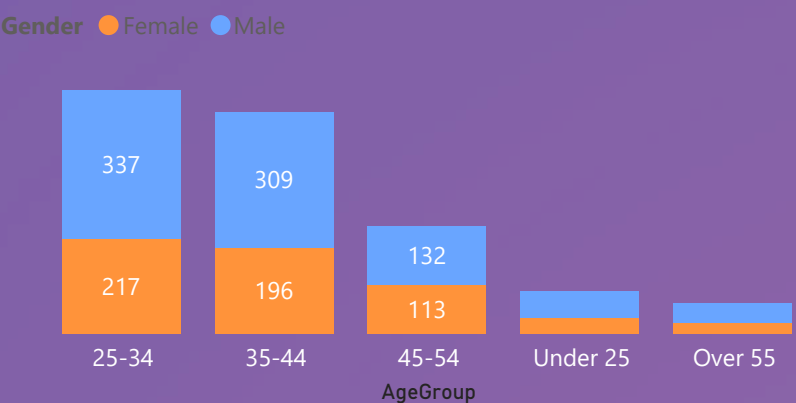
Average Age

37

Department Wise Attrition

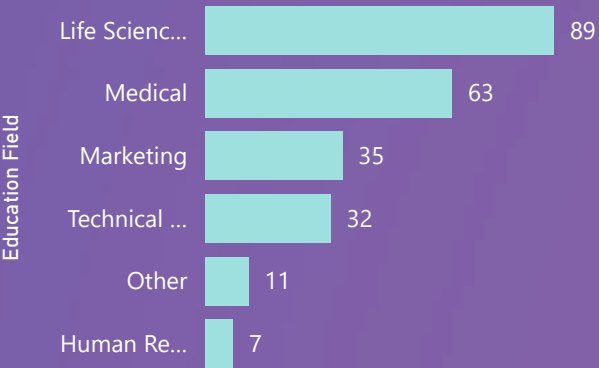


EmployeeCount by AgeGroup and Gender



Job Role	1	2	3	4	Total
Sales Executive	69	54	91	112	326
Research Scientist	54	53	90	95	292
Laboratory Technician	56	48	75	80	259
Manufacturing Director	26	32	49	38	145
Healthcare Representative	26	19	43	43	131
Manager	21	21	27	33	102
Sales Representative	12	21	27	23	83
Research Director	15	16	27	22	80

Education Field wise Attrition



Attrition Rate by Gender for different Age Group

