

## COFFEE SHOP SALES ☕

\$25,346.99  
TOTAL SALES

5450  
TOTAL FOOT FALL

4.65  
AVG BILL/ PERSON

1.42  
AVG ORDER/PERSON

Month Na... ☰ 🔍

January

February

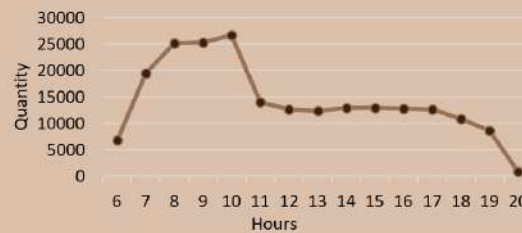
March

April

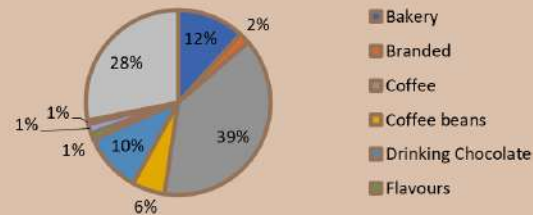
May

June

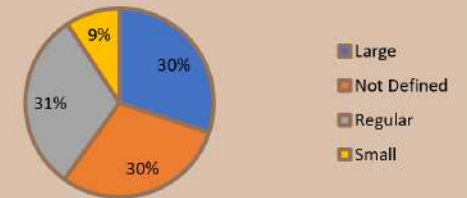
Quantity Ordered Based on Hours



CATEGORIES % DISTRIBUTION



%SIZE DISTRIBUTION BASED ON ORDERS



Day Name ☰ 🔍

Sunday

Monday

Tuesday

Wednesday

Thursday

Friday

Saturday

FOOT FALL AND SALES OVER  
VARIOUS STORES



TOP 5 PRODUCTS BASED ON SALES



ORDERS ON WEEK

