

# HR ANALYTICS DASHBOARD

Department

Human Resources

Research &  
Development

Sales

Count of  
Employee  
**446**

Attrition  
**92**

Attrition Rate  
**20.6%**

Avg Age  
**37**

Avg Salary  
**7.0K**

Avg Years  
**7**

Attrition by gender

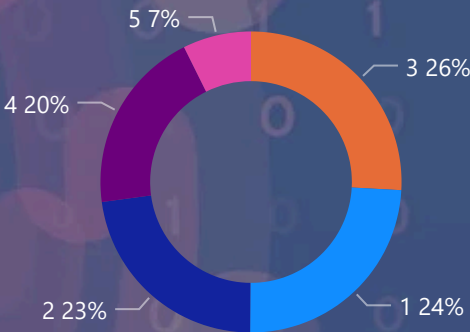
Male

Female

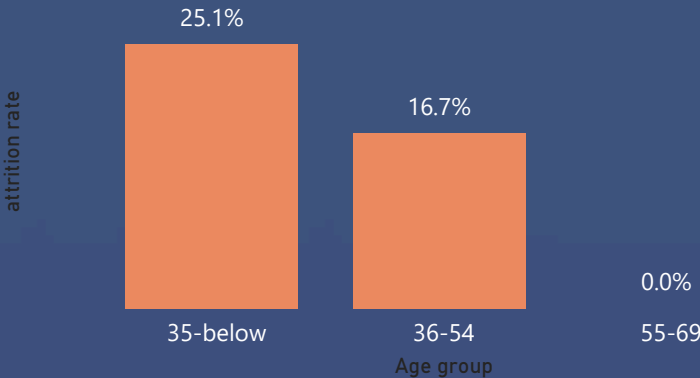
50

35

Attrition rate by Education




Attrition by age

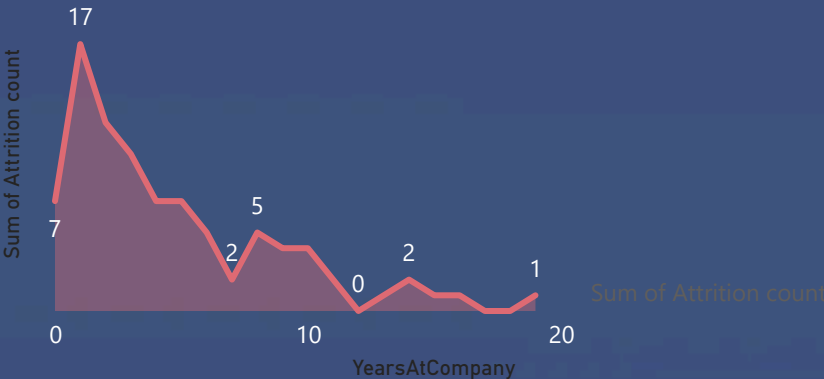


| JobRole              | 1  | 2  | 3  | 4  | Total |
|----------------------|----|----|----|----|-------|
| Manager              | 0  | 1  | 0  | 1  | 2     |
| Sales Executive      | 16 | 9  | 18 | 14 | 57    |
| Sales Representative | 7  | 10 | 9  | 7  | 33    |
| Total                | 23 | 20 | 27 | 22 | 92    |

Attrition by salary



Attrition by job years



Attrition by department

