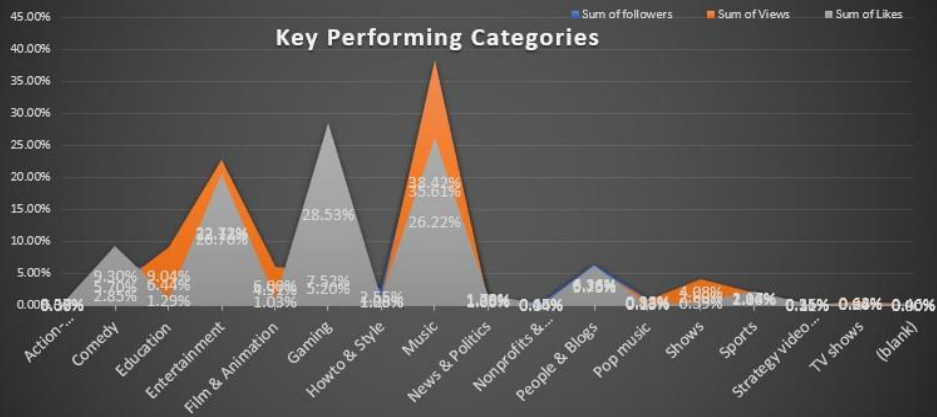
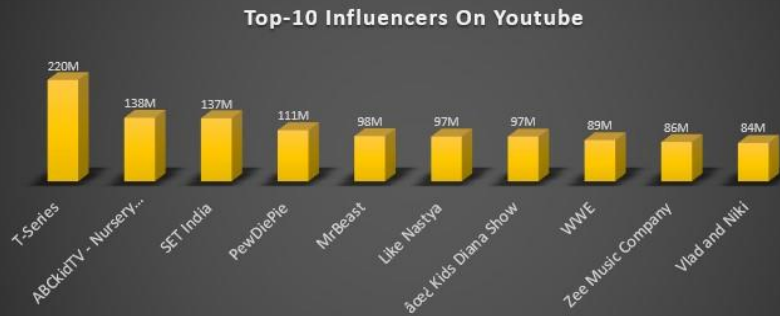


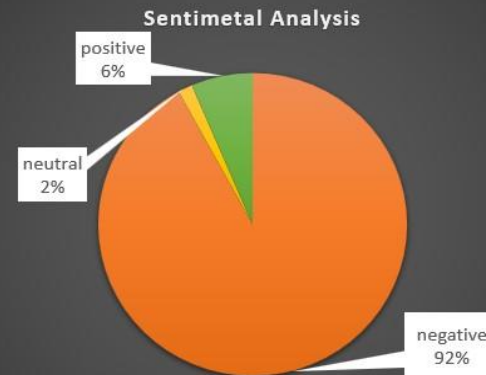
This Below insight is for Watson Analytics for Social Media (WASM). Where we have analysed the data of top influencers on Youtube and there main content on Youtube , Where we have found that Entertainment, Gaming, Music content are the ruling Contents on Youtube.



The below graph is about top-10 content creators, influencers channels on youtube with respect to their Contents , These influencers have highest followers



This below Pie Chart shows the Sentimental Analsys of Tweets on Reddit, Where 92% are giving Negative Tweets,2% are Neutral and 6% are giving Positive Tweets. We are analysing the tweets using Azure Machine



This Following bar chart shows the count of types of tweets on reddit



Main Video Category

- Action-adventure game
- Comedy
- Education
- Entertainment
- Film & Animation
- Gaming
- Howto & Style
- Music
- News & Politics
- Nonprofits & Activism
- People & Blogs
- Pop music
- Shows
- Sports
- Strategy video game
- TV shows
- (blank)