

Credit Card Transaction Report

Revenue

55M

Interest

7.84M

Transactions

45M

Tr Volume

656K

F

M

Week_Start_Date

All

Silver

Blue

Gold

Platinum

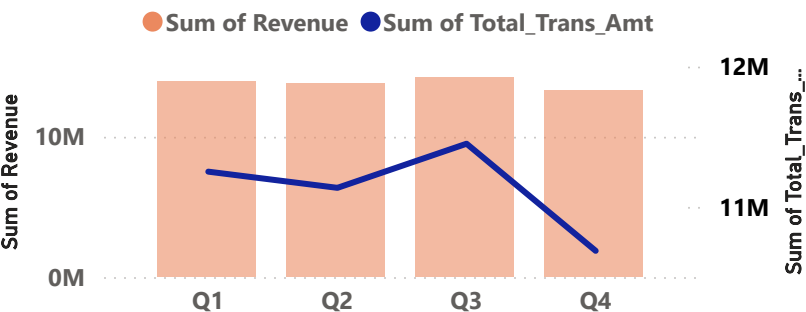
Q4

Q3

Q2

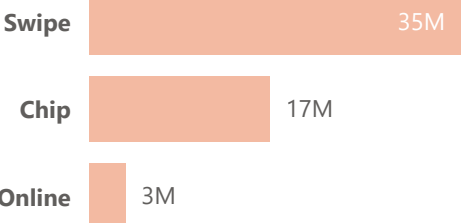
Q1

Qtr Revenue and total Transaction count

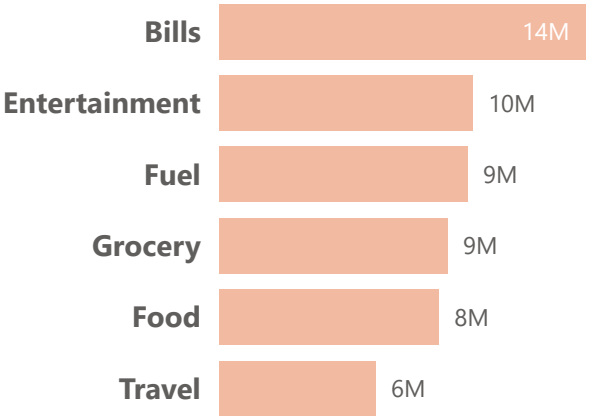


Card_Category	Sum of Revenue	Sum of Total_Trans_Amt	Sum of Interest_Earr
Blue	46139398	36957875	6,495,887.
Gold	2454072	2024078	373,784.
Platinum	1135608	953314	161,629.
Silver	5586332	4586746	812,081.
Total	55315410	44522013	7,843,382.

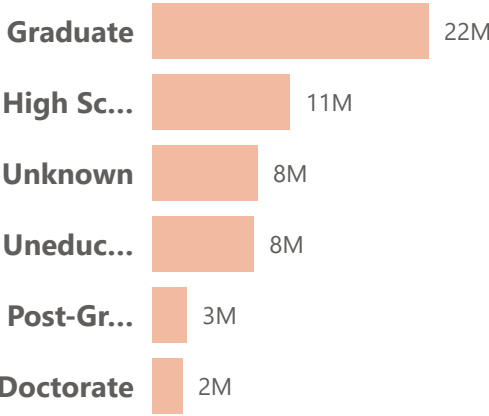
Sum of Revenue by Chip



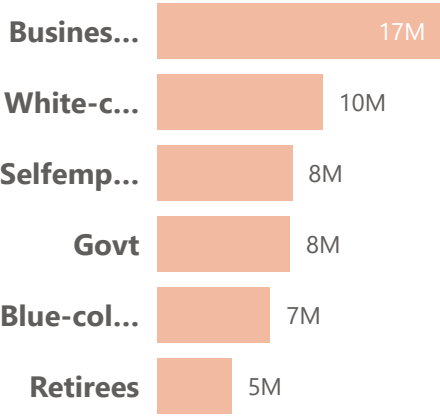
Sum of Revenue by Exp Type



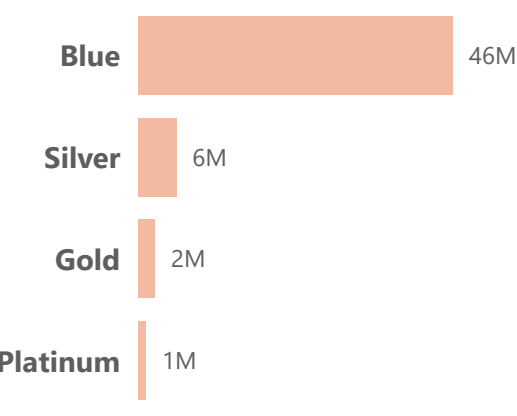
Sum of Revenue by Education



Sum of Revenue by Job



Sum of Revenue by Card Type



Credit Card Customer Report

F

5.88K

M

4.23K

Week_Start_Date

All

Revenue
55M

Total Interest
7.84M

Income
576M

CSS
3.19

Silver

Blue

Gold

Platinum

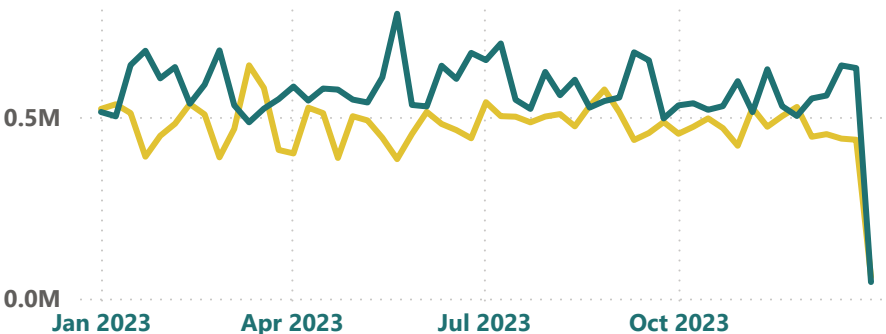
Q4

Q3

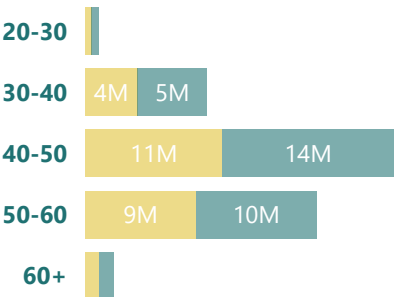
Q2

Q1

Revenue by Week

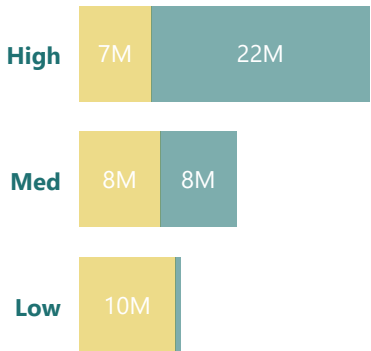


Revenue by AgeGroup

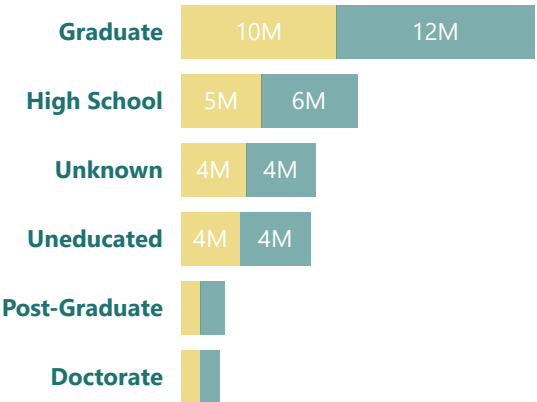


Customer_Job	Sum of Revenue	Sum of Income	Sum of Interest_Earned
Retirees	4535184	48675030	630,359.24
Blue-collar	6904279	72262158	952,800.57
Selfemployeed	8261758	75313288	1,119,741.81
Govt	8111701	88773989	1,160,016.37
White-collar	10114656	103930055	1,441,073.93
Businessman	17387832	186959919	2,539,390.31
Total	55315410	575914439	7,843,382.23

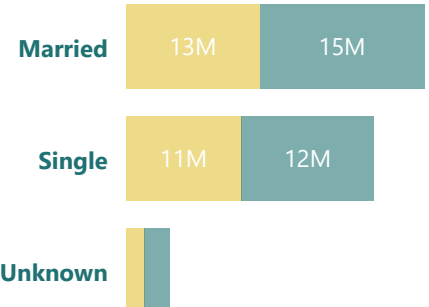
Revenue by Income



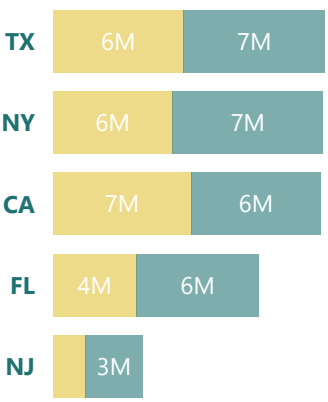
Revenue by Education



Revenue by Marital status



Top 5 state



Revenue Dependent

