
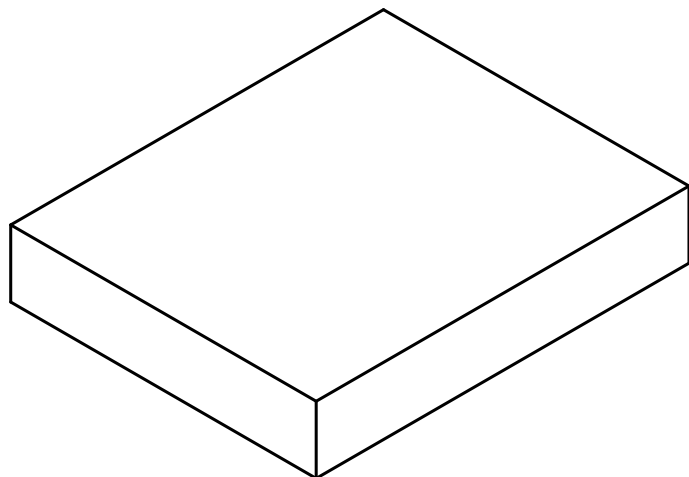
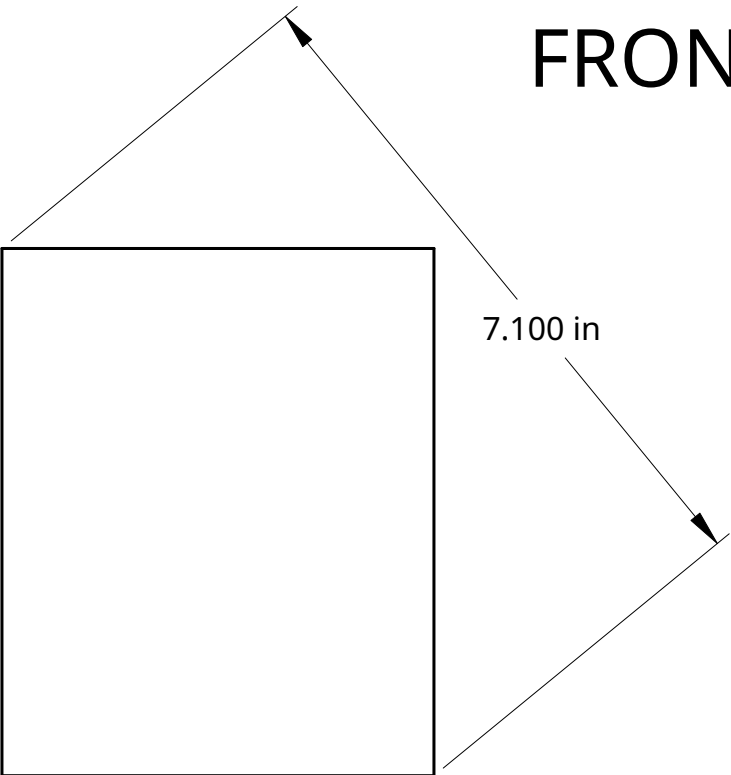


2

1



FRONT



BOTTOM

ISOMETRIC

UNLESS OTHERWISE SPECIFIED, DIMENSIONS ARE IN INCHES .XX = ±.0- .XXX = ±.00- .XXXX = ±.000- SURFACE FINISH DO NOT SCALE DRAWING BREAK ALL SHARP EDGES AND REMOVE BURRS THIRD ANGLE PROJECTION 		NAME	DATE	TITLE ASSIGNMENT_01		
	DRAWN	SUDIPTO ROY	05/05/2025			
	CHECKED			SIZE A		
	APPROVED					
					DWG NO.	REV.
	MATERIAL	FINISH	SCALE 1:2	WEIGHT	SHEET 1 of 1	

2

1