
PLACEMENT PORTAL

Presented by NITT Spam bytes



Team Members

01

Prajwal Sundar

04

Madhulika

02

Aadhitya R P

05

Shayanaa Mirsha

03

Sameeksha Jaiswal

06




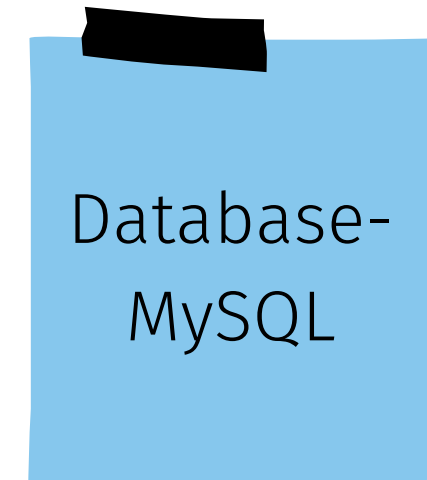
Darshana K

INTRODUCTION

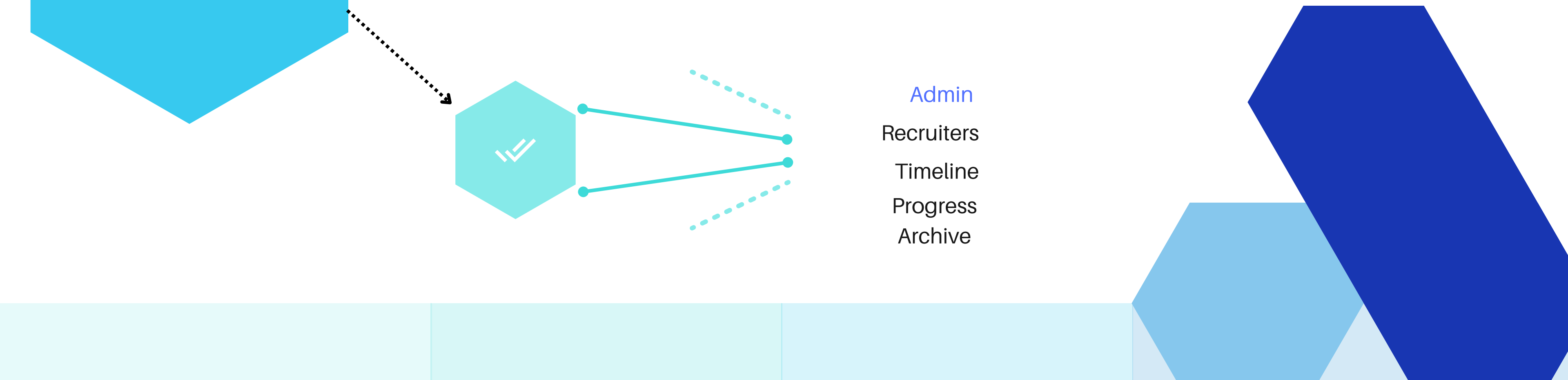
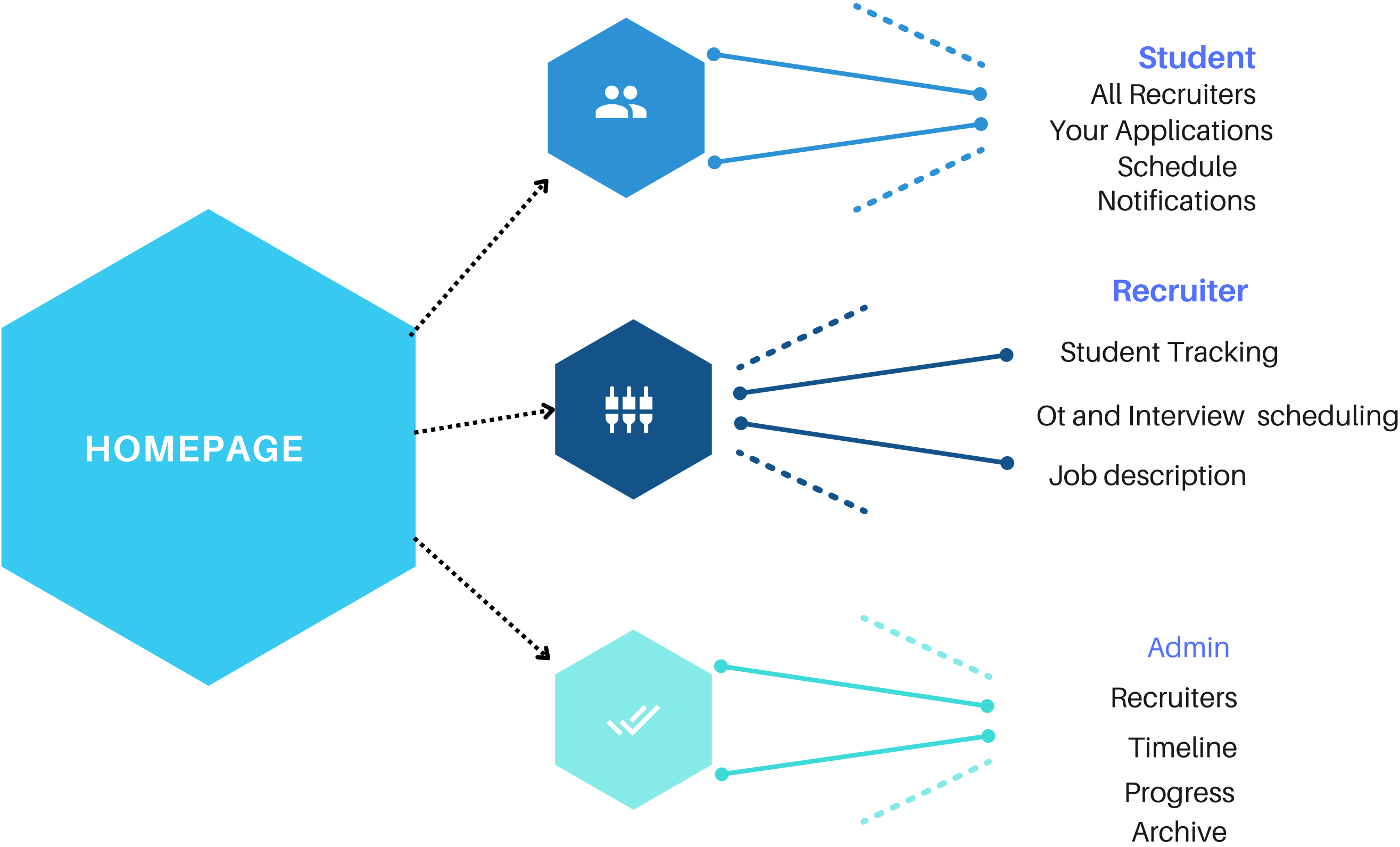
The placement portal basically provides three interfaces

- One for the admin to keep track of the companies coming for recruitment, the ongoing recruitments, and the completed ones,, and also the student database
- One for the recruiters to register and update the online test and interview timings;the list of students who have applied for the company and the ones shortlisted for interview and the ones who have accepted the offer.
- One for the students to view the ongoing recruitments and those that are open to that particular student and to apply for them; and to stay updated about the timing of ots and interviews.

Languages used



OUTLINE





Features

.....

- Student Login- A student can login to the website using their roll no and password which will be provided by the admin
- Recruiter Registration-A recruiter has to register in the website by giving their name, uploading logo .
- Admin login-Admin can login using password
- Notice board-To display if any new companies have come for recruitment and if any ot dates have been updated

NITT Campus Placements



Vision



Contact Us at +910000000000

Notice Board

NITT Campus Placements



Student Login
Recruiter Login
Admin Login



About Us



Contact Us at +910000000000

Notice Board



Student Login



Roll Number

Password

Login

Close

Rec

localhost says

Invalid Login Details.

OK

Roll Number

106121034

Password

....

Login

Close



Darshana K



All Recruiters



Your Applications



Schedule



Notifications

- This page will display student's pic,name,age, gender,cgpa,dept and batch
- The all recruiters page will display all the recruitments that are currently taking place and students can apply for those they are eligible for
- Your applications page will display display all the recruitments that the student has applied for
- The schedule page will display ot and interview schedule if any based on the timings updated by the recruiters
- Notifications page to notify any change in timings

Recruiters Present

GOOGLE

We want skillfully communicative individuals with some previous work experience.

Job Type : PROJECT managers

CGPA Criteria : 9

Gender : Both

Open to : CSE, and thats all !

[Apply Now](#)

Sorry. You do not meet the requirements to apply.

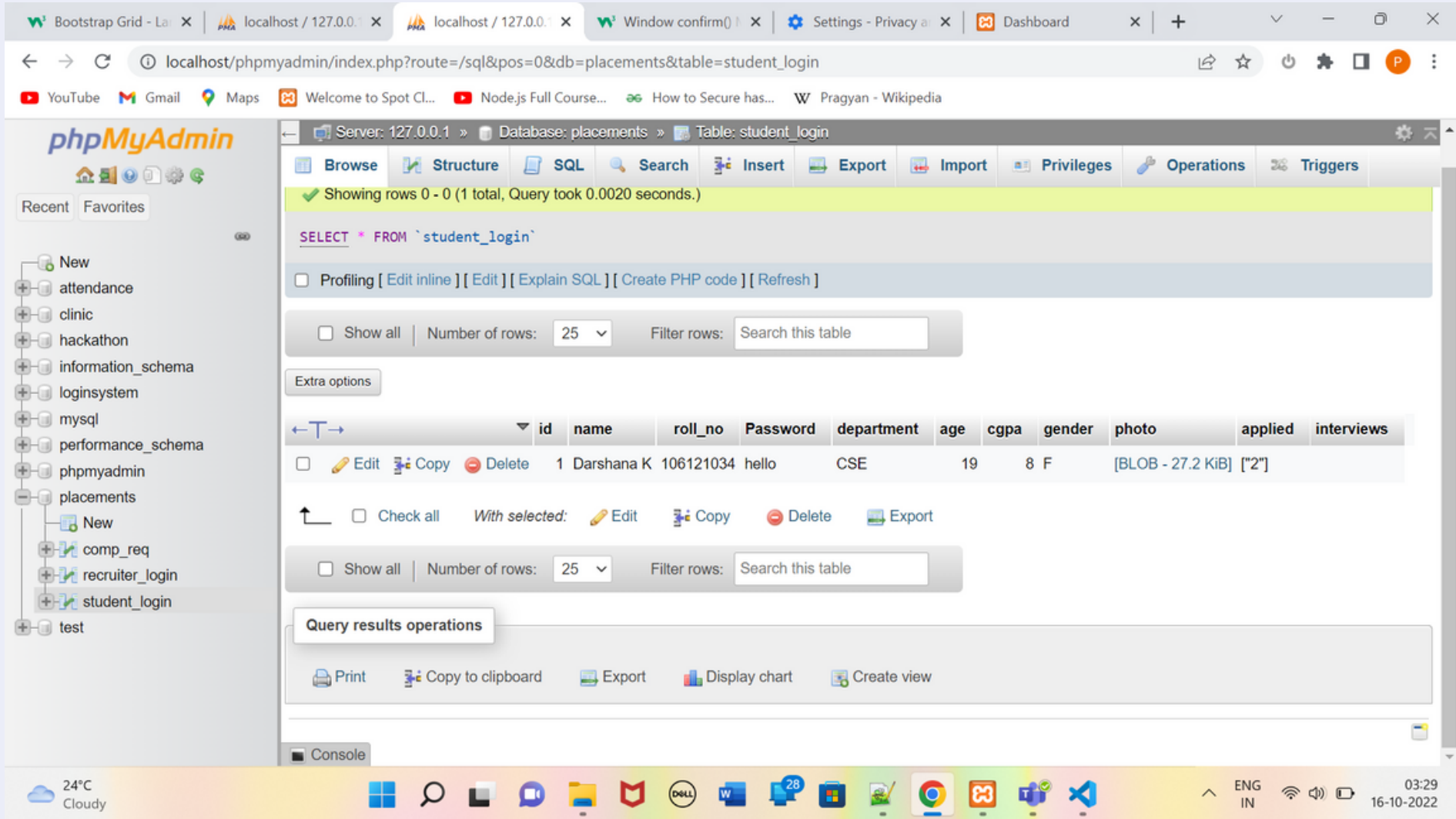


GOOGLE

Must know MERN and stuff



Student Table



The screenshot shows the phpMyAdmin interface for a database named 'placements'. The 'student_login' table is selected, and its structure is displayed. The table has the following columns: id, name, roll_no, Password, department, age, cgpa, gender, photo, applied, and interviews. A single record is shown with the following values: id=1, name=Darshana K, roll_no=106121034, Password=hello, department=CSE, age=19, cgpa=8, gender=F, photo=[BLOB - 27.2 KiB], applied=[2], and interviews=[2].

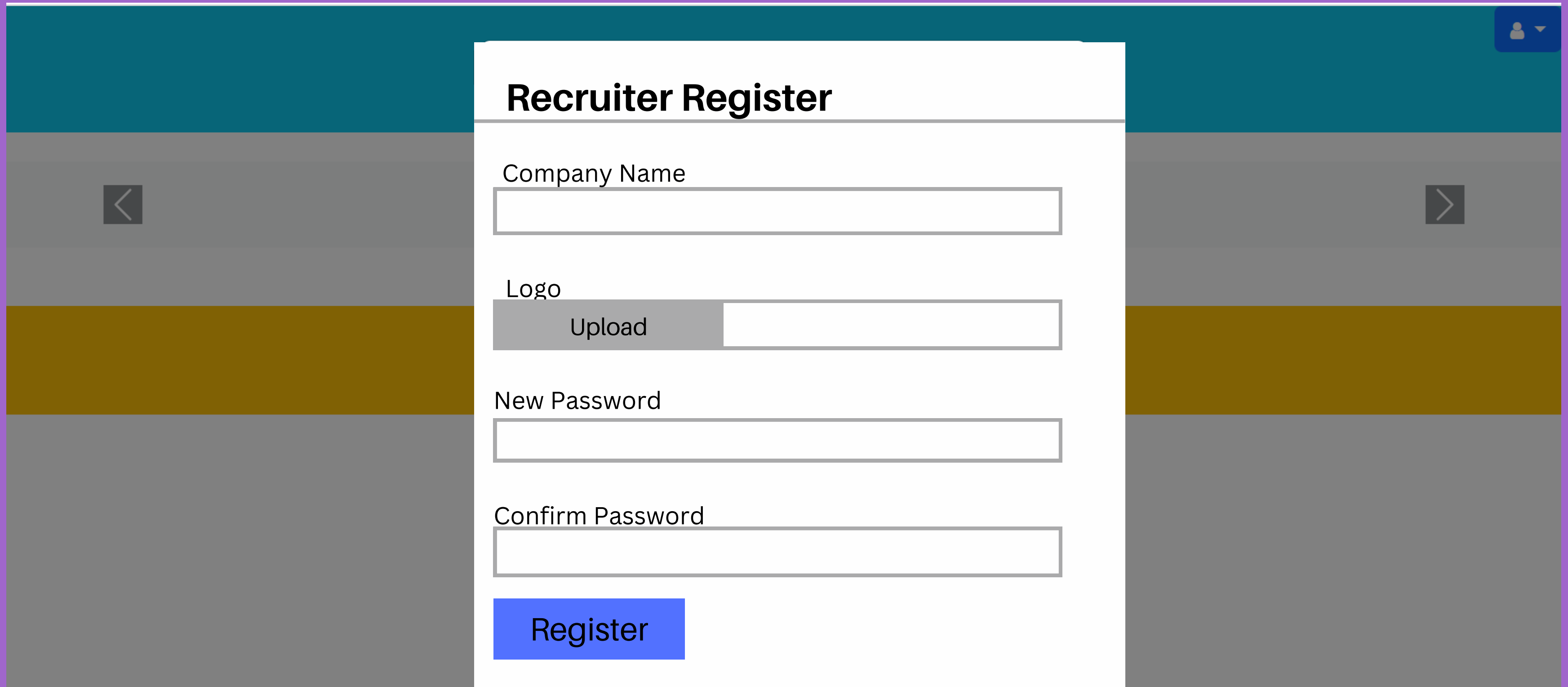
id	name	roll_no	Password	department	age	cgpa	gender	photo	applied	interviews
1	Darshana K	106121034	hello	CSE	19	8	F	[BLOB - 27.2 KiB]	[2]	[2]

This table is used to maintain the records of the students.

It stores details like name, age, dept, batch, etc and also keeps track of the companies the student has applied for and the ones in which he/she has qualified for the next round

RECRUITER

- The recruiters have to first register with their company name and logo

A screenshot of a mobile application interface. A white rectangular form titled "Recruiter Register" is centered over a blurred background. The background shows a teal header bar with a user icon and a dropdown arrow in the top right, and a grey sidebar with a back arrow on the left and a forward arrow on the right. A gold-colored horizontal bar is also visible in the background. The form contains four input fields: "Company Name", "Logo" (with an "Upload" button), "New Password", and "Confirm Password". A blue "Register" button is at the bottom of the form.

Recruiter Register

Company Name

Logo

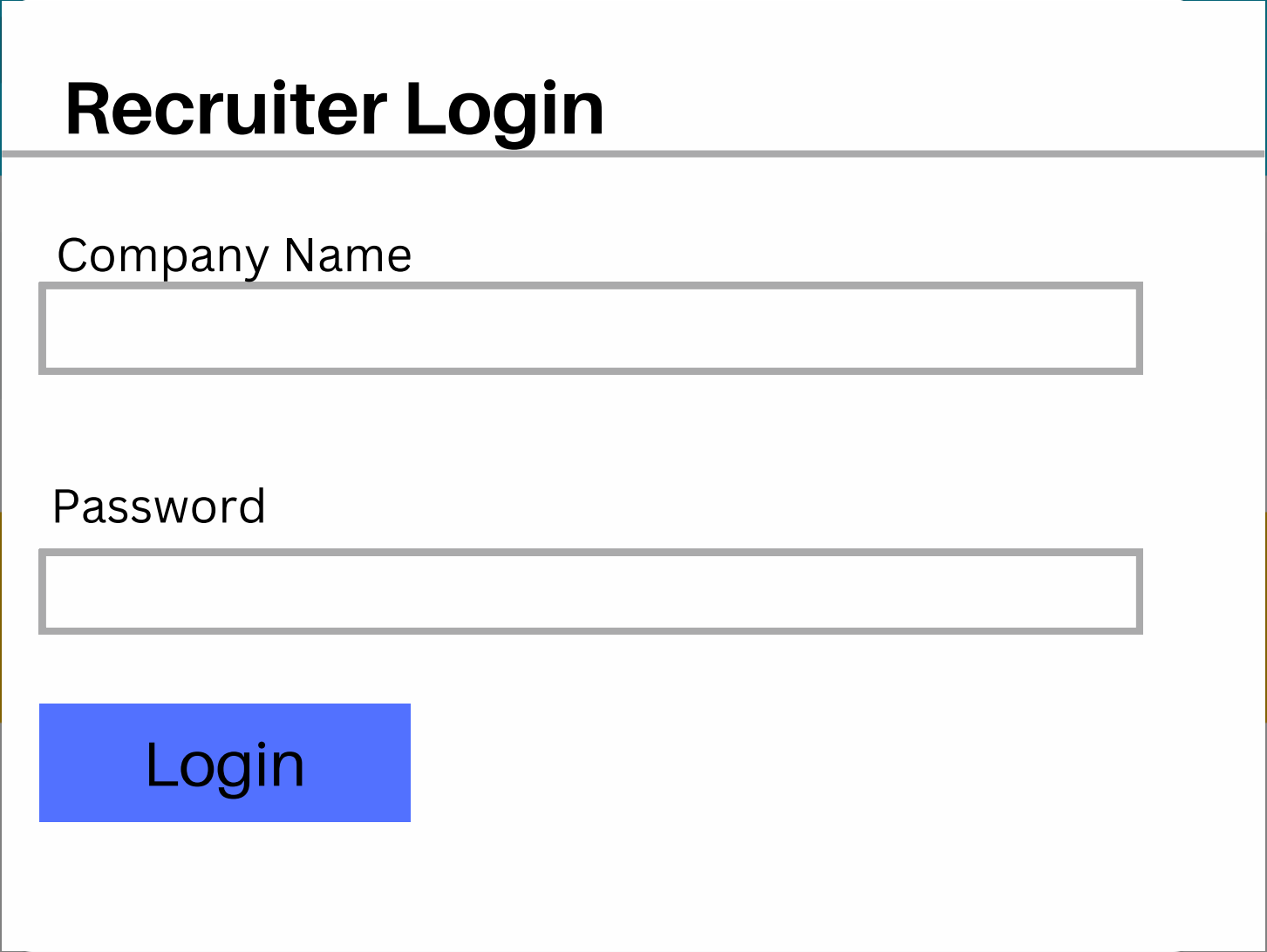
Upload

New Password

Confirm Password

Register

- After registering the recruiting company can login using the company name and password



The image shows a mobile application interface with a teal header, a grey navigation bar containing back and forward arrows, and a gold status bar. A white login form is centered over the app. The form has a title, two input fields, and a login button. In the top right corner of the teal header, there is a user profile icon and a dropdown arrow.

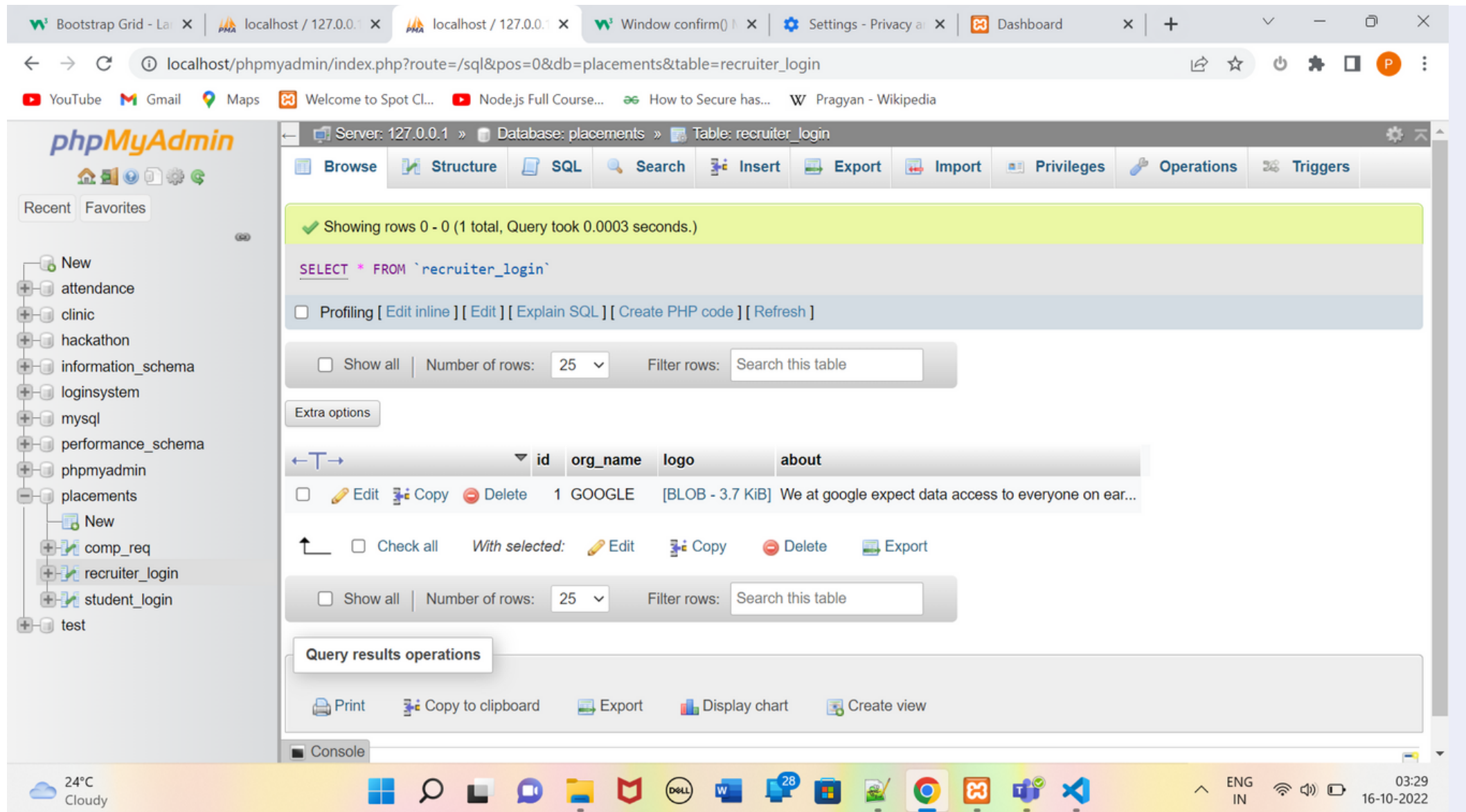
Recruiter Login

Company Name

Password

Login

Recruiters Table



The screenshot shows the phpMyAdmin interface for a database named 'placements'. The 'recruiter_login' table is selected, and its structure is displayed. The table has four columns: 'id', 'org_name', 'logo', and 'about'. A single row of data is shown for 'GOOGLE'.

id	org_name	logo	about
1	GOOGLE	[BLOB - 3.7 KiB]	We at google expect data access to everyone on ear...


The interface also shows the SQL query used to retrieve the data: `SELECT * FROM `recruiter_login``. The status bar at the bottom indicates the system temperature is 24°C and the date is 16-10-2022.

This table stores the company name, logo and password after a recruiter registers themselves in the website

31 Dashboard x fa fa icons in html - Google Search x Font Awesome Icons x +

127.0.0.1:5500/main.html

PLACEMENT DRIVE



GOOGLE

+ Add Job

📈 All Jobs

- This is the page that opens up when a recruiter logs in.
- **Add Job**- In this page the recruiter will have to add job title, cgpa criteria, open to which departments
- **All Jobs**- This page displays all the jobs offered by the company

27°C Cloudy

Windows taskbar icons: Start, Search, Task View, Teams, File Explorer, Edge, Mail, VS Code, Chrome

ENG IN 08:45 16-10-2022 3

All Jobs

The screenshot shows a web browser with three tabs: 'Dashboard', 'fa fa icons in html - Google Search', and 'Font Awesome Icons'. The address bar shows '127.0.0.1:5500/main.html'. The web application has a dark sidebar with the 'PLACEMENT DRIVE' logo and a menu icon. The main content area has a light blue header and two job listings, each featuring the Google logo.

PLACEMENT DRIVE

GOOGLE
We want skillfully communicative individuals with some previous work experience.

Job Type : PROJECT managers
CGPA Criteria : 9
Gender : Both
Open to : CSE, and thats all !

GOOGLE
Must know MERN and stuff

Job Type : sde
CGPA Criteria : 7.5
Gender : Both

27°C Cloudy
08:45 16-10-2022

Recruiters Table

Server: 127.0.0.1 » Database: placements » Table: comp_req

[Browse](#) [Structure](#) [SQL](#) [Search](#) [Insert](#) [Export](#) [Import](#) [Privileges](#) [Operations](#) [Triggers](#)

`SELECT * FROM `comp_req``

☐ Profiling [\[Edit inline \]](#) [\[Edit \]](#) [\[Explain SQL \]](#) [\[Create PHP code \]](#) [\[Refresh \]](#)

☐ Show all | Number of rows: 25 | Filter rows: Search this table | Sort by key: None

Extra options

	id	company	job-type	CSE	ECE	EEE	MECH	ICE	CHEM	CIVIL	PROD	META	CGPA_criteria	job-descript
<input type="checkbox"/> Edit Copy Delete	1	GOOGLE	PROJECT managers	Y	N	N	N	N	N	N	N	N	9	We want skillfully 9 communi individua with ...
<input type="checkbox"/> Edit Copy Delete	2	GOOGLE	sde	Y	Y	N	N	N	N	N	N	N	7.5	Must kno 7.5 MERN ar stuff



[Check all](#) | [With selected:](#) [Edit](#) [Copy](#) [Delete](#) [Export](#)

Console | Number of rows: 25 | Filter rows: Search this table | Sort by key: None

This table stores all the recruitment details-job title,company name,job desc,min cgpa,open to which departments,id from student table of the students who applied, then id of the students who are shortlisted for interview



Job: PROJECT managers

 Home Student Tracking Schedule

- For each job , there will be a separate page
- That page will basically have 3 sub pages
 - 1.Home-Display the details regarding the job and an option to close recruitment
 - 2.Student tracking-Lists students who have applied for the job, then lets the recruiter choose if the student has passed ot or qualified inteview ,and simultaneously the student will be notified
 - 3.Schedule-To schedule ot and interviews

ADMIN

PLACEMENT DRIVE



Admin

All Recruiters

Timeline

Ongoing


Archives

Edit

GOOGLE

We want skillfully communicative individuals with some previous work experience.


Job Type : PROJECT managers
CGPA Criteria : 9
Gender : Both
Open to : CSE, and thats all !



GOOGLE

Must know MERN and stuff

Job Type : sde
CGPA Criteria : 7.5
Gender : Both





- All recruiters-Displays all the recruiters who have registered
- Timeline-Displays the otime period of tests and interviews for different jobs
- Ongoing- Displays the ongoing recruitments and current placement stats
- Archive-Previous years' placement stats

NOVELTY

- Allows the recruiters to schedule ots and interviews in the website itself
- The admin will be able to easily access the placement stats

SCOPE FOR DEVELOPMENT

- Messaging feature -chat bot
- Conducting ot through the same website
- Pop up notifications



That's a wrap!

Thank You

