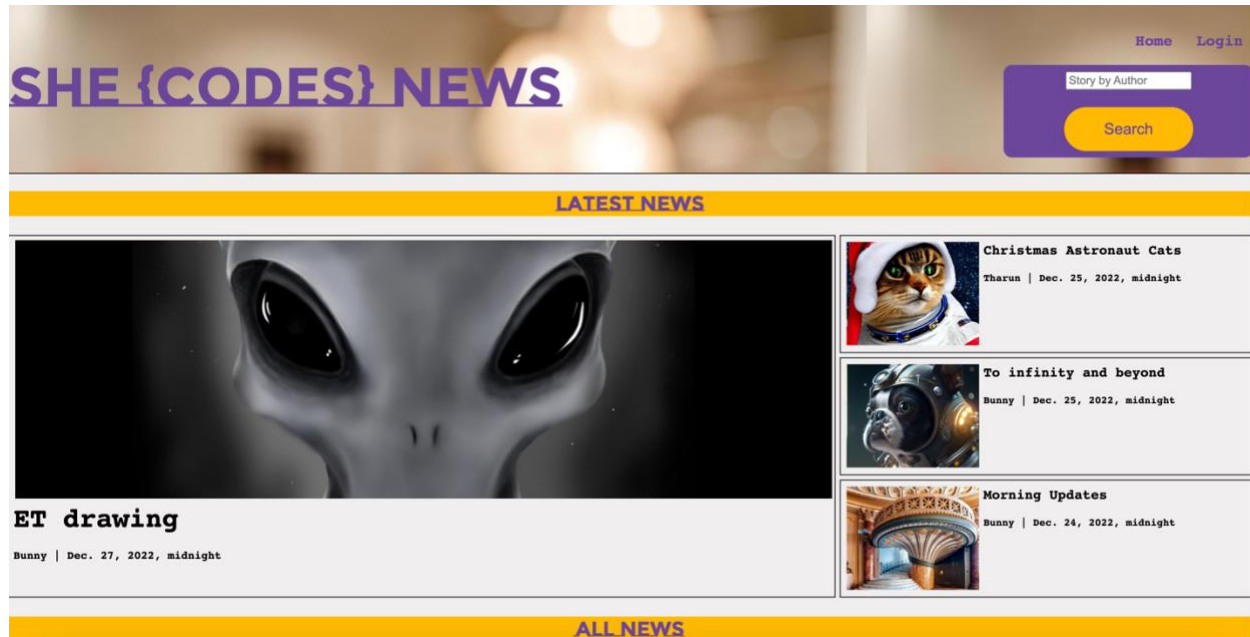
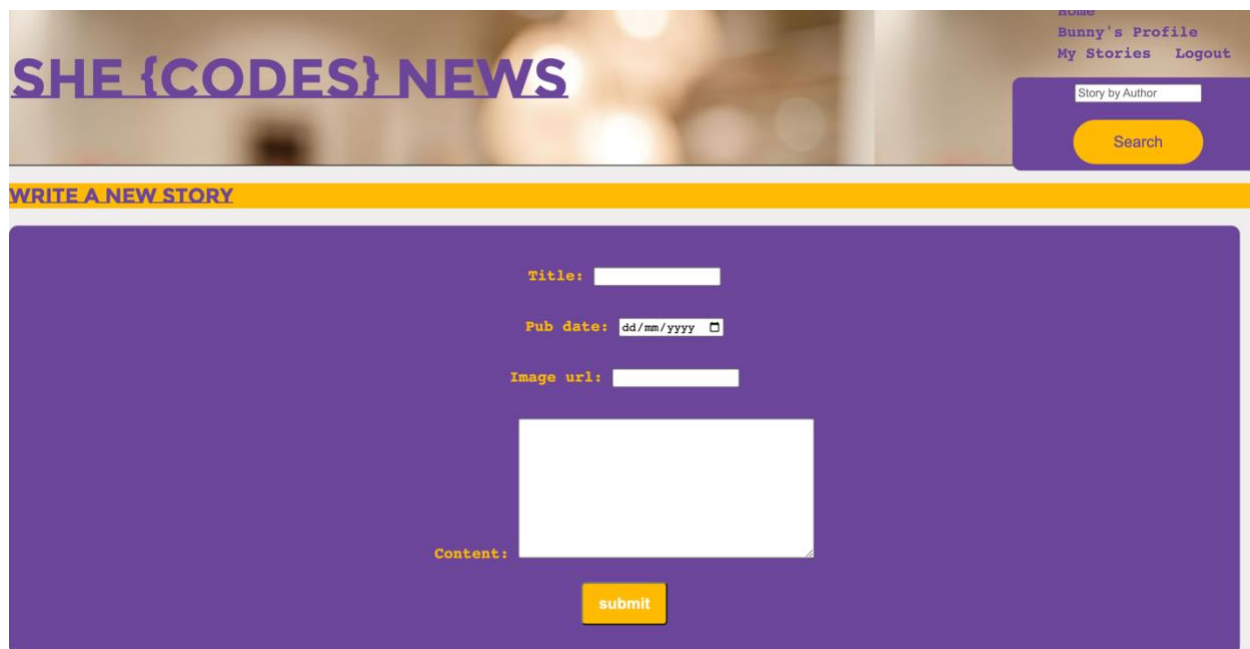


- Order the stories by date.



- Style the form for adding new stories.



- Add a field to the NewsStory model for an image url and use this image url rather than the default

images provided in the starter.

The screenshot shows the 'WRITE A NEW STORY' form in the SHE {CODES} NEWS application. The header includes the site name 'SHE {CODES} NEWS' and navigation links: 'Home', 'KVC's Profile', 'My Stories', and 'Logout'. A search bar with the placeholder 'Story by Author' and a 'Search' button is also present. The form itself is on a purple background and contains the following fields:

- Title:** Simple? Yes. Delicious!
- Pub date:** 20/12/2022
- Image url:** https://i.imgur.com/0FDI
- Content:** Chocolate Raspberry Mountain Cake (with sugar snow!)

A yellow 'submit' button is located at the bottom of the form.

- Functional login/logout buttons.

The screenshot shows the 'LOGIN' page in the SHE {CODES} NEWS application. The header is identical to the previous screenshot, with the site name and navigation links. Below the header is a yellow bar with the word 'LOGIN' in white. The main form area is purple and contains the following fields:

- Username:** [input field]
- Password:** [input field]

Below the password field are two yellow buttons: 'Login' and 'Create Account'.

- Account view so authors can see their profile information.

The screenshot shows the 'VIEW ACCOUNT INFORMATION' page. At the top, there is a navigation bar with the site logo 'SHE {CODES} NEWS' on the left and a user menu on the right containing links for 'Home', 'Hannah's Profile', 'My Stories', and 'Logout'. Below the navigation bar is a search bar with the placeholder text 'Story by Author' and a 'Search' button. The main content area has a yellow header with the text 'VIEW ACCOUNT INFORMATION'. Below this, the user's account details are listed: 'Username : Hannah', 'Email : hannah@example.com', 'First Name :', and 'Second Name :'. At the bottom of the account details, there are two yellow buttons: 'Change Password' and 'Edit Profile'.

Home  
Hannah's Profile  
My Stories Logout

Story by Author  
Search

VIEW ACCOUNT INFORMATION

Username : Hannah  
Email : hannah@example.com  
First Name :  
Second Name :

Change Password Edit Profile

- Create Account functionality, so a new user can sign up to be an author.

The screenshot shows the 'CREATE ACCOUNT' page. At the top, there is a navigation bar with the site logo 'SHE {CODES} NEWS' on the left and a user menu on the right containing links for 'Home' and 'Login'. Below the navigation bar is a search bar with the placeholder text 'Story by Author' and a 'Search' button. The main content area has a yellow header with the text 'CREATE ACCOUNT'. Below this, there is a purple form with the following fields and labels: 'First name: [input] Optional.', 'Last name: [input] Optional.', 'Username: [input] Required. 150 characters or fewer. Letters, digits and @/./+/-/\_ only.', 'Email: [input] Required. Valid email address required.', and 'Password: [input]'. Below the password field, there are four bullet points listing password requirements: 'Your password can't be too similar to your other personal information.', 'Your password must contain at least 8 characters.', 'Your password can't be a commonly used password.', and 'Your password can't be entirely numeric.'

Home Login

Story by Author  
Search

CREATE ACCOUNT

First name: [input] Optional.  
Last name: [input] Optional.  
Username: [input] Required. 150 characters or fewer. Letters, digits and @/./+/-/\_ only.  
Email: [input] Required. Valid email address required.  
Password: [input]

- Your password can't be too similar to your other personal information.
- Your password must contain at least 8 characters.
- Your password can't be a commonly used password.
- Your password can't be entirely numeric.

- View stories by a particular author.



## STORIES BY AUTHOR

### You searched for Author Name Consisting - Han

All stories by this Author are as below:

Author : Hannah  
Title: Why not both?



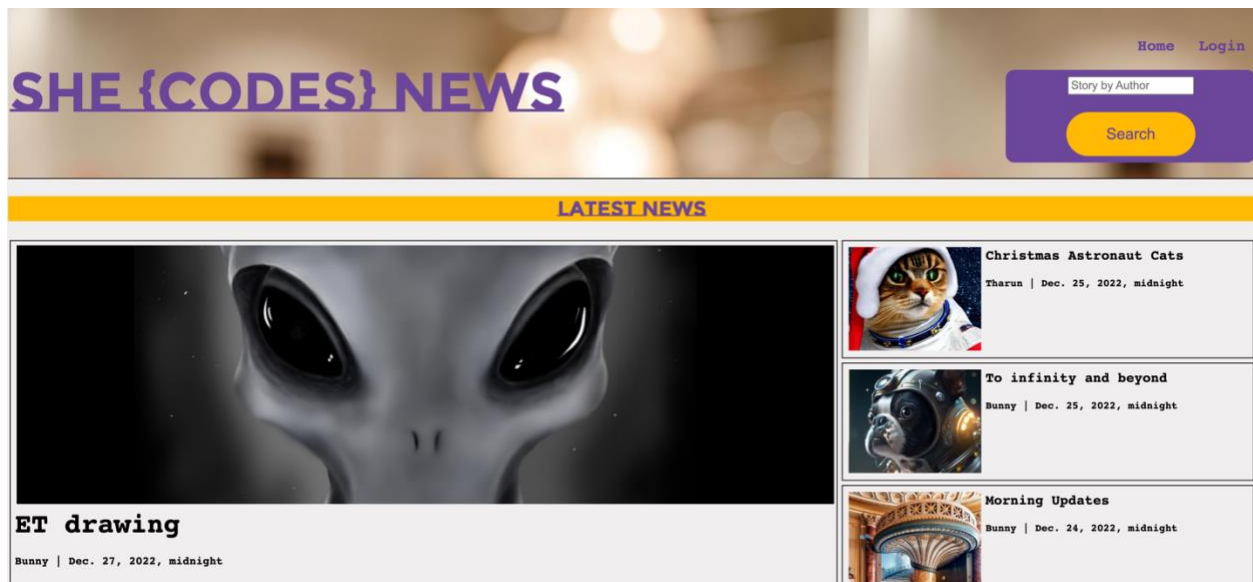
## STORIES BY AUTHOR

### You searched for Author Name Consisting - Swa

All stories by this Author are as below:

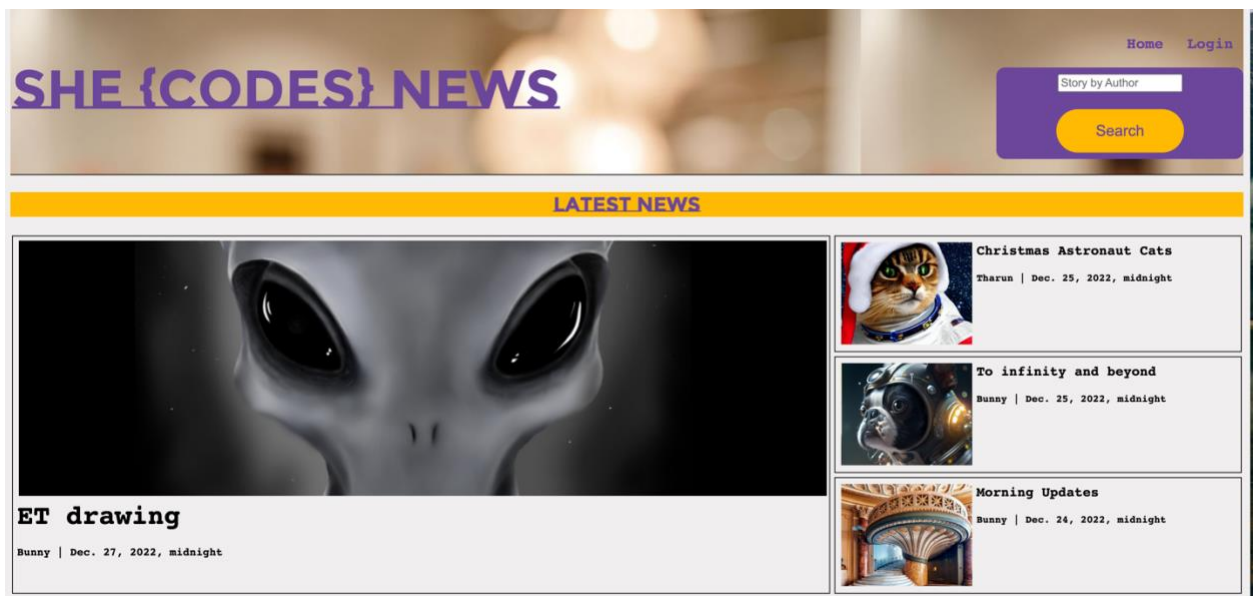
- Show/Hide the relevant information and buttons based on whether the user is logged in/out (e.g.

should only be able to see the button to create a new story if I am logged in).



- Enable/Disable the relevant features based on whether the user is logged in/out (e.g. should only be

able to create a new story if I am logged in). – Not able to Create / Edit/ Delete -Stories if not logged in



- Add the ability to update and delete stories.

# SHE {CODES} NEWS

[Home](#) [KVC's Profile](#) [My Stories](#) [Logout](#)

DELETE STORY PAGE

Are you sure you want to delete "chocolate bar wafer bear claw" ?

# SHE {CODES} NEWS

[Home](#) [KVC's Profile](#) [My Stories](#) [Logout](#)

EDIT/UPDATE STORY

Title:

Pub date:  ☐

Image url:

Content: