



**SALES OVERVIEW**

**PROFIT REPORT**



## SALES OVERVIEW

Year

2014

HOME

SALES OVERVIEW

PROFIT REPORT

92M

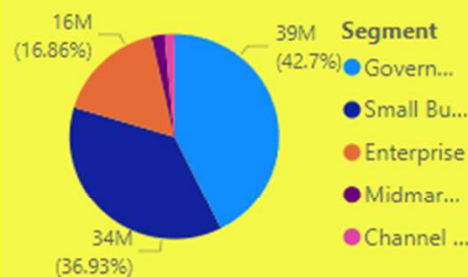
Sum of Sales



99M

Sum of Gross Sales

### TOTAL SALES BY SEGMENT



### Sum of Sales by Product



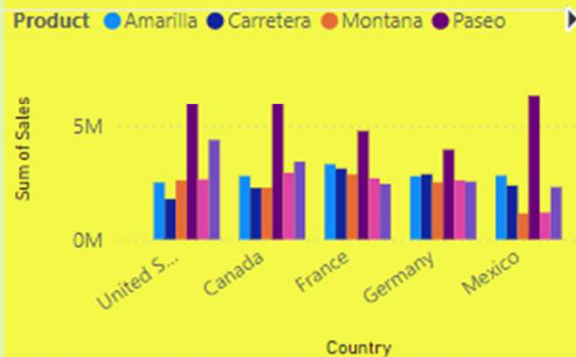
### Sum of Sales and Sum of Year by Product



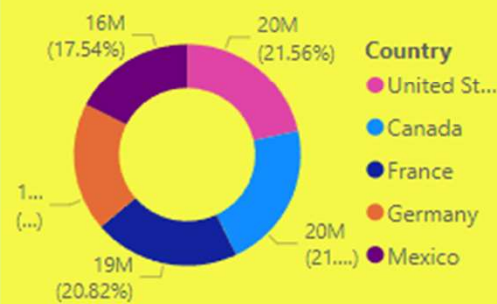
### Sum of Sales by Month Name



### Sum of Sales by Country and Product



### SALES BY COUNTRY





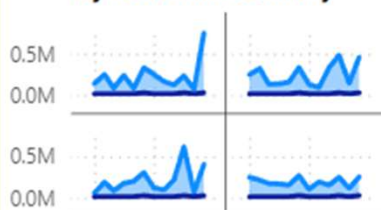
## PROFIT REPORT

HOME

SALES  
OVERVIEW

PROFIT REPORT

Sum of Profit and Sum of Year  
by Date and Country



13M

Sum of Profit

Year

2014

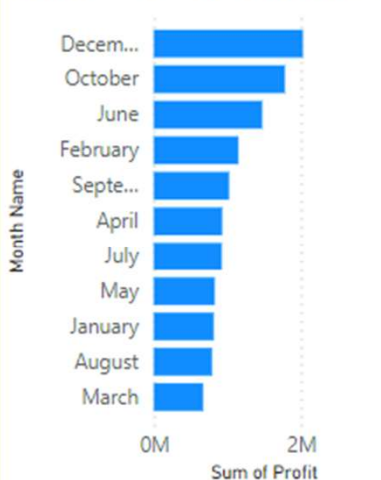
Country

☐ Canada

☐ France

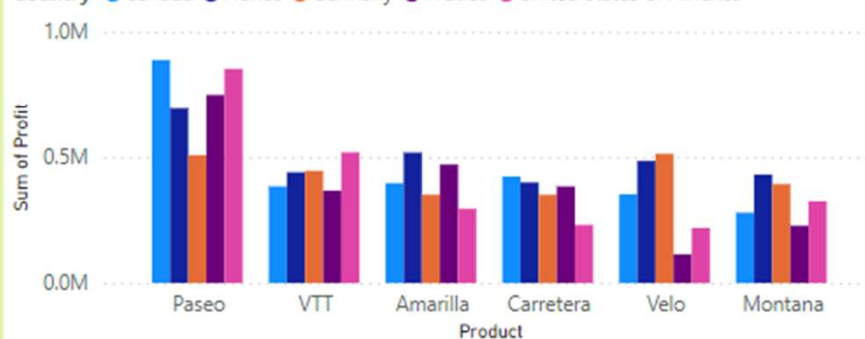
☐ Germany

Sum of Profit by Month Name



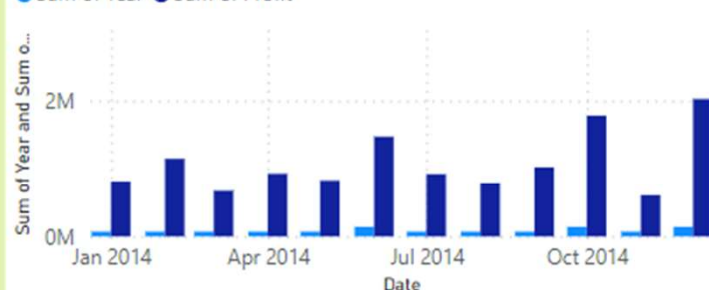
Sum of Profit by Product and Country

Country ● Canada ● France ● Germany ● Mexico ● United States of America



Sum of Year and Sum of Profit by Date

● Sum of Year ● Sum of Profit



Total units sold and Sum of Profit by Date

