

SALES DASHBOARD



City

All

Sub Category

All

Product Category

All

Product Name

All

REFRESH



Year

20192020>

Month

AprAugDecFebJanJulJunMarMayNovOctSep

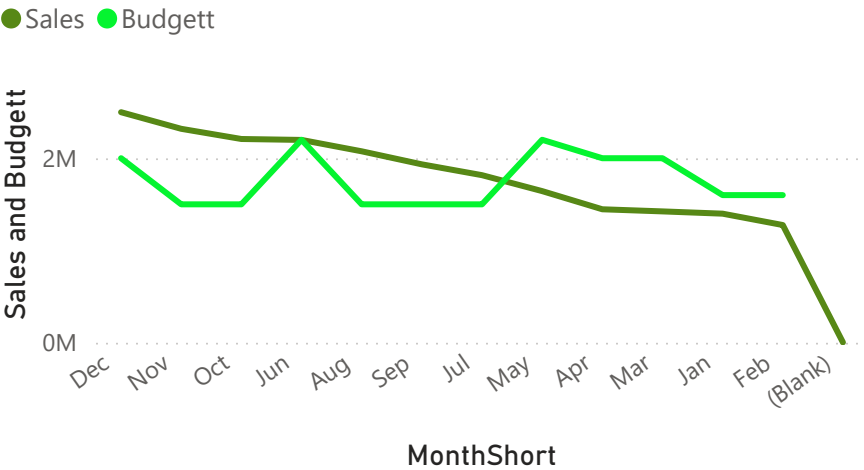
Sales Vs Budget

22,239,730

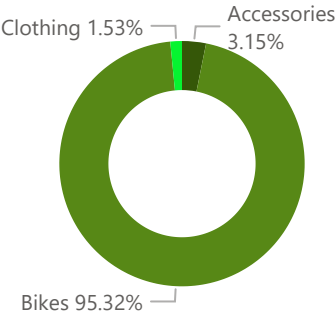
21,100,000.00

1,139,730.26 ↑

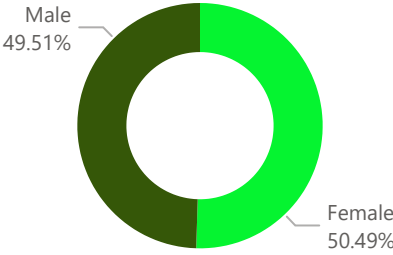
Sales and Budget by Month



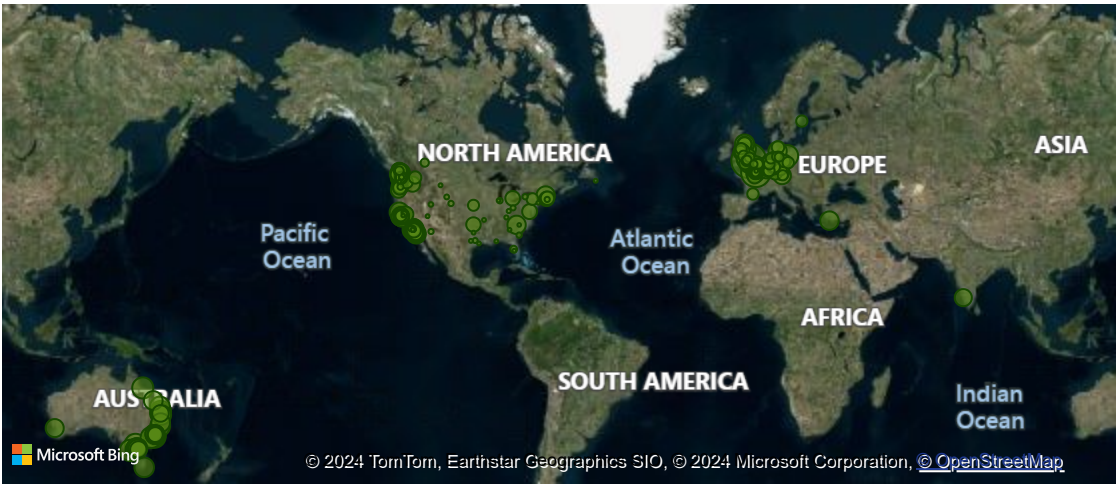
Sales by Product Category



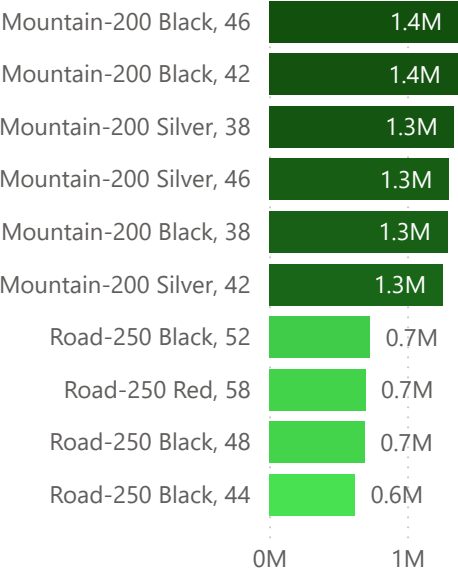
Sales by Gender



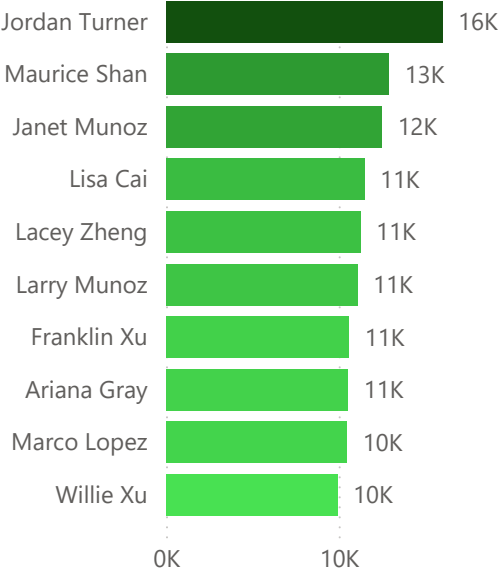
Sales by Customer City



Sales by Top 10 Products



Sales by Top 10 Customers



PRODUCT DASHBOARD

Year

20192020

Month

AprAugDecFebJanJulJunMarMayNovOctSep

City

All

Sub Category

All

Product Category

All

Product Name

All

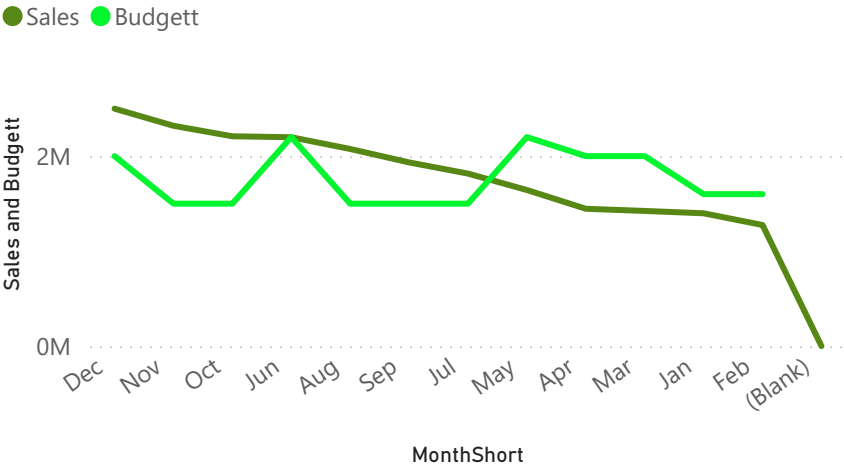
2,22,39,730

Sales

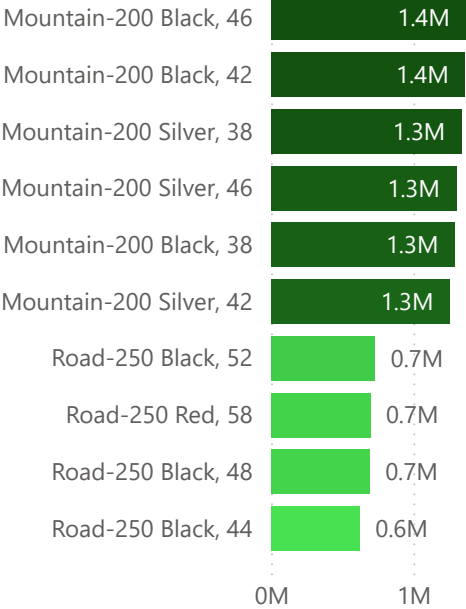
2,11,00,000

Budget

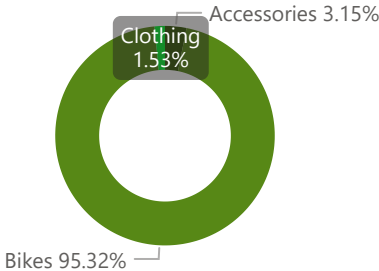
Sales and Budget by Month



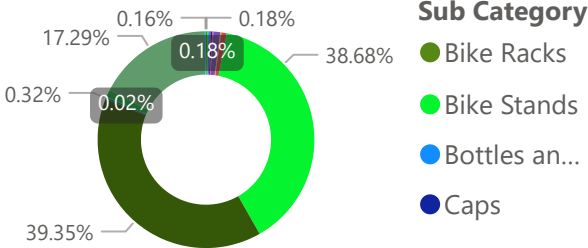
Sales by Top 10 Products



Sales by Product Category



Sales by Product Sub Category



Product Category	April	August	December	February	January	July	June	March	May	November	October	
<div><div></div>Accessories</div>	51,722	59,737	67,930	46,246	49,421	58,002	62,527	55,339	57,877	67,268	66,168	
All-Purpose Bike Stand	4,134	2,862	2,067	2,544	3,021	2,703	3,816	3,180	3,816	3,657	4,929	
Bike Wash - Dissolver	541	612	755	477	549	747	668	580	549	700	557	
Fender Set - Mountain	3,715	3,583	4,660	2,967	3,495	4,418	4,220	3,319	3,737	4,616	4,242	
Hitch Rack - 4-Bike	2,160	3,120	3,720	2,520	3,960	2,400	3,120	4,200	3,000	4,560	3,360	
HL Mountain Tire	3,010	4,130	4,935	3,185	3,150	4,410	4,165	3,990	4,480	5,565	3,885	
HL Road Tire	2,673	2,380	2,021	2,315	2,836	2,478	2,086	2,152	2,380	2,021	2,608	
Hydration Pack - 70 oz.	3,079	3,849	4,454	2,365	2,695	3,519	3,189	3,519	3,079	3,849	3,024	
LL Mountain Tire	1,699	1,899	1,799	1,724	1,674	1,799	2,124	1,649	1,624	1,399	2,174	
Total	2,854	14,46,358	20,74,983	24,98,862	12,75,489	13,98,749	18,16,234	21,98,338	14,23,390	16,43,471	23,18,876	22,08,453

REFRESH



CUSTOMER DASHBOARD

Year

201920202021

Month

AprAugDecFebJanJulJunMarMayNovOctSep

City

All

Sub Category

All

Product Category

All

Full Name

All

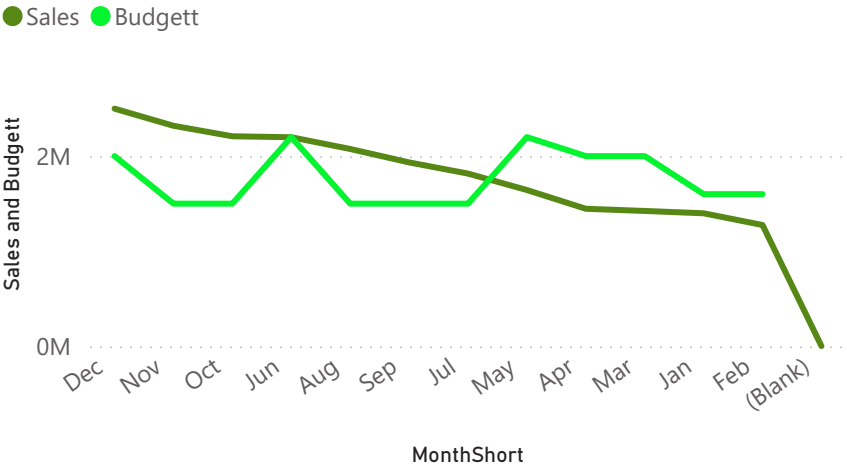
2,22,39,730

Sales

2,11,00,000

Budget

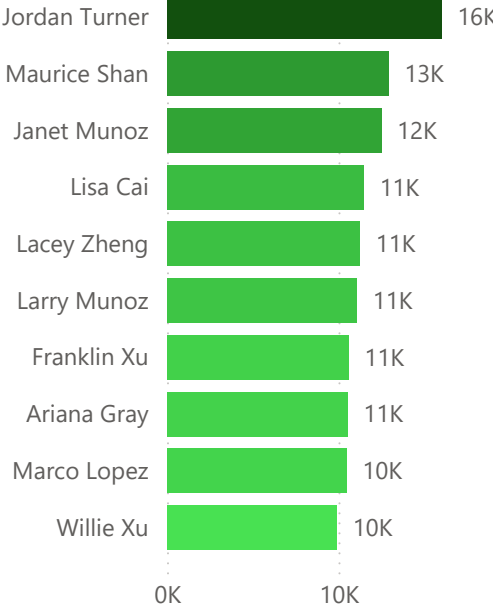
Sales and Budget by Month



Sales by Customer City



Sales by Top 10 Customers



Full Name	Apr	Aug	Dec	Feb	Jan	Jul	Jun	Mar	May	Nov	Oct	Sep	Total
Aaron Adams	118												118
Aaron Alexander			70										70
Aaron Baker												1,751	1,751
Aaron Bryant	59					75							134
Aaron Butler			15										15
Aaron Campbell												1,155	1,155
Aaron Carter			40										40
Aaron Chen						40							40
Aaron Coleman			62										62
Aaron Collins										2,469			2,469
Aaron Diaz								2,451					2,451
Aaron Edwards							94						94
Aaron Evans							2,433						2,433
Total	14,46,358	20,74,983	24,98,862	12,75,489	13,98,749	18,16,234	21,98,338	14,23,390	16,43,471	23,18,876	22,08,453	19,33,673	2,22,36,876

REFRESH

