

Credit Card Transaction Report

Revenue

57M

Amount

46M

Interest

8M

Count

667K

Gold

Silver

Blue

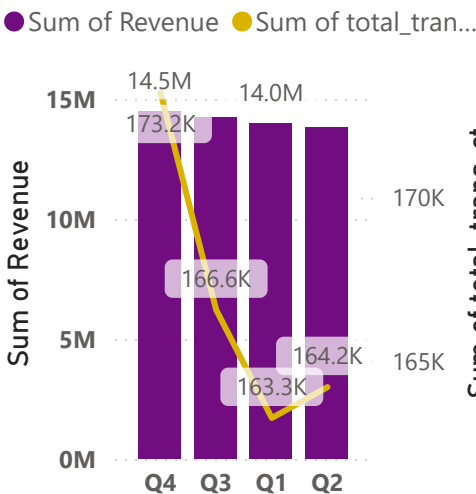
Platinum

week_start_date

All

card_category	Sum of Revenue	Sum of total_trans_amt	Sum of interest_earned
Blue	47188612	37840749	6614173
Gold	2533682	2091362	384755
Platinum	1135608	953314	161629
Silver	5659109	4647596	821923
Total	56517011	45533021	7982480

QTR Revenue and Total Trans Count



Q4

Q3

Q2

Q1

F


M

Low

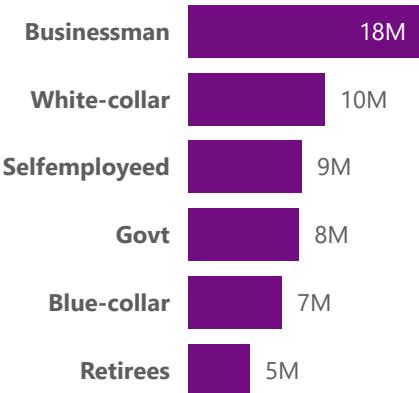
Med

High

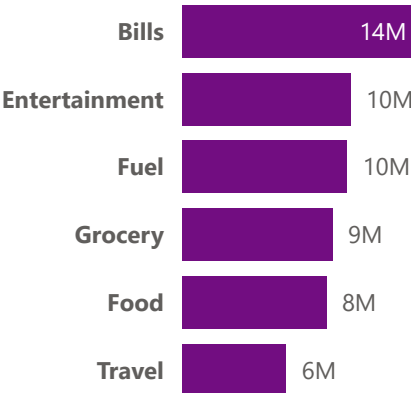
Revenue by Card Category



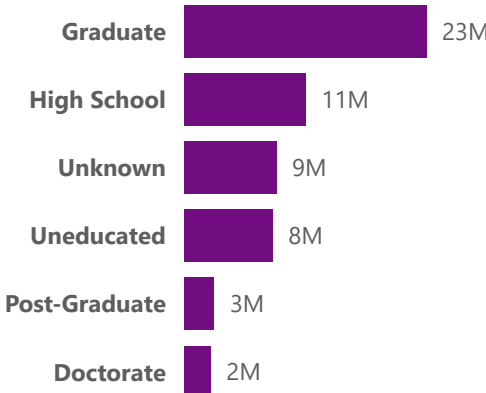
Revenue by Customer Job




Revenue by Expenditure type



Revenue by Education Level



Revenue by Use Chip





Credit Card Customer Report

Revenue

57M

Amount

46M

Income

588M

CSS

3.19

Swipe

Online

Chip

M

31M

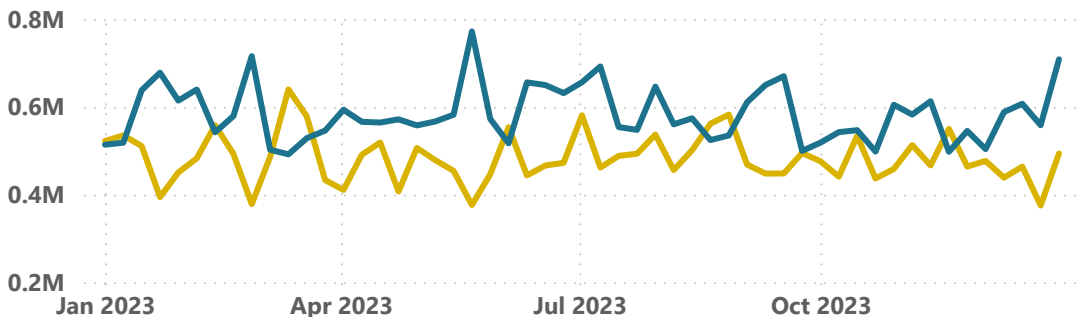
F

26M

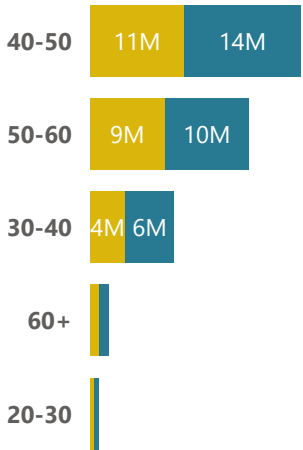
week_start_date

All

Revenue by Week



Revenue by Age Group



Gold

Silver

Blue

Platin...

Q4

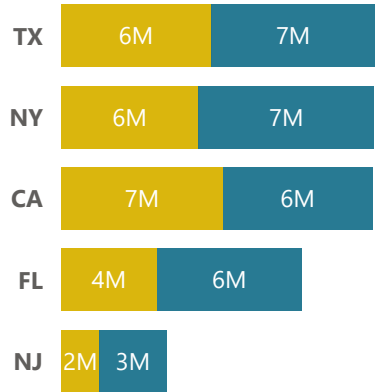
Q3

Q2

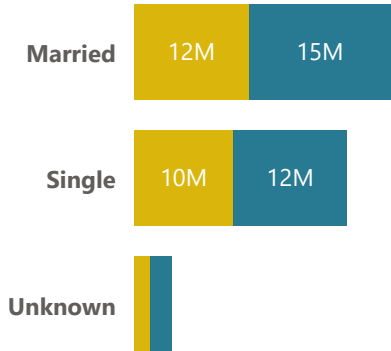
Q1

customer_job	Sum of Revenue	Sum of income
Blue-collar	7040606	73516911
Businessman	17697472	190350431
Govt	8335534	90834727
Retirees	4617448	49619308
Selfemployeed	8542826	77659931
White-collar	10283124	105618475
Total	56517011	587599783

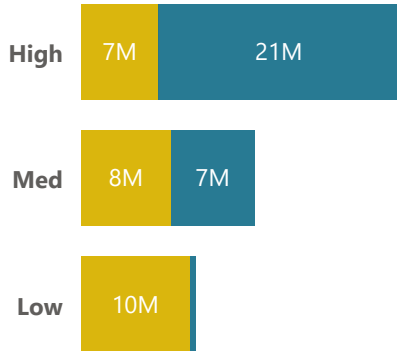
Top 5 States



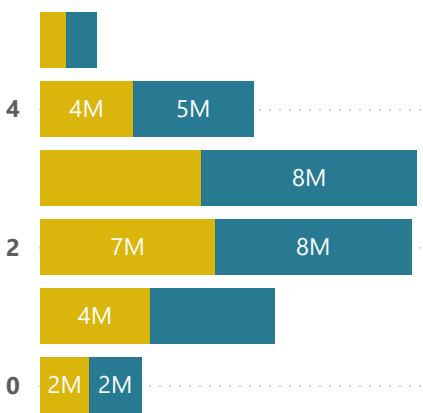
Revenue by Marital Status



Revenue by Income Group



Revenue by Dependent Count



Revenue by Education Level

