



ANALYSIS OF HEALTHCARE



Sum of diagnosis_count

7K

Count of Treatment Count

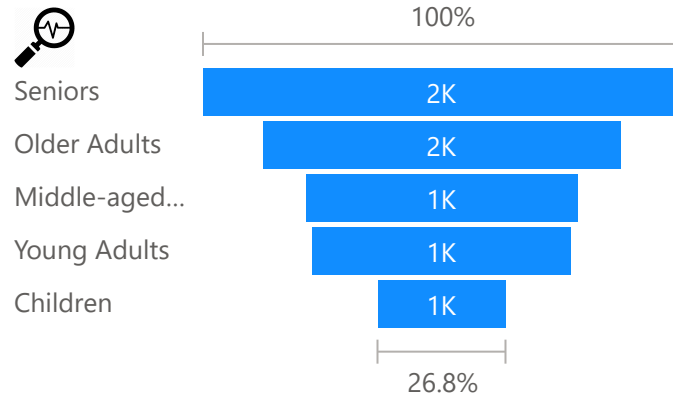
97

Average of allergy_count

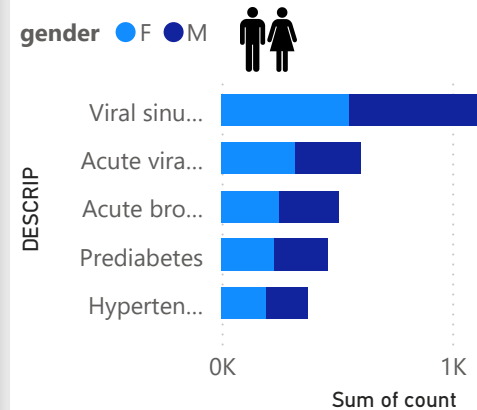
138.16

count	ethnicity	
17	mexican	
22	central_american	
23	west_indian	
26	swedish	
27	scottish	
33	russian	

Sum of diagnosis_count by age_group



Sum of count by DESCRIP and gender

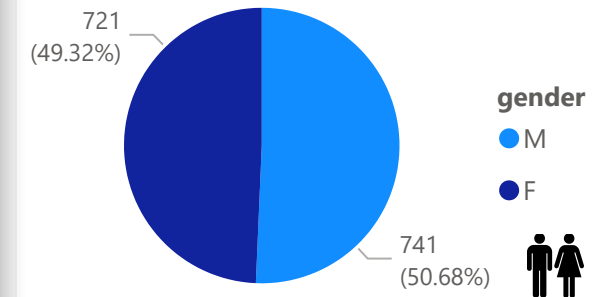


Most common treatment

Treatment Count, treatment

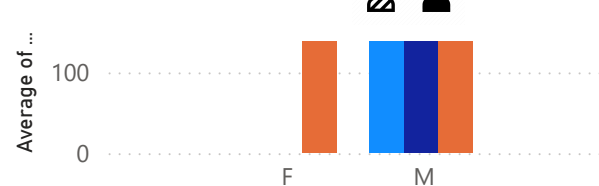
- ☐ 1
- ☐ 2
- ☐ 3
- ☐ 4
- ☐ 5
- ☐ 6

Sum of People by gender

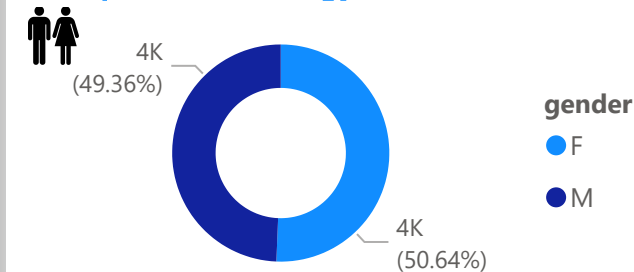


Average of allergy_count by gender and race

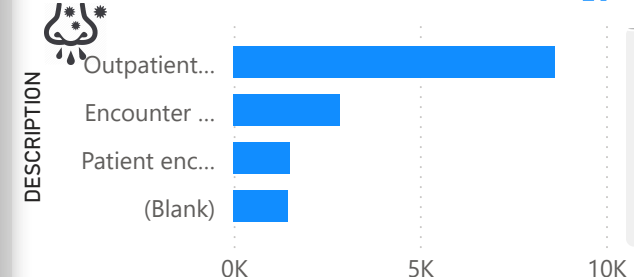
race ● asian ● black ● white



most prevalent allergy in male and female



Number of occurrences for reach allergy



most common condition of disorder

