

Credit Card Transaction Report

Revenue
55M

Total Intrest
45M

Amount
8M

Transc Count
656K

card_category	Sum of Revenue	Sum of total_trans_amt	Sum of interest_earned
Blue	46139398	36957875	6495888
Gold	2454072	2024078	373784
Platinum	1135608	953314	161629
Silver	5586332	4586746	812081
Total	55315410	44522013	7843382

Q4

Q3

Q2

Q1

week_start_date

All

F

M

Silver

Blue

Gold

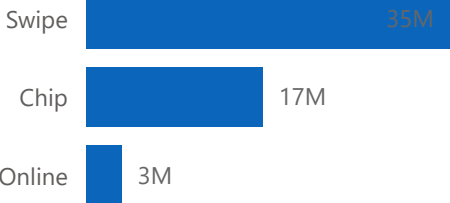
Platinum

Med

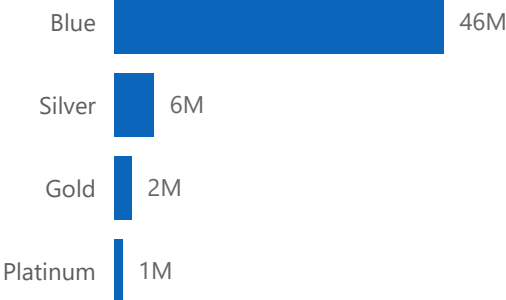
Low

High

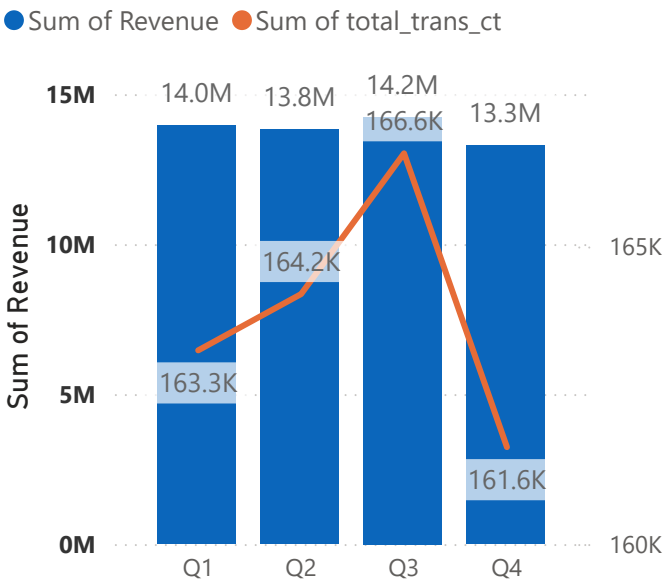
Revenue by Card Type



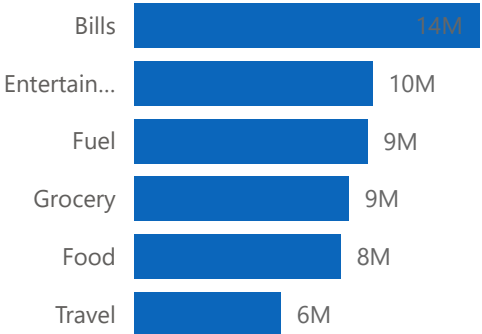
Revenue by Card Type



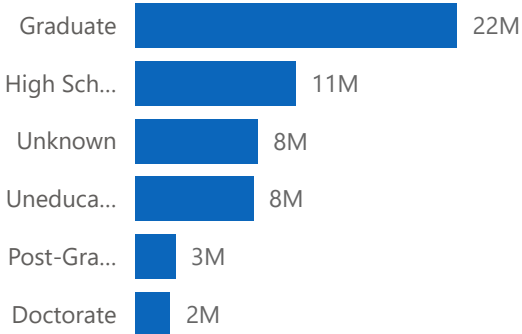
QTR Revenue and Total trans count



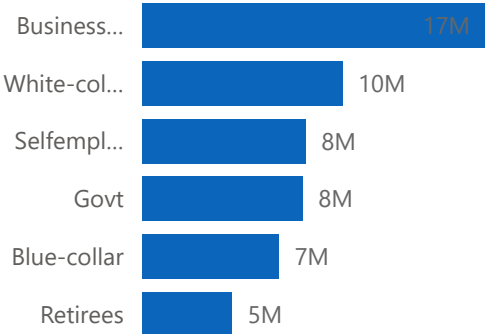
Revenue by exp_type



Revenue by Education_type



Revenue by Customer_Job



Credit Card Customer Report

Revenue

55M

Total Intrest

45M

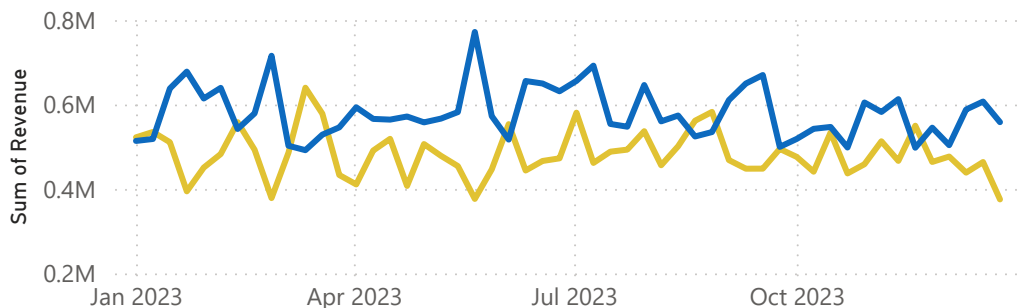
Income

576M

CSS

3.19

Revenue by Week



Q4

Q3

Q2

Q1

week_start_date

All

M

30M

F

25M

Swipe

Online

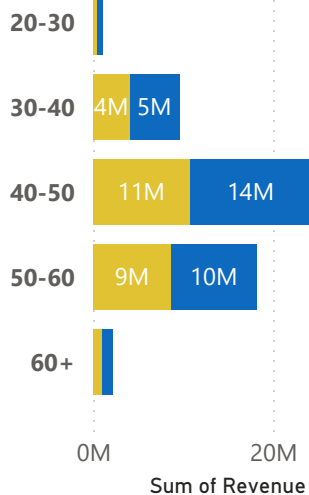
Chip

Silver

Blue

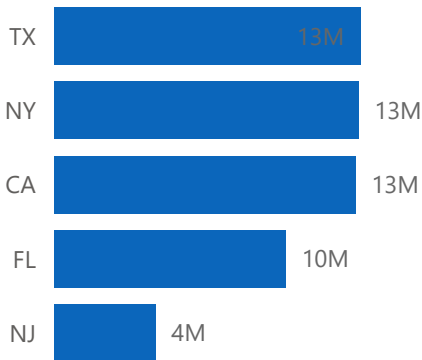
Gold

Platinum

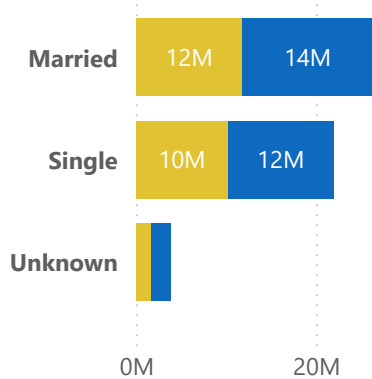


customer_job	Sum of Revenue	Sum of interest_earned	Sum of income
Blue-collar	6904279	952801	7226215
Businessman	17387832	2539390	18695991
Govt	8111701	1160016	8877398
Retirees	4535184	630359	4867503
Selfemployed	8261758	1119742	7531328
Total	55315410	7843382	57591443

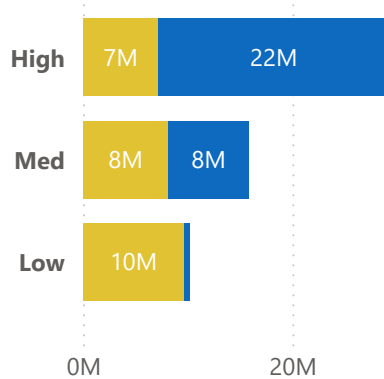
Top 5 States



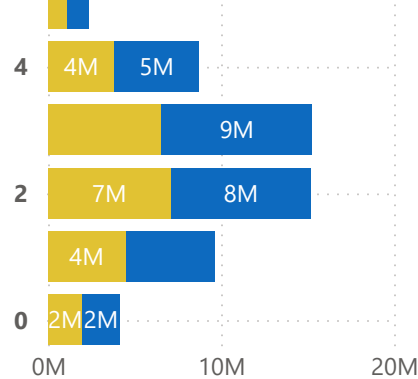
Revenue by Marital Status



Revenue by Income Group



Revenue by Dependent



Revenue by Education

