

HR ANALYTICS DASHBOARD

Education Field

(All)

Employee Count

1,470

Attrition count

237

Attrition rate

16.12%

Active employees

1,233

Avg. Age

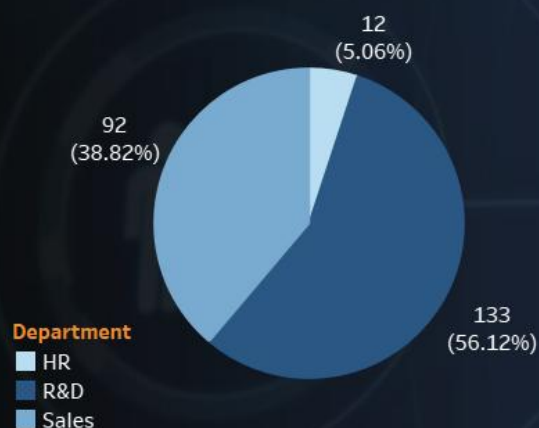
37

Attrition by Gender

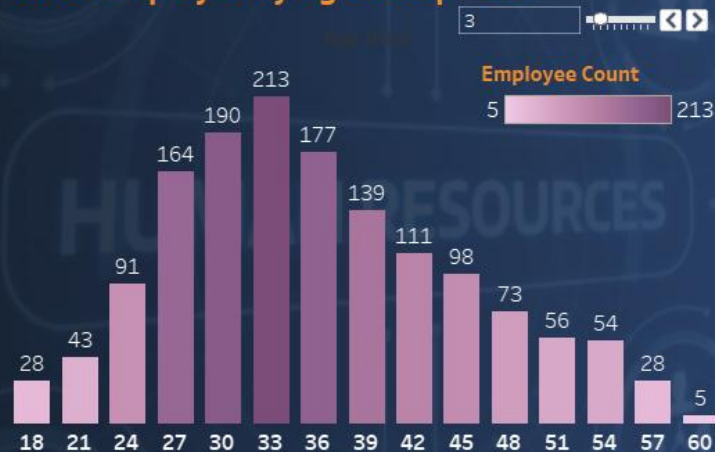
Female 87

Male 150

Department wise Attrition




No of Employee by Age Group



Job satisfaction Rating

Job Role	Job Satisfaction				Grand ..
	1	2	3	4	
Healthcare Represe..	26	19	43	43	131
Human Resources	10	16	13	13	52
Laboratory Technici..	56	48	75	80	259
Manager	21	21	27	33	102
Manufacturing Direc..	26	32	49	38	145
Research Director	15	16	27	22	80
Research Scientist	54	53	90	95	292
Sales Executive	69	54	91	112	326
Sales Representative	12	21	27	23	83
Grand Total	289	280	442	459	1,470

Education field wise Attrition



Attrition Rate for Different Age Group

