

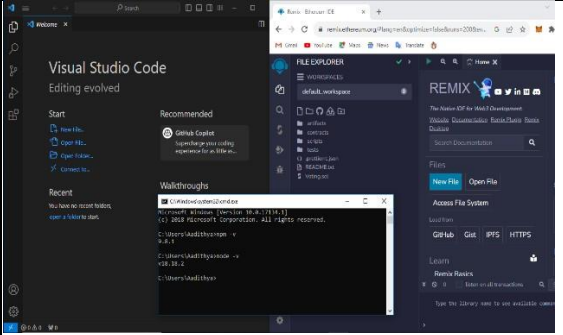
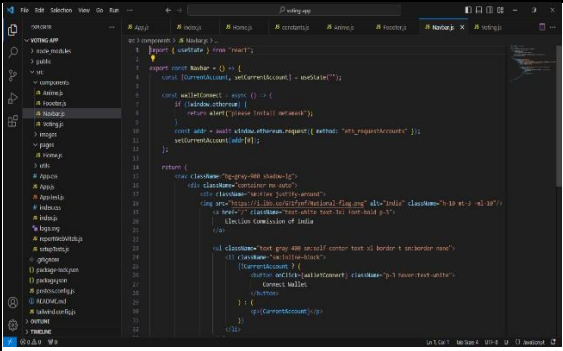
## Project Development Phase

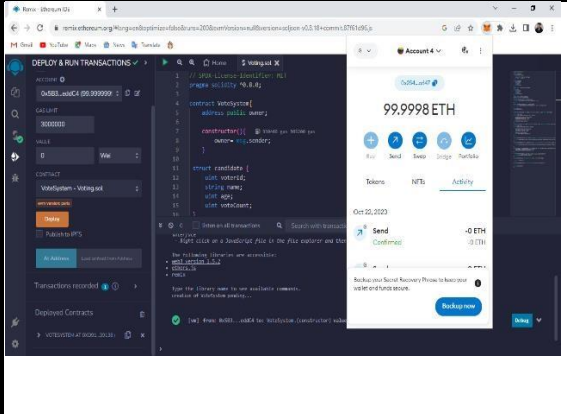
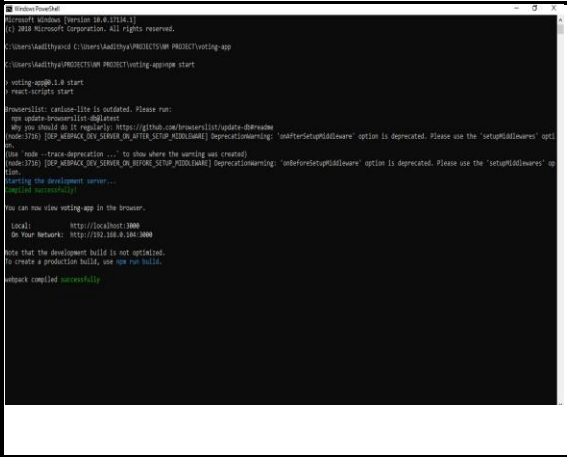
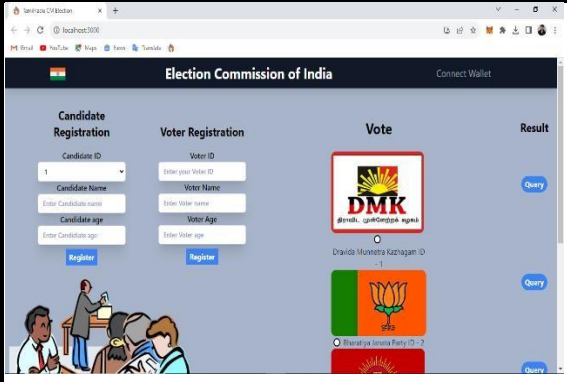
### Model Performance Test

|               |                                      |
|---------------|--------------------------------------|
| Date          | 30 October 2023                      |
| Team ID       | NM2023TMID11539                      |
| Project Name  | ELECTRONIC VOTING SYSTEM- BLOCKCHAIN |
| Maximum Marks | 10 Marks                             |

#### Model Performance Testing:

Project team shall fill the following information when working for blockchain.

| S.No. | Parameter             | Values                      | Screenshot   |
|-------|-----------------------|-----------------------------|--|
| 1.    | Information gathering | Setup all the Prerequisite: |  |
| 2.    | Extract the zip files | Open to vs code             |  |

|    |   |  |  |
|----|---|--|--|
| 3. | Remix Ide<br><br>platform<br><br>explorting . | Deploy the smart contract code<br><br>Deploy and run the transaction.<br>Byselecting the environment -<br>inject the MetaMask .                                    |    |
| 4  | Open file explorer                            | Open the extracted file and click<br>onthe folder.<br><br>Open src, and search for utiles.<br><br>Open cmd enter commands<br><br>1.npm install<br><br>2. npm start |   |
| 5  | LOCAL HOST<br><br>IP ADDRESS                  | Copy the address and open it to<br>chrome so you can see the front<br>end of your project.   |  |