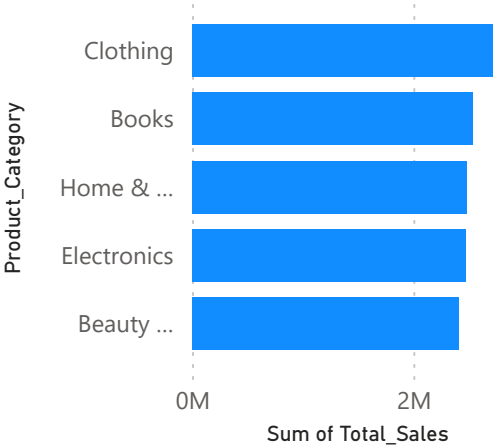
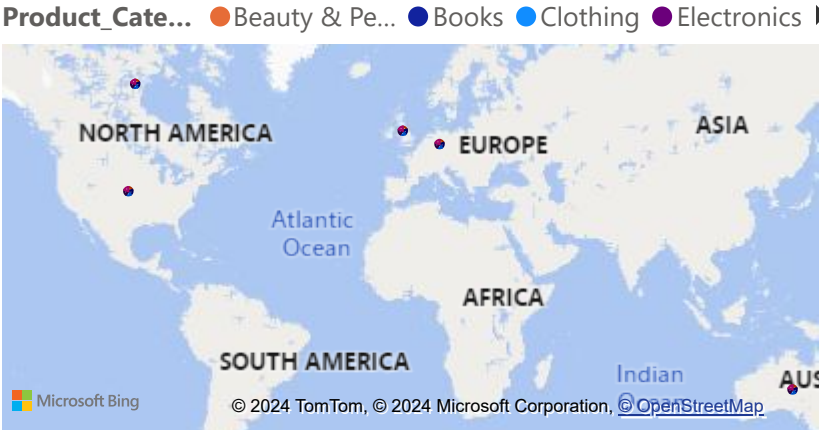


Sum of Total_Sales by Product_Category

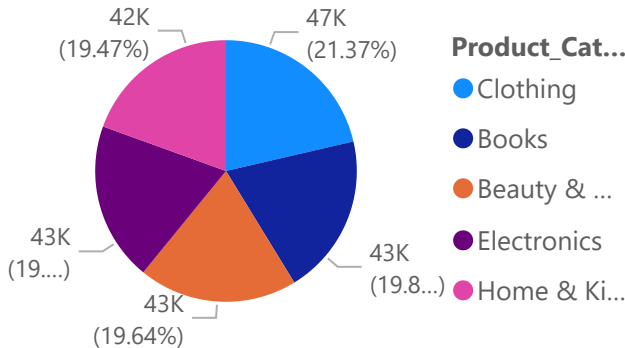


Customer_Country and Product_Category



Sum of Total_Sales	Sum of Unit_Price	Product_Category	Customer_Country
528,453.96	52,095.51	Beauty & Personal Care	Australia
499,925.92	52,132.37	Beauty & Personal Care	Canada
388,187.59	39,844.88	Beauty & Personal Care	Germany
497,313.67	49,486.68	Beauty & Personal Care	UK
494,162.85	49,313.82	Beauty & Personal Care	USA
573,095.86	54,654.66	Books	Australia
548,029.37	49,237.93	Books	Canada
502,067.73	52,943.81	Books	Germany
513,840.72	47,322.92	Books	UK
400,287.70	44,438.67	Books	USA
608,286.45	62,868.12	Clothing	Australia
			Canada

Sum of Customer_Age by Product_Category



Sum of Quantity by Customer_Gender and Product_Category

