

# LP\_Practice\_IsPalinPossible

SHERIN N S | 10 Feb 2023



Finish State: Normal

Test Taken on: February 10, 2023 12:08:47 PM IST



SHERIN N S

sherinn.s.2020.cse@ritchennai.edu.in

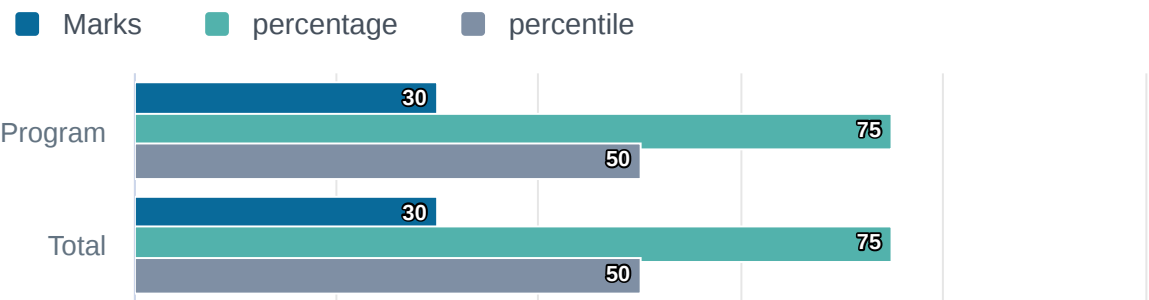
Overall Summary

30 Marks Scored  
out of 40

75 % 49.75 percentile  
out of 43481 Test Takers

1h 4m 5s Time taken  
of 1hr 5mins

Marks Scored



Attempt Summary

Distribution of questions attempted in a total of 1 question(s).



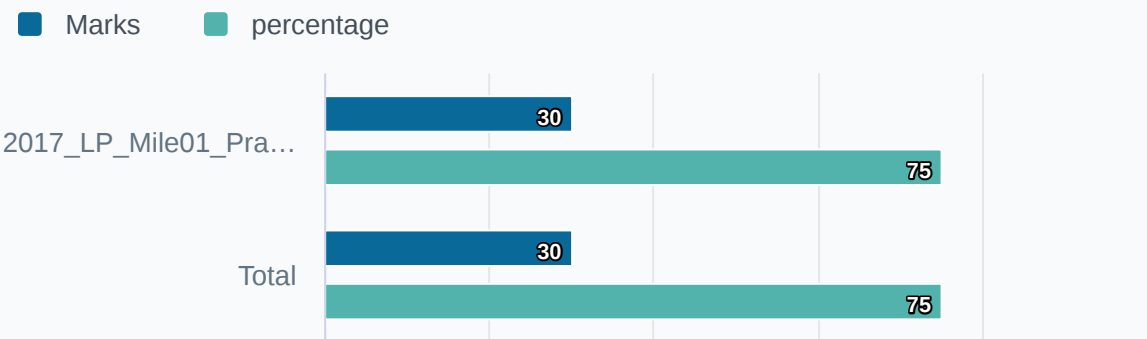
This shows the correctness of questions attempted by the test taker

Correct	0 Ques	0/0 Marks
Incorrect	0 Ques	0/0 Marks
Partially Correct	1 Ques	30/40 Marks
Not Attempted	0 Ques	0/0 Marks

Section-Wise Details

▼ Section 1 Program	question(s) 1 Q.	Time taken 1h 4m 5s (Untimed)	Marks Scored 30 / 40
---------------------------	---------------------	----------------------------------	-------------------------

Marks Scored



Attempt Summary

Distribution of questions attempted in a total of 1 question(s).




■ Partially Correct	1 Ques	30/40 Marks
---------------------	--------	-------------

This shows the correctness of questions attempted by the test taker


Test Log

10th Feb 2023

- 11:02 AM



Started the test with Program
- 12:06 PM



Finished the test

## About the Report

This Report is generated electronically on the basis of the inputs received from the assessment takers. This Report including the AI flags that are generated in case of availing of proctoring services, should not be solely used/relied on for making any business, selection, entrance, or employment-related decisions. Mettl accepts no liability from the use of or any action taken or refrained from or for any and all business decisions taken as a result of or reliance upon anything, including, without limitation, information, advice, or AI flags contained in this Report or sources of information used or referred to in this Report.

