

# CREDIT CARD TRANSACTION REPORT

week\_start\_date

All

F

M

55M

Revenue

45M

TOTAL TRANSACTION AMOU...

7.84M

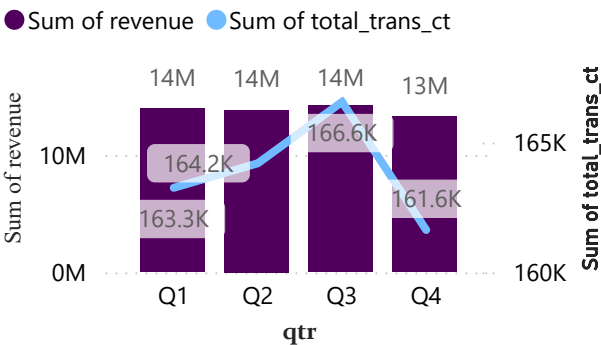
TOTAL INTEREST EARNED

656K

TOTAL TRANSACTION

card_category	Sum of revenue	Sum of total_trans_amt	Sum of interest_earned
Platinum	1135608	953314	1,61,629.05
Gold	2454072	2024078	3,73,784.16
Silver	5586332	4586746	8,12,081.28
Blue	46139398	36957875	64,95,887.74
Total	55315410	44522013	78,43,382.23

Revenue and Total Transaction by qtr



low

med

high

Q4

Q3

Q2

Q1

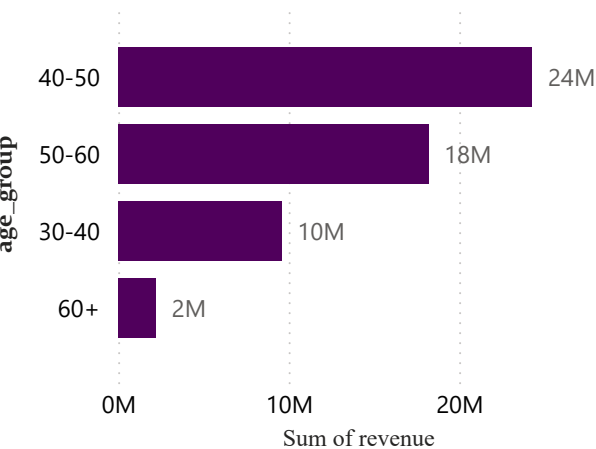
Silver

Blue

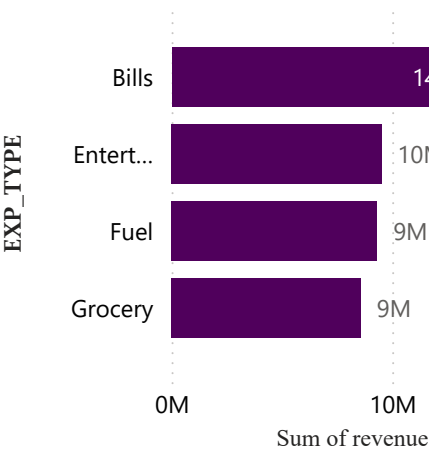
Gold

Platinum

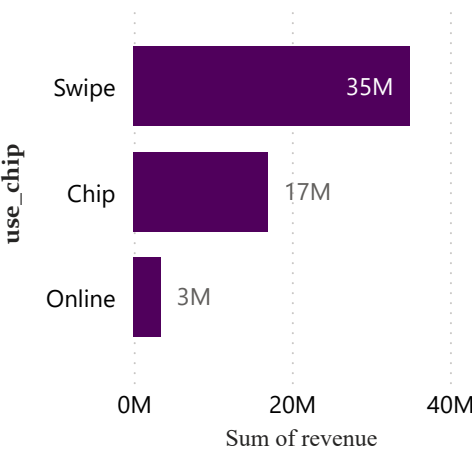
Revenue by age\_group



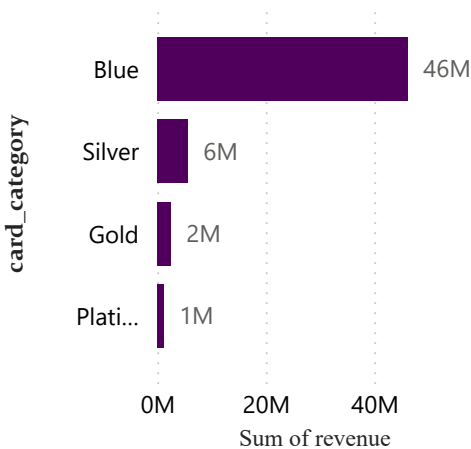
REVENUE BY EXPENDITURE



Revenue by use\_chip



Revenue by card\_category



# CREDIT CARD TRANSACTION REPORT

week\_start\_date

All

M

30M

F

25M

55M

Revenue

56.98K

Average of income

7.84M

TOTAL INTEREST EARNED

3.19

css

high

med

low

Q4

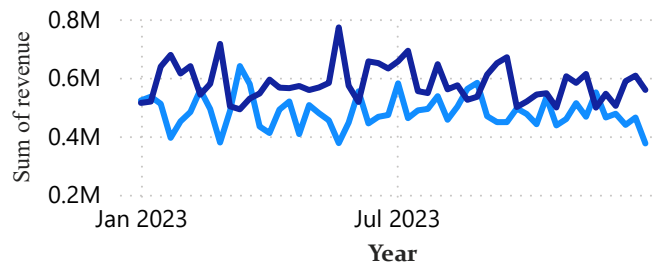
Q3

Q2

Q1

Sum of revenue by Year, Month, Day and gender

gender ● F ● M

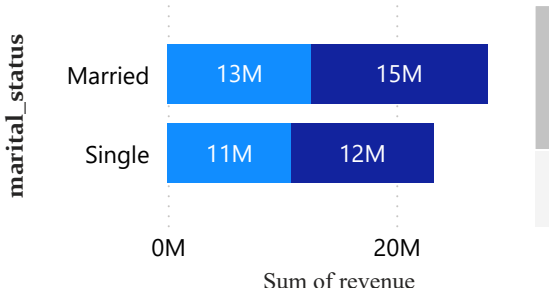


Sum of revenue Sum of total\_trans\_amt Sum of interest\_earned customer\_job

17387832	14285412	25,39,390.31	Businessman
10114656	8221742	14,41,073.93	White-collar
8261758	6395026	11,19,741.81	Selfemployeed
8111701	6507875	11,60,016.37	Govt
6904279	5488838	9,52,800.57	Blue-collar
55315410	44522013	78,43,382.23	

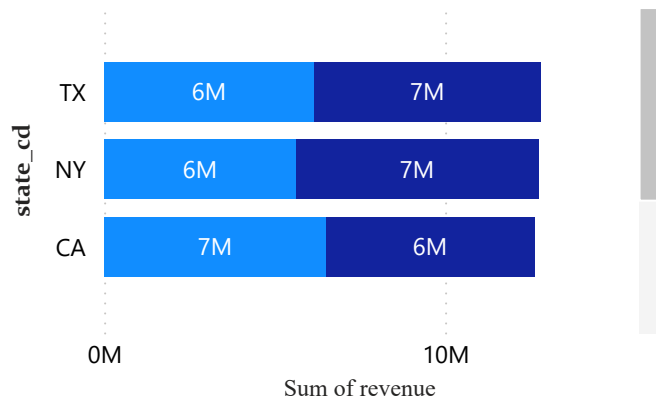
REVENUE BY MARITAL STATUS

gender ● F ● M



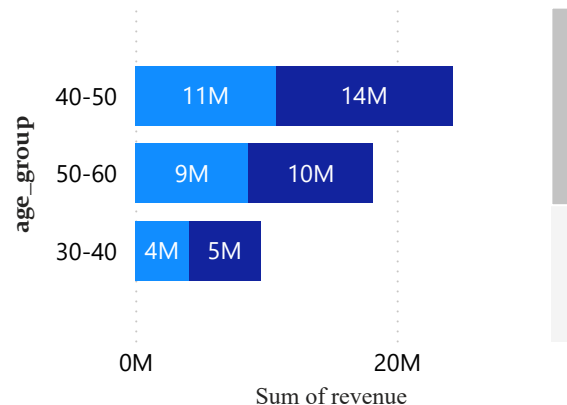
TOP 5 STATES

gender ● F ● M



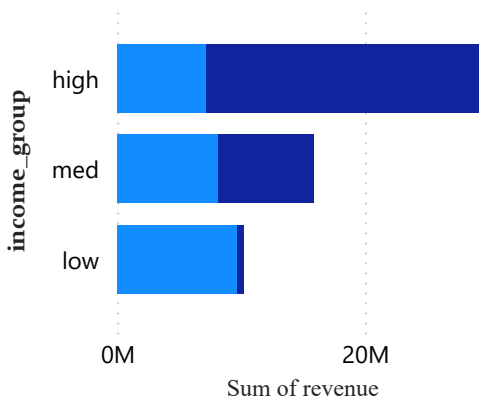
REVENUE BY AGE GROUP

gender ● F ● M



Revenue by Income\_group

gender ● F ● M



Revenue by Education\_level

gender ● F ● M

