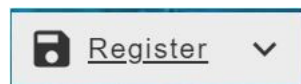


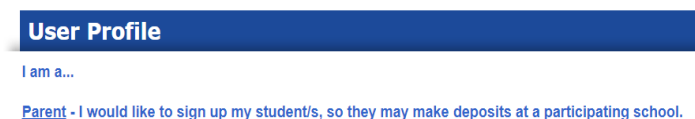


It's Easy to Register Your Children!

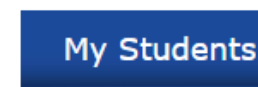
1. Click the **REGISTER** Button



2. Click the **PARENT** link



3. Click '**My Students**' tab which you will see when you finish registration.



4. Click the '**Add Student**' link in the **Student Manager**.



5.

Enter your child's information in the form. **IF YOU DO NOT HAVE A SAVING ACCOUNT for your child yet,** CLICK THE '**I DON'T WANT TO ADD AN ACCOUNT**' LINK. Be sure to select your child's school with **CHANGE SCHOOL** link

▼ Edit Student

Fill out the Student Information below to Add Student. If your student will be making deposits at a participating school, please enter the Account Information.

Student Information	Account Information	I don't want to add an account
First Name: <input type="text"/>	Account Type: <input type="text"/>	Please choose an account type ▼