

# Finance Dashboard

₹ 1.51M    78%    22%    ₹ 326K

Income

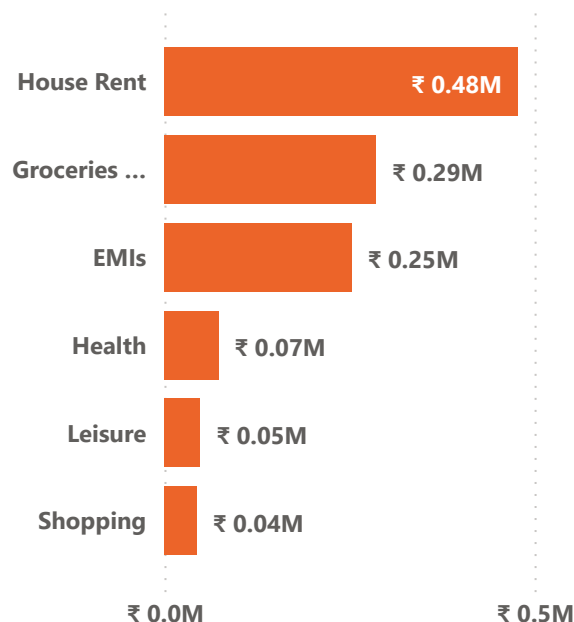
Expense

Savings

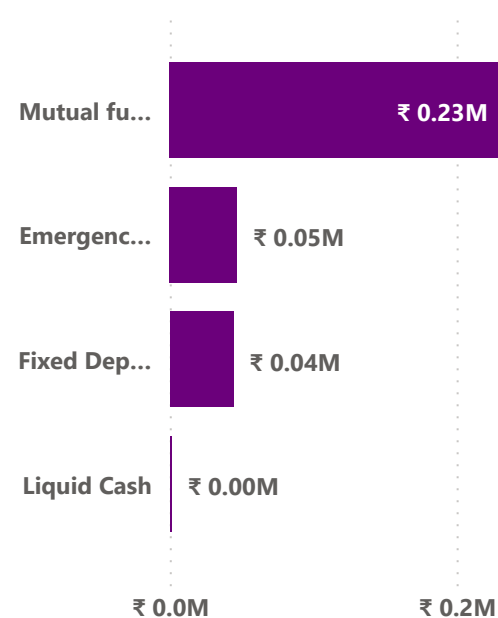
Total Net Worth

All Time    ₹ 1.51M    78%    22%    ₹ 326K

## Where / How do I Spend ?



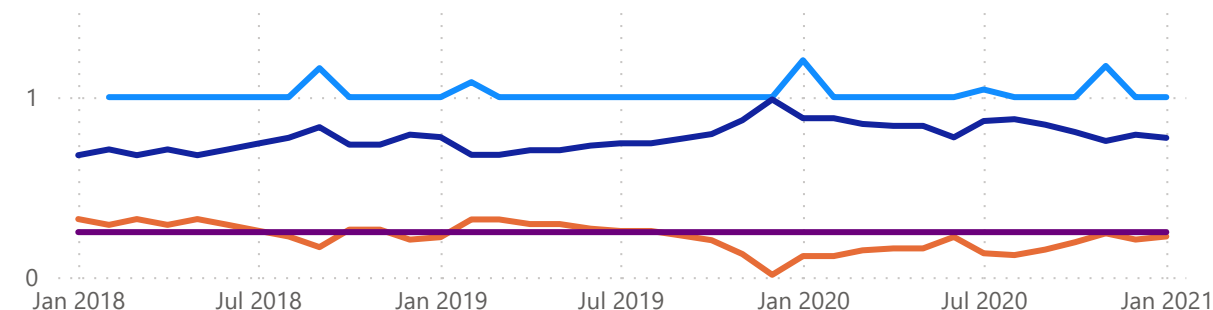
## Where / How do I Save ?



2018    2019    2020    2021    Jan 18    Feb 18    Mar 18    Apr 18    May 18    Jun 18    >

## Do I Spend / Save According What I Earn ?

Income Change MoM %    Expense %    Savings %    Savings Target



Type	2018	2019	2020	2021	Total
<b>Expense</b>	₹ 2,87,500	₹ 3,56,000	₹ 4,94,000	₹ 44,500	₹ 11,82,000
EMIs	₹ 40,000	₹ 77,000	₹ 1,24,000	₹ 12,000	₹ 2,53,000
Groceries & Food	₹ 74,000	₹ 91,000	₹ 1,12,000	₹ 9,000	₹ 2,86,000
Health	₹ 12,000	₹ 21,000	₹ 37,000	₹ 3,000	₹ 73,000
House Rent	₹ 1,32,000	₹ 1,50,000	₹ 1,80,000	₹ 16,000	₹ 4,78,000
Leisure	₹ 16,500	₹ 12,000	₹ 18,500	₹ 1,500	₹ 48,500
Shopping	₹ 13,000	₹ 5,000	₹ 22,500	₹ 3,000	₹ 43,500
<b>Income</b>	₹ 3,92,000	₹ 4,65,000	₹ 5,93,000	₹ 57,500	₹ 15,07,500
Salary	₹ 3,80,000	₹ 4,20,000	₹ 5,33,000	₹ 51,500	₹ 13,84,500
Source 2	₹ 12,000	₹ 45,000	₹ 60,000	₹ 6,000	₹ 1,23,000
<b>Savings</b>	₹ 1,04,500	₹ 1,09,000	₹ 99,000	₹ 13,000	₹ 3,25,500
Emergency Fund	₹ 20,000	₹ 15,000	₹ 9,000	₹ 3,000	₹ 47,000
Fixed Deposit	₹ 18,000	₹ 13,000	₹ 11,000	₹ 2,500	₹ 44,500
<b>Total</b>	₹ 7,84,000	₹ 9,30,000	₹ 11,86,000	₹ 1,15,000	₹ 30,15,000

Total Expense by Date and Component

Component EMI Groceries & Food Health House Rent Leisure Shopping

