

# Task-02

## Data Visualization

Total Customers

1590

Total Sales

12.64M

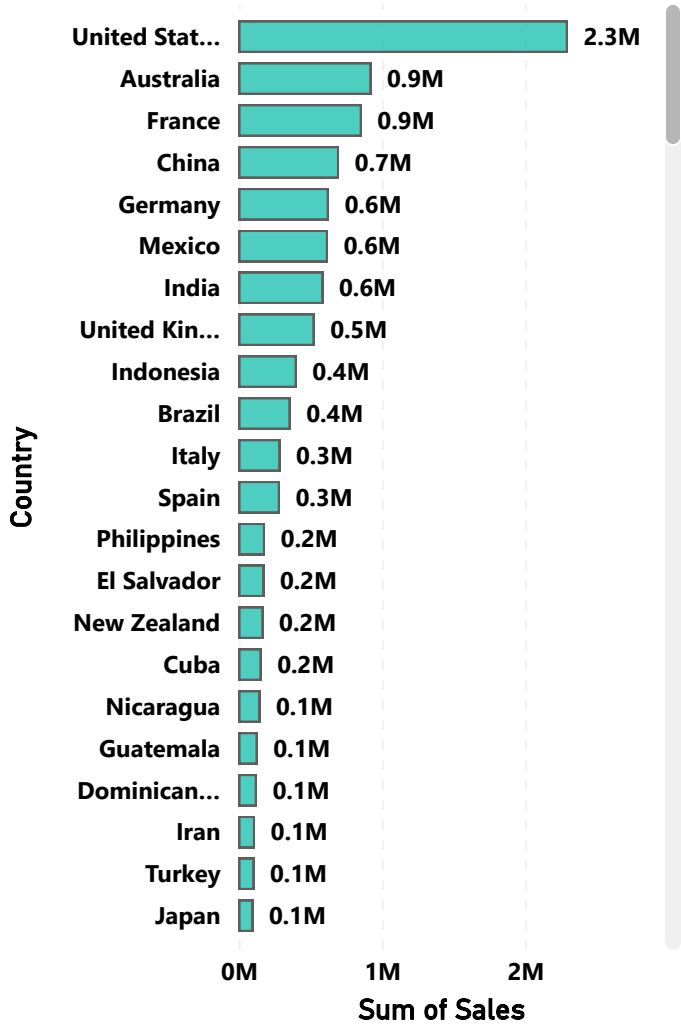
Total Profit

1.47M

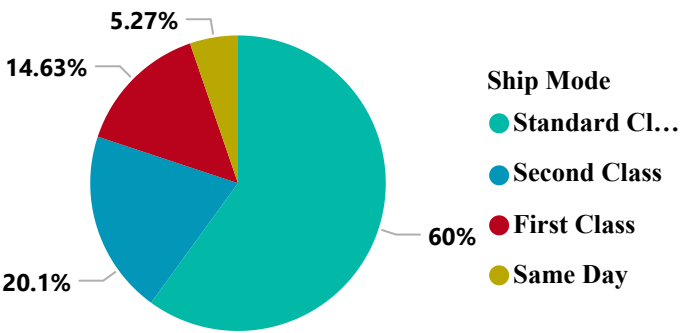
Total Shipping Cost

1.35M

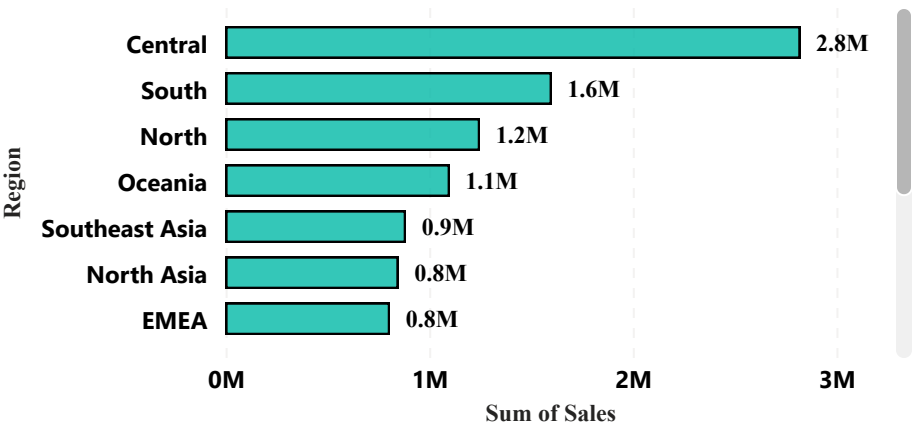
Total Sales by Country



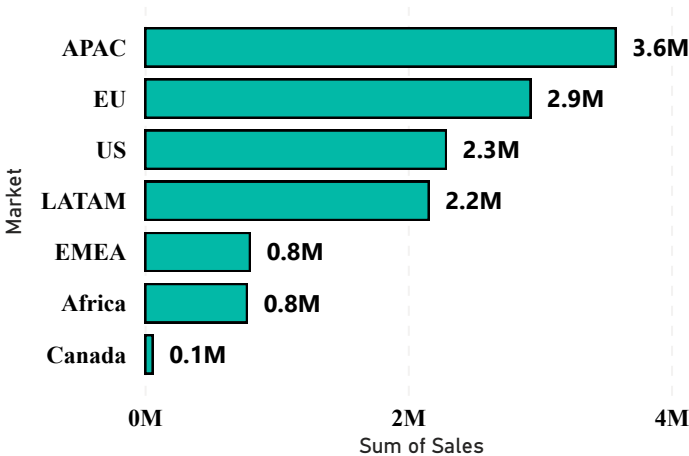
% of shipping based on ship mode



Total sales based on Region



Total sales based on market



Country Sum of Sales

Country	Sum of Sales
United States	2,297,200.86
Australia	925,235.85
France	858,931.08
China	700,562.03
Germany	628,840.03
Mexico	622,590.62
India	589,650.11
United Kingdom	528,576.30
Indonesia	404,887.50
Total	12,642,501.91

Region Sum of Sales

Region	Sum of Sales
Central	2,822,302.52
South	1,600,907.04
North	1,248,165.60
Oceania	1,100,184.61
Southeast Asia	884,423.17
North Asia	848,309.78
EMEA	806,161.31
Africa	783,773.21
Central Asia	752,826.57
West	725,457.82
Total	12,642,501.91