

# Sample Superstore Profit Report

- State
- ☐ Alabama
  - ☐ Arizona
  - ☐ Arkansas
  - ☐ California
  - ☐ Colorado
  - ☐ Connecticut
  - ☐ Delaware
  - ☐ District of Columbia
  - ☐ Florida
  - ☐ Georgia
  - ☐ Idaho
  - ☐ Illinois
  - ☐ Indiana
  - ☐ Iowa
  - ☐ Kansas
  - ☐ Kentucky
  - ☐ Louisiana
  - ☐ Maine
  - ☐ Maryland
  - ☐ Massachusetts
  - ☐ Michigan
  - ☐ Minnesota
  - ☐ Mississippi
  - ☐ Missouri
  - ☐ Montana
  - ☐ Nebraska
  - ☐ Nevada
  - ☐ New Hampshire
  - ☐ New Jersey
  - ☐ New Mexico
  - ☐ New York
  - ☐ North Carolina
  - ☐ North Dakota

2.30M

Sum of Sales

286.40K

Sum of Profit

38K

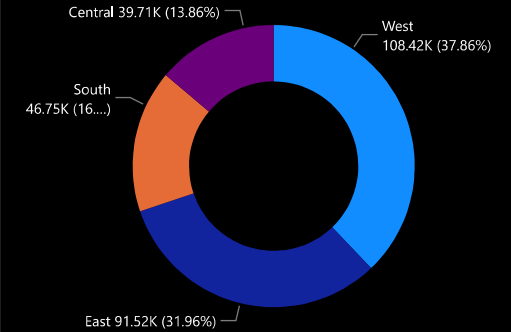
Sum of Quantity

Sub-Category	Central	East	South	West	Total
Tables	39,154.97	39,139.81	43,916.19	84,754.56	2,06,965.53
Supplies	9,467.37	10,760.12	8,318.93	18,127.12	46,673.54
Storage	45,930.11	71,612.58	35,768.06	70,532.85	2,23,843.61
Phones	72,403.28	1,00,614.98	58,304.44	98,684.35	3,30,007.05
Paper	17,491.90	20,172.60	14,150.98	26,663.72	78,479.21
Machines	26,797.38	66,106.17	53,890.96	42,444.12	1,89,238.63
Labels	2,451.47	2,602.93	2,353.18	5,078.73	12,486.31
Furnishings	15,254.37	29,071.38	17,306.68	30,072.73	91,705.16
Fasteners	778.03	819.72	503.32	923.22	3,024.28
Envelopes	4,636.87	4,375.87	3,345.56	4,118.10	16,476.40
Copiers	37,259.57	53,219.46	9,299.76	49,749.24	1,49,528.03
Chairs	85,230.65	96,260.68	45,176.45	1,01,781.33	3,28,449.10
Bookcases	24,157.18	43,819.33	10,899.36	36,004.12	1,14,880.00
Binders	56,923.28	53,498.00	37,030.34	55,961.11	2,03,412.73
Art	5,765.34	7,485.76	4,655.62	9,212.07	27,118.79
Appliances	23,582.03	34,188.47	19,525.33	30,236.34	1,07,532.16
Accessories	33,956.08	45,033.37	27,276.75	61,114.12	1,67,380.32
Total	5,01,239.89	6,78,781.24	3,91,721.91	7,25,457.82	22,97,200.86

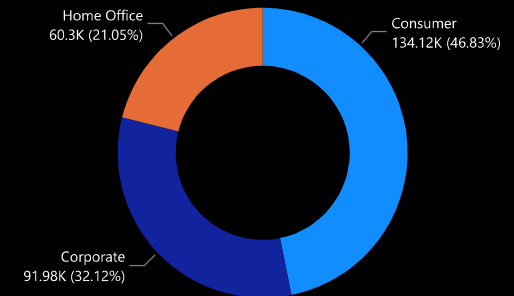
Profit by Year and Quarter



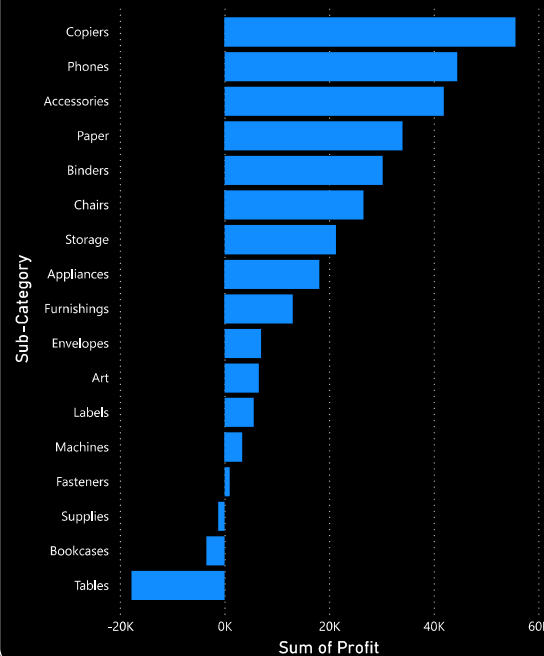
Profit by Region



Profit by Segment



Profit by Sub-Category



Profit by Category

