

Sum of Revenue
by card_category



week_NUM2	Previous_week_Revenue	Current_week_Revenue	wow_measure
53	933134	1201601	28.8%
52	1070439	933134	-12.8%
51	1026549	1070439	4.3%
50	980152	1026549	4.7%
49	1008777	980152	-2.8%
48	1047120	1008777	-3.7%
47	1078915	1047120	-2.9%
46	1094927	1078915	-1.5%
45	1063063	1094927	3.0%
44	934631	1063063	13.7%
43	1080205	934631	-13.5%
42	982974	1080205	9.9%
41	994114	982974	-1.1%
40	994184	994114	-0.0%
39	1117638	994184	-11.0%
38	1097403	1117638	1.8%

Credit Card Transaction Report

Revenue

57M

Tran Amount

46M

Total Interest

7.98M

Count

667K

card_category	Sum of Revenue	Sum of total_trans_amt	Sum of interest_earned
Blue	47188612	37840749	66,14,172.62
Gold	2533682	2091362	3,84,755.16
Platinum	1135608	953314	1,61,629.05
Silver	5659109	4647596	8,21,922.98
Total	56517011	45533021	79,82,479.81

Q4

Q3

Q2

Q1

week_start_date

All

F

M

Low

Medium

high

Gold

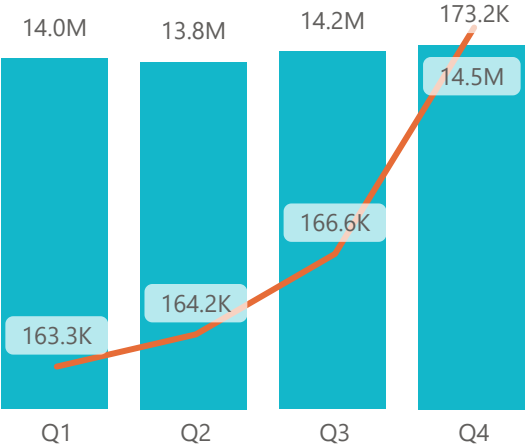
Silver

Blue

Platinum

QTR Revenue and Sum of total trans Count

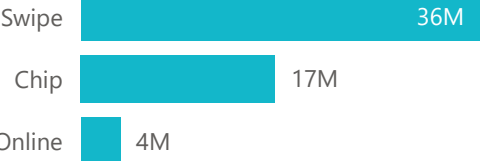
Sum of Revenue Sum of total_trans_ct



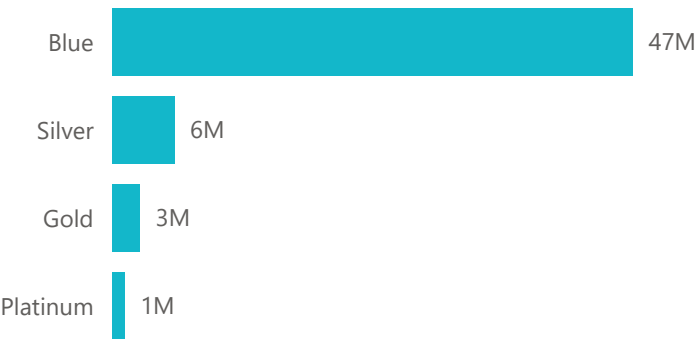
170K

165K

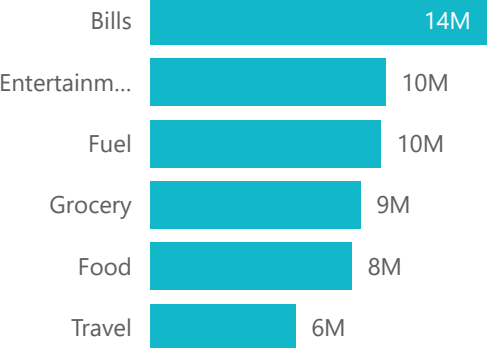
Revenue by use_chip



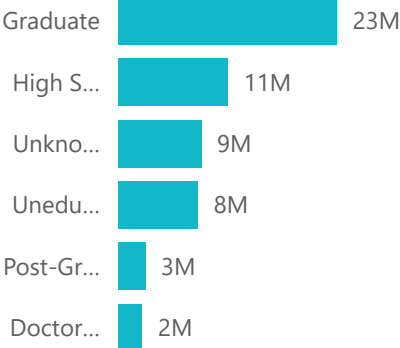
Revenue by card_category



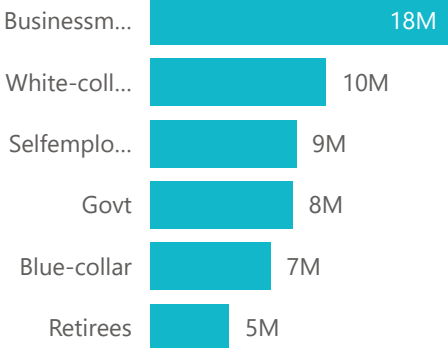
Revenue by exp_type



Revenue by education_level



Revenue by customer_job



Credit Card Customer Report

Revenue

57M

Income

588M

Total Interest

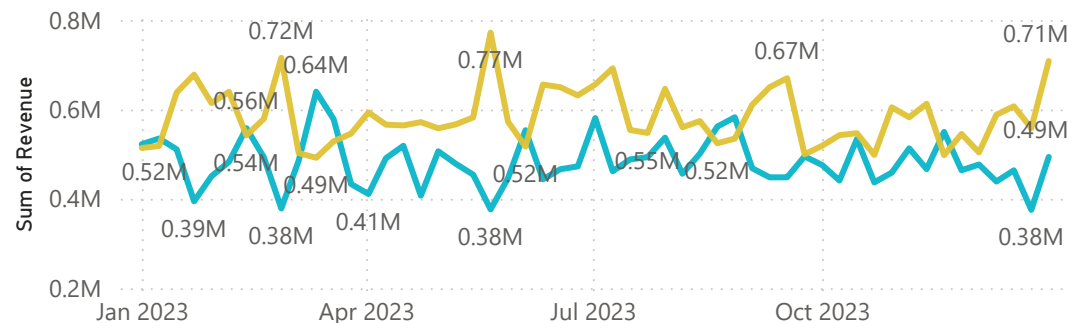
7.98M

CSS

3.19

Revenue by Year, Month, Day

gender F M



Add data to your visual

Q4

Q3

Q2

Q1

Gold

Silver

Blue

Platinum

Swipe

Online

Chip

week_start_date

All

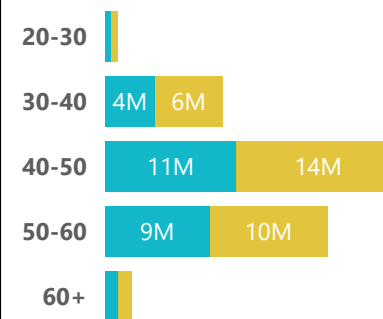
M

31M

F

26M

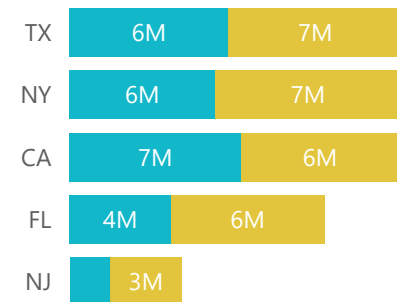
Revenue by Age Group



customer_job	Sum of Revenue	Sum of interest_earned	Sum
Blue-collar	7040606	9,67,751.42	7.
Businessman	17697472	25,84,604.01	19.
Govt	8335534	11,82,230.84	9.
Retirees	4617448	6,41,692.22	4.
Selfemployed	8542826	11,41,510.40	7.
White-collar	10283124	14,64,690.92	10.
Total	56517011	79,82,479.81	587

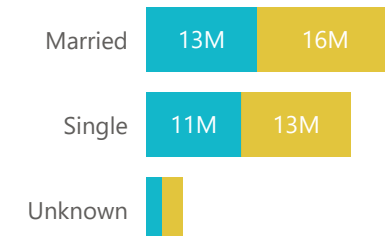
Revenue by state

gender F M



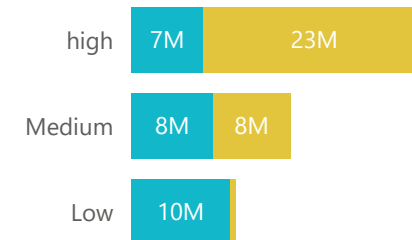
Revenue by Marital Status

gen... F M



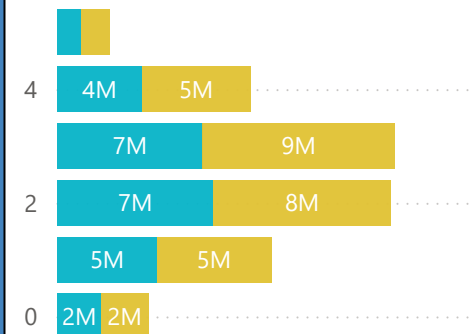
Revenue by income_category

gen... F M



Revenue by Dependent Count

gender F M



Revenue by Education level

gender F M

