

Super Store Sales Dashboard

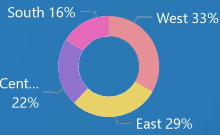
Sales1.57M

Profit175.2...

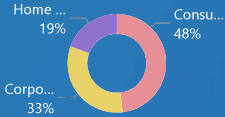
Quantity22K

Avg Del Time3.93

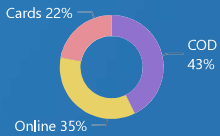
Sales by Region



Sales by Segment

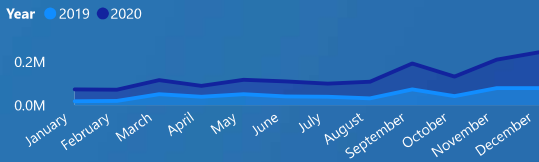


Sales by Payment Mode

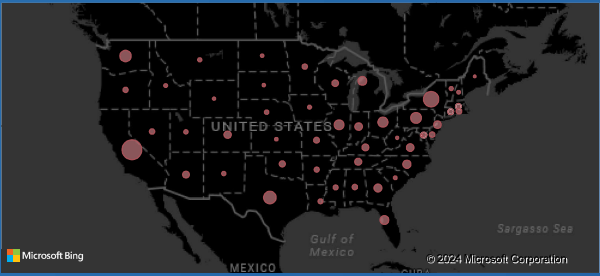


Central East South West

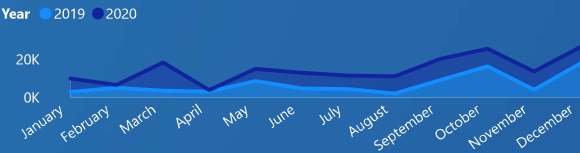
Sales by Month and Year



Sales and Profit by State



Profit by Month and Year



Sales by Sub-Category



Sales by Category



Sales by Ship Mode

