


WARS AND WEAPON WEBSITE



Submitted to -
(Mr. Iqbal Sir)

Submitted by-
(shikha mishra)

ACKNOWLEDGEMENT

It is pleasure to acknowledge the help that I have received from the Different individuals and school. I am particularly indebted to Mr. Iqbal Sir for giving us valuable contribution and reading the entire manuscript and made numerous suggestions for improvement throughout the project. He guided us all through the project and helped us to accomplish the given task. I whole heartedly wish to express the gratitude to all those who helped and encouraged us throughout the project.

Certificate

This is to certify that the following student has carried out the project entitled in SQL in JAVA NET BEANS in satisfying manner in partial fulfillment for the qualification of class XII in CBSE EXAMINATION under my supervision and keen guidance.

Mr. Iqbal Singh

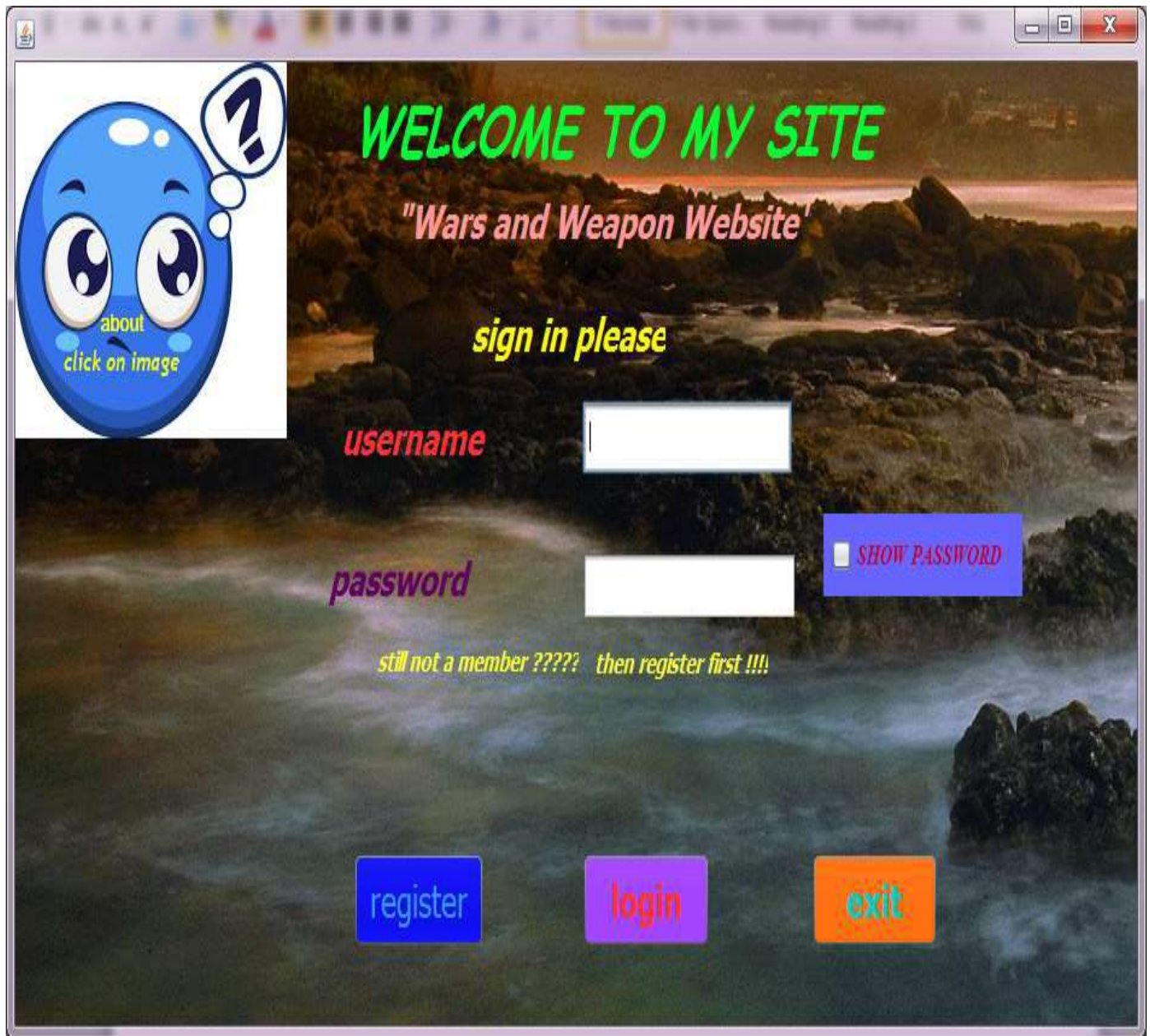
(Project Guide)

About The project

This project has been made using JAVA in frontend and MYSQL in the backend.

It is a knowledge based program and one can get basic knowledge of WARS AND_WEAPONS by accessing this application. It mainly talks about wars of India with other countries. It provides an easier way to learn at any time and at anywhere with free of cost .

1.SIGNIN FORM



WELCOME TO MY SITE
"Wars and Weapon Website"

sign in please

username

password ☐ **SHOW PASSWORD**

still not a member ?????? then register first !!!!

register **login** **exit**

CODING FOR SIGNIN FORM

1.LOGIN BUTTON

```
String a=t1.getText();
String b=new String(p1.getPassword());
Statement stmt=null;
ResultSet rs=null;
try{
Class.forName("com.mysql.jdbc.Driver");
Connection con =(Connection)
DriverManager.getConnection("jdbc:mysql://localhost:3306/war","root","1234")
;
stmt=con.createStatement();
String query="SELECT * FROM shikha where name='"+a+"'";
rs= stmt.executeQuery(query);rs.next();
String str=null;
str=rs.getString("password");
rs.close();stmt.close();
con.close();
if(str.equals(b)){
new CONTENT().setVisible(true);
this.setVisible(false);
String name = t1.getText();
```

```
JOptionPane.showMessageDialog(this,"Welcome! "+name+"\n"+"You are now  
logged in successfully.", "war and weapons website ",1); }  
  
else{  
  
JOptionPane.showMessageDialog (this,"wrong password");}  
  
catch(Exception e){  
  
JOptionPane.showMessageDialog (this,e.getMessage());}
```

2.SHOW PASSWORD.

```
if(c1.isSelected())  
  
p1.setEchoChar((char)0);  
  
else  
  
p1.setEchoChar('*');
```

3. REGISTER BUTTON.

```
this.setVisible(false);  
  
new registration().setVisible(true);
```

4. EXIT BUTTON.

```
JOptionPane.showMessageDialog (this,"thanks for your visit.....have a good  
time ahead....");  
  
System.exit(0);
```

5. TO ENTER ONLY CAPITAL LETTER

T1 keytyped(keyevent)..

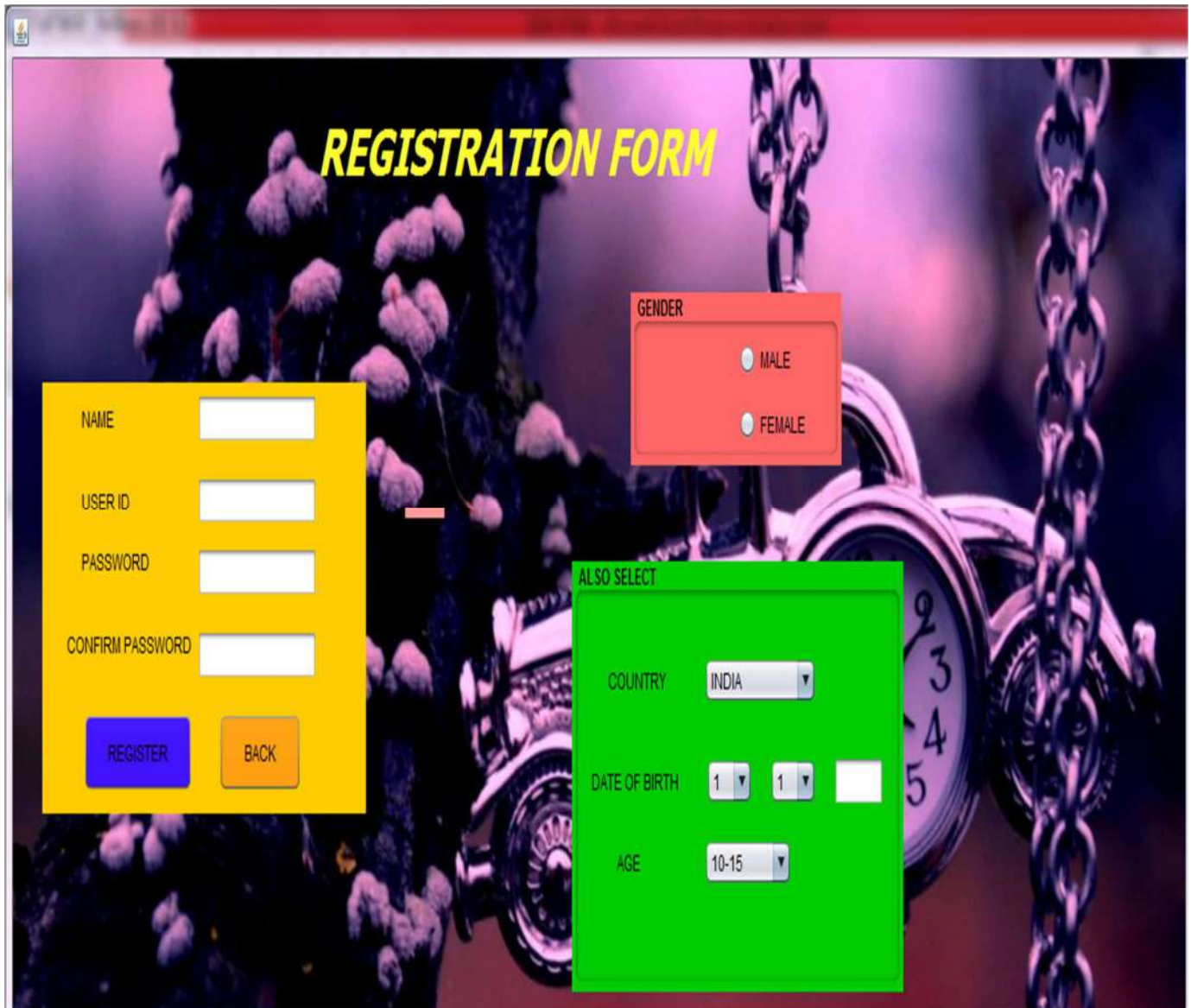
```
char k=evt.getKeyChar();  
    if(!((k>='a'&&k<='z') ||  
        k==evt.VK_BACK_SPACE || k==evt.VK_DELETE || k==evt.VK_SPACE))  
    { evt.consume();  
JOptionPane.showMessageDialog (this,"oops! no CAPITAL alphabets ");  
}
```

6.ABOUT.

```
this.setVisible(false);  
new about().setVisible(true);
```

.....

2.REGISTRATION FORM



The registration form is displayed on a web browser window. The background image shows a motorcycle chain and a clock. The form is divided into several sections: a main registration box on the left, a gender selection box on the right, and an 'ALSO SELECT' box at the bottom right.

REGISTRATION FORM

NAME

USER ID

PASSWORD

CONFIRM PASSWORD

GENDER

☐ MALE

☐ FEMALE

ALSO SELECT

COUNTRY

DATE OF BIRTH

AGE

CODING FOR REGISTRATION FORM

1.REGISTER BUTTON.

```
char Gender=' ';
if(R1.isSelected())
Gender='F';
if(R2.isSelected())
Gender='M';
String A=new String(P1.getPassword());
String B=new String(P2.getPassword());
String a=T1.getText();
String b=T2.getText();
String c=T3.getText();
if(A.equals("") || B.equals("") || a.equals("") || b.equals("") || c.equals(""))
{this.setVisible(true);
JOptionPane.showMessageDialog (null,"fill each and every asked thing");}
else{
try{
Class.forName("java.sql.Driver");
Connection
con=(Connection)DriverManager.getConnection("jdbc:mysql://localhost:3306/
war","root","1234");
Statement stmt =con.createStatement();
String sql="insert into shikha values('"+(T1.getText())+"','"+A+"')";
```

```
stmt.executeUpdate(sql);  
this.setVisible(false);  
new CONTENT().setVisible(true);  
String name =T1.getText();  
JOptionPane.showMessageDialog(this,"Welcome!\n"+name+"\n"+"To war and  
weapons website ");}  
catch (Exception e) {  
JOptionPane.showMessageDialog(null,""+ e);}} }
```

2.SHOW PASSWORD

```
if(d1.isSelected()){  
P1.setEchoChar((char)0);  
P2.setEchoChar((char)0); }  
else  
{ P1.setEchoChar('*');  
P2.setEchoChar('*'); }
```

3.BACK BUTTON

```
this.setVisible(false);  
new SIGNIN().setVisible(true);
```

4.TO ENTER NAME ONLY IN

SMALL ALPHABETS (T1 keytyped(keyevent)).

```
char k=evt.getKeyChar();  
if(!((k>='a'&&k<='z') || k==evt.VK_BACK_SPACE || k==evt.VK_DELETE || k==evt.VK_SPACE))  
{ T1.setText(null);  
JOptionPane.showMessageDialog(null,"ONLY SMALL LETTERS");  
evt.consume(); }
```

5.TO ENTER DOB NOT MORE THAN

FOUR DIGITS (T3FocusLost(FocusLostevent))

```
int A=Integer.parseInt(T3.getText());  
String B=Integer.toString(A);  
if(B.length()>=5){  
T3.setText(null);  
JOptionPane.showMessageDialog(null,"check year"); }  
T3.requestFocus();}
```

.....

3.MAIN CONTENT FORM.



CODING FOR CONTENT FORM

1.WARS BUTTON.

```
new war().setVisible(true);  
this.setVisible(false);
```

2.INDIAN WEAPONS.

```
this.setVisible(false);  
new WEAPONS().setVisible(true);
```

3.VIDEOS RELATED TO WEAPONS.

```
this.setVisible(false);  
new VIDEO().setVisible(true);
```

4.BACK BUTTON.

```
new SIGNIN().setVisible(true);  
this.setVisible(false);
```

5.EXIT BUTTON.

```
JOptionPane.showInputDialog(this,"thanks for your visit.....have a good time  
ahead....\n any suggestions");
```

```
JOptionPane.showMessageDialog(this,"thanks for your visit.....have a good  
time ahead...."); System.exit(0);
```


FORM SHOWING OUTPUT OF EXIT BUTTON



Input

thanks for your visit.....have a good time ahead....
any suggestions

OK Cancel

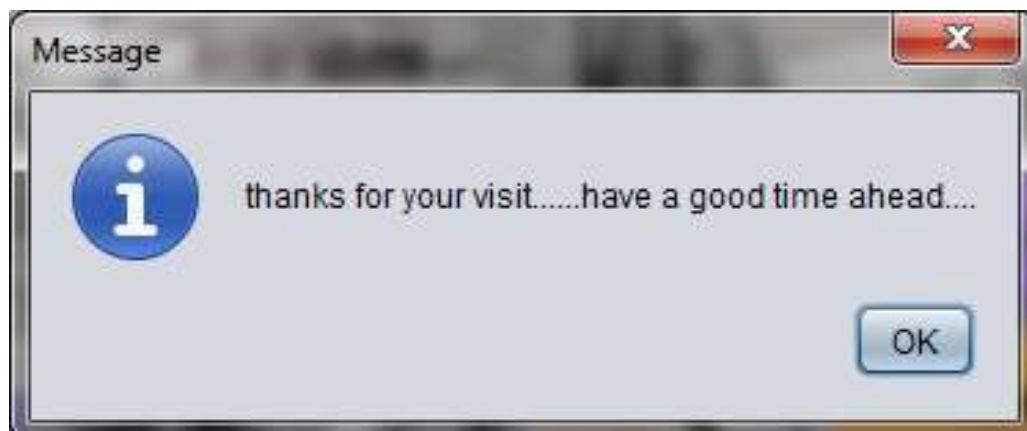


Input

thanks for your visit.....have a good time ahead....
any suggestions

PLEASE ADD MORE DATA ON INDO PAK WAR

OK Cancel



Message

thanks for your visit.....have a good time ahead....

OK

.....



INDIAN WEAPONS FORM



4.CODING FOR WEAPONS FORM.

1.INS VIKRAMADITYA BUTTON.

```
this.setVisible(false);  
  
new ins().setVisible(true);
```

2.BRAHMOS MISSILE.

```
this.setVisible(false);  
  
new brahmos().setVisible(true);
```

3.T-90SA BHEESHMA.

```
this.setVisible(false);  
  
new t_90sa().setVisible(true);
```

4.PHALCON AWACS

```
this.setVisible(false);  
  
new BHEESHMA().setVisible(true);
```

5.1.SU-30MKI.

```
this.setVisible(false);  
  
new su_30mki().setVisible(true);
```

6.BACK BUTTON.

```
this.setVisible(false);
```

```
new CONTENT().setVisible(true);
```

1.INS VIKRAMADITYA/KOLKATA DESTROYS FORM.





CODING FOR INS FORM.

1.DISPLAY BUTTON .

```
t1.setText("");
t1.append("");
t1.setEditable(false);

t1.append("India's latest aircraft carrier, the INS Vikramaditya is the largest"
+ " ship ever operated by them.The carrier uses a ski jump to launch"
+ " fighters and arrestor wires to recover them, classifying it as a STOVAR
carrier. ");
```

2.BACK BUTTON.

```
this.setVisible(false);

new WEAPONS().setVisible(true);
```

2.BRAHMOS MISSILE FORM.





CODING FOR BRAHMOS MISSILE FORM.

1.DISPLAY BUTTON.

```
T1.setText("");
```

```
T1.append("");
```

```
T1.setEditable(false);
```

```
T1.append("This is undoubtedly the most famous weapon that India  
has. The air launched variant has a reduced weight of 2.5 tons and 1  
missile can be carried under the fuselage of the Su-30Mki.The  
current production rate is said to be 100 missiles per year");
```

2.BACK BUTTON.

```
This.setVisible(false);
```

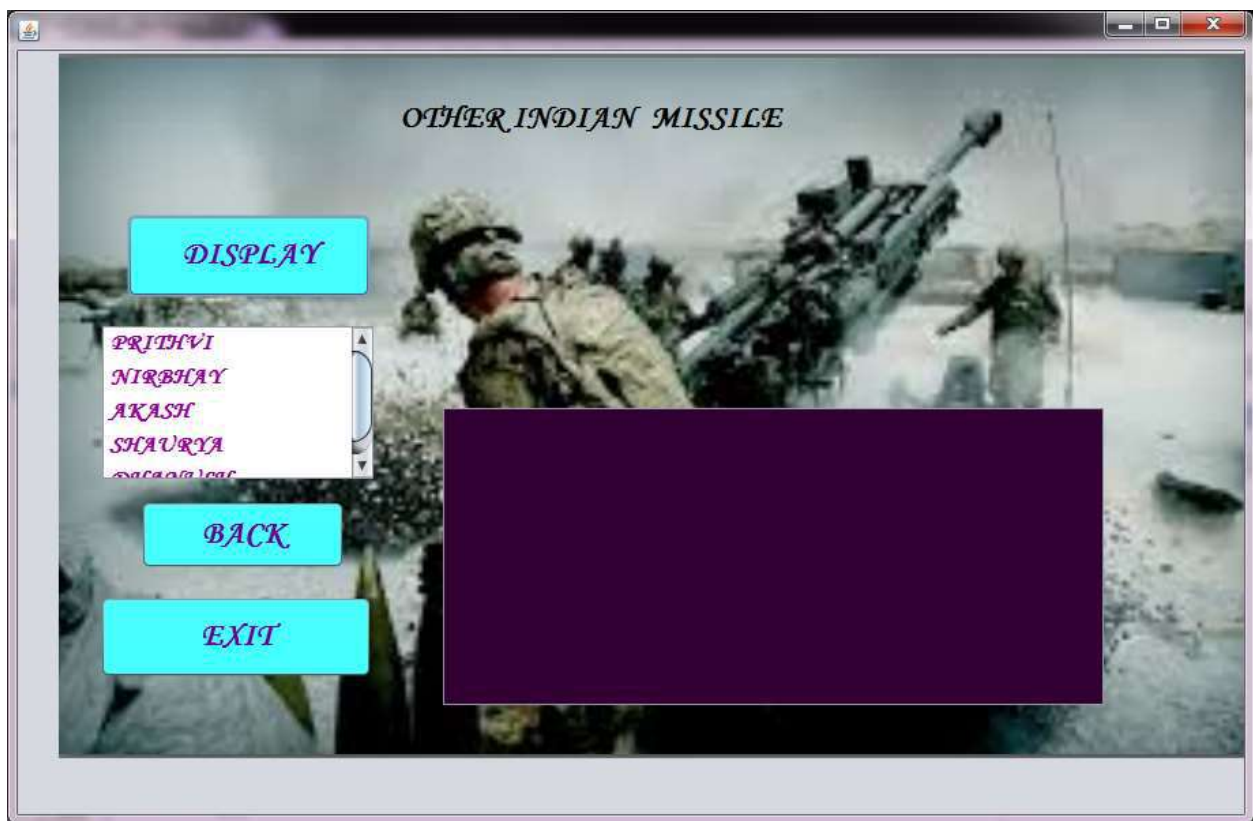
```
new WEAPONS().setVisible(true);
```

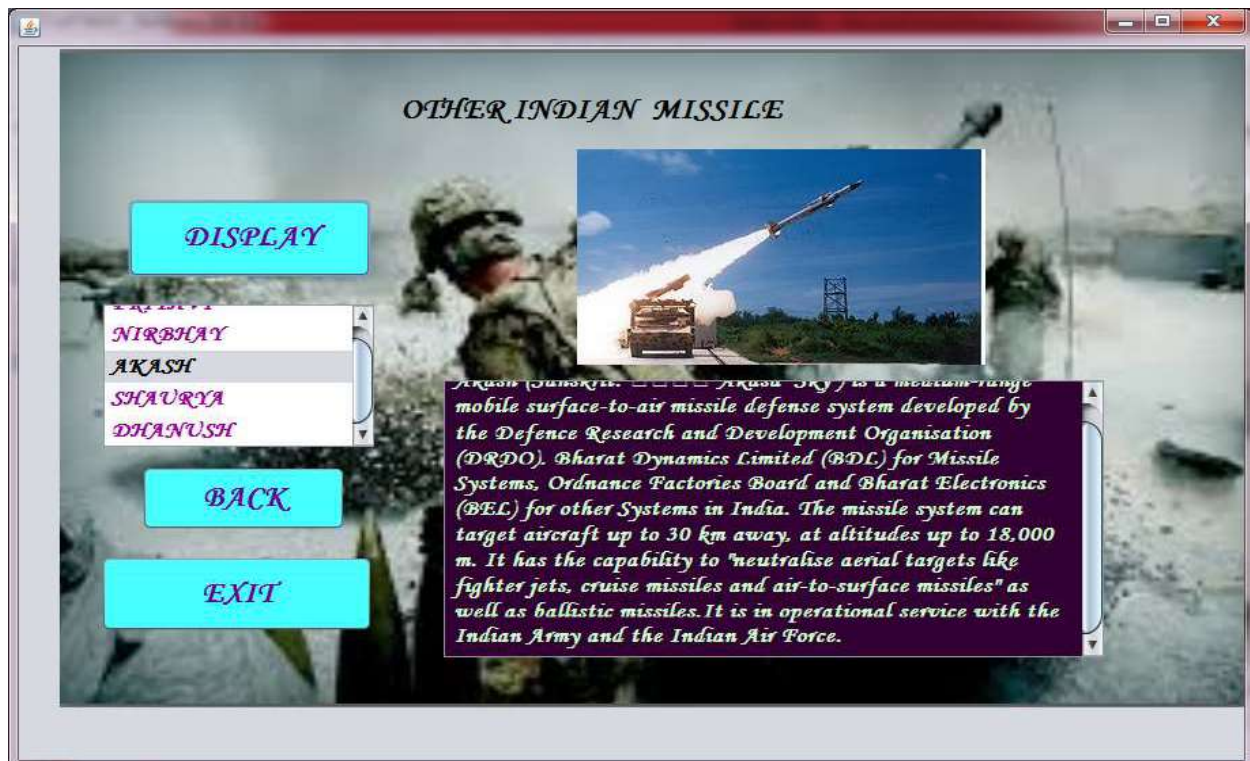

3. OTHER INDIAN MISSILES.

This.setVisible(false);

new some1().setVisible(true);

2.1. OTHER INDIAN MISSILE FORM.





CODING FOR THIS FORM

1.DISPLAY BUTTON.

```
String p=(String)l1.getSelectedValue();
```

```
if(p.equals("PRITHVI")) {
```

```
ta.setText("");
```

```
ta.append("The Government of India launched the Integrated Guided Missile Development.  
Variants make use of either liquid or both liquid and solid fuels. Developed as a battlefield  
missile, it could carry a nuclear warhead in its role as a tactical nuclear weapon.");
```

```
L2.setIcon(new ImageIcon("E:\\ip\\weapons pic\\New folder\\capture.PNG"));
```

```
}
```

```
if(p.equals("NIRBHAY"))
```

```
{
```

```
ta.setText("");
```

```
ta.append("Nirbhay is able to pick out a target and attack it among multiple targets. The missile has a loitering capability, i.e., it can go round a target and perform several manoeuvres and then re-engage it.");
```

```
L2.setIcon(new ImageIcon("E:\\ip\\weapons pic\\New folder\\jas.JPG"));
```

```
if(p.equals("AKASH")) {
```

```
ta.setText("");
```

```
ta.append("The missile system can target aircraft up to 30 km away, at altitudes up to 18,000 m. It has the capability aerial targets like fighter jets, cruise missiles and air-to-surface missiles\" as well as It is in operational service with the Indian Army and the Indian Air Force.");
```

```
L2.setIcon(new ImageIcon("E:\\ip\\weapons pic\\New folder\\akash.JPG"));
```

```
if(p.equals("SHAURYA")) {
```

```
ta.setText("");
```

```
ta.append("The missile is speculated to be the land version of the under-water K-15 missile, although DRDO officials have reportedly denied its connection with the K-15 is stored in a composite canister, which makes it much easier to store for long periods without maintenance as well as to handle and transport. ");
```

```
L2.setIcon(new ImageIcon("E:\\ip\\weapons pic\\New folder\\SHA.JPG"));
```

```
if(p.equals("DHANUSH")) {
```

```
ta.setText("");
```

```
ta.append("Dhanush is a variant of the surface-to-surface/ship-to-ship Prithvi III missile, which has been developed for the Indian Navy. The missile can be used as an anti-ship weapon as well as for destroying land targets depending on the range The missile gives the Indian Navy the capability to strike enemy targets with great precision.");
```

```
L2.setIcon(new ImageIcon("E:\\ip\\weapons pic\\New folder\\DHA.JPG"));
```

2.BACK BUTTON.

```
This.setVisible(false);
```

```
new brahmos().setVisible(true);
```



5.EXIT BUTTON.

```
JOptionPane.showInputDialog(this,"thanks for your visit.....have a good time ahead....\n any suggestions");
```

```
JOptionPane.showMessageDialog(this,"thanks for your visit.....have a good time ahead...."); System.exit(0);
```

.....

3.SU-30MKI FORM.



The screenshot shows a Java Swing window titled "SU-30MKI" with a light blue background. The window contains a form with a table and three buttons at the bottom. The table has four columns: SNO, TYPE, ORIGIN, and ROLE. The first row of the table is highlighted in yellow. To the right of the table is a small image of a blue and red SU-30MKI fighter jet. Below the table are three buttons: "DISPLAY", "BACK", and "exit".

SNO	TYPE	ORIGIN	ROLE

DISPLAY BACK exit



CODING FOR SU-30MKI.

1.DISPLAY BUTTON.

```
T1.setText("");T1.append("");
```

```
T1.setEditable(false);
```

```
T1.append("THE SUKHOI SU -The Sukhoi Su-30MKI is a twinjet multirole air superiority fighter developed by Russia's Sukhoi and built under licence by India's Hindustan Aeronautics Limited for the Indian Air Force ");
```

```
DefaultTableModel model=(DefaultTableModel)t2.getModel();
```

```
int rows=model.getRowCount();
```

```
if(rows>0)
```

```
{for(int i=0;i<rows;i++){
```

```
model.removeRow(0);}}
```

```
String query="SELECT * FROM indianairforce";

Try{
Class.forName("com.mysql.jdbc.Driver").newInstance();

Connection con=(Connection)

DriverManager.getConnection("jdbc:mysql://localhost:3306/WARS","root","12345");

Statement stmt=con.createStatement();

ResultSet rs=stmt.executeQuery(query);

while (rs.next()){

String ntno=rs.getString("SNO");

String ntype=rs.getString("TYPE");String nto=rs.getString("ORGIN");

String ntro=rs.getString("ROLE");

model.addRow(new Object[] {ntno,ntype, nto,ntro});}}

catch (Exception e){

JOptionPane.showMessageDialog(this,e.getMessage()); }
```

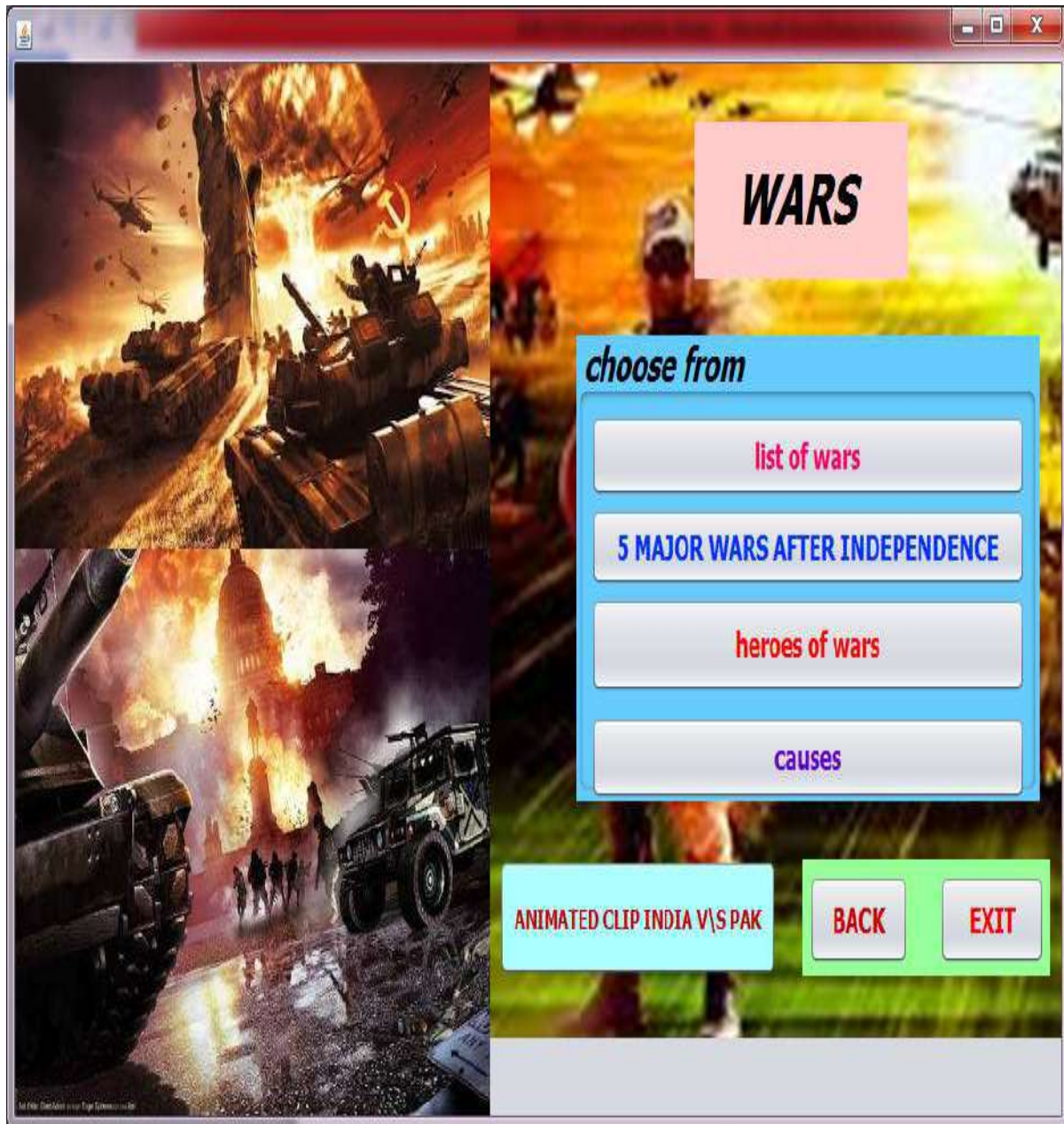
2.BACK BUTTON.

```
This.setVisible(false);

new brahmos().setVisible(true);
```

.....





CODING FOR WARS FORM

1.LIST OF WARS

new timeline().setVisible(true);

this.setVisible(false);

2.5 MAJOR WARS AFTER INDEPENDENCE

new FIVEWARS().setVisible(true);

this.setVisible(false);

3.HEROES OF WARS.

this.setVisible(false);

new wwwww().setVisible(true);

4.CAUSES.

this.setVisible(false);

new www().setVisible(true);

5.ANIMATED CLIP INDIA V\S PAK.

try{

Runtime.getRuntime().exec("rundll32url.dll,FileProtocolHandler"+"E:\\ip\\weapons pic\\nuclear(3).mp4");}catch (Exception e){

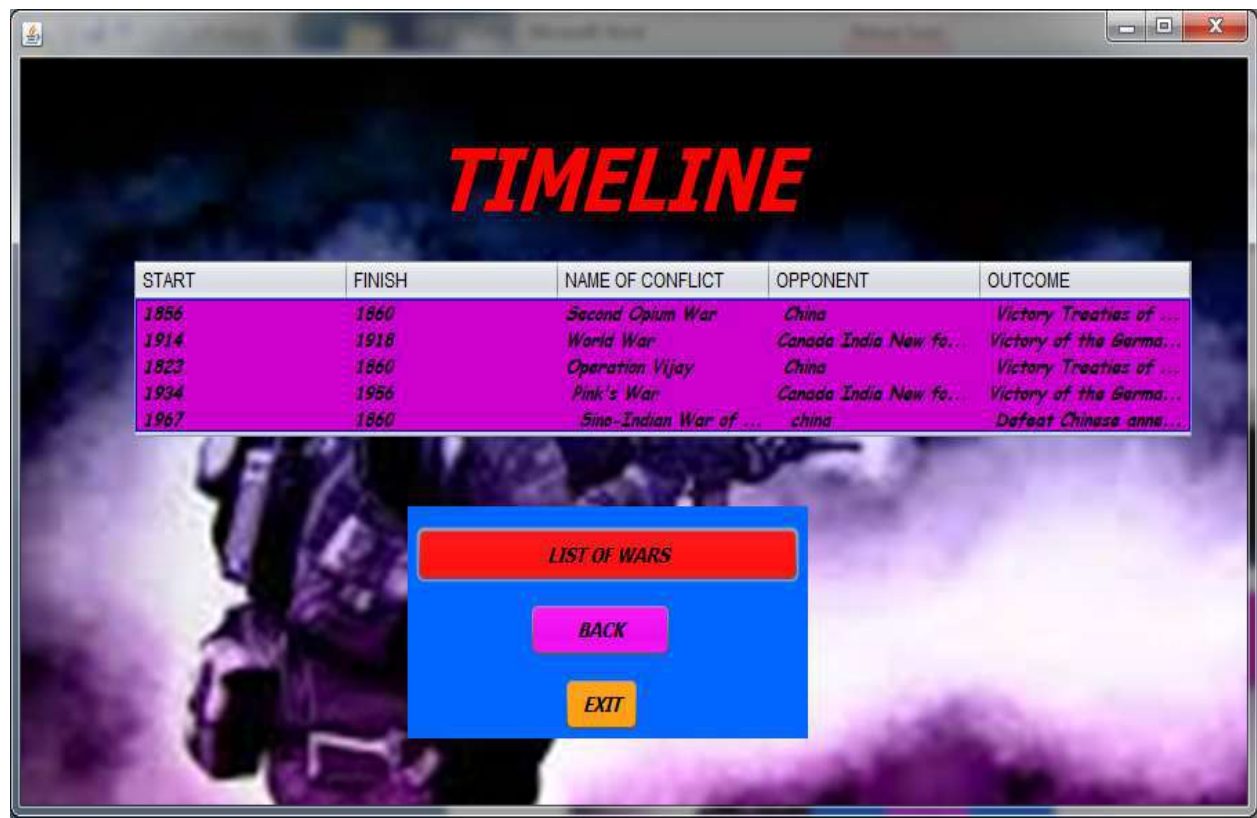
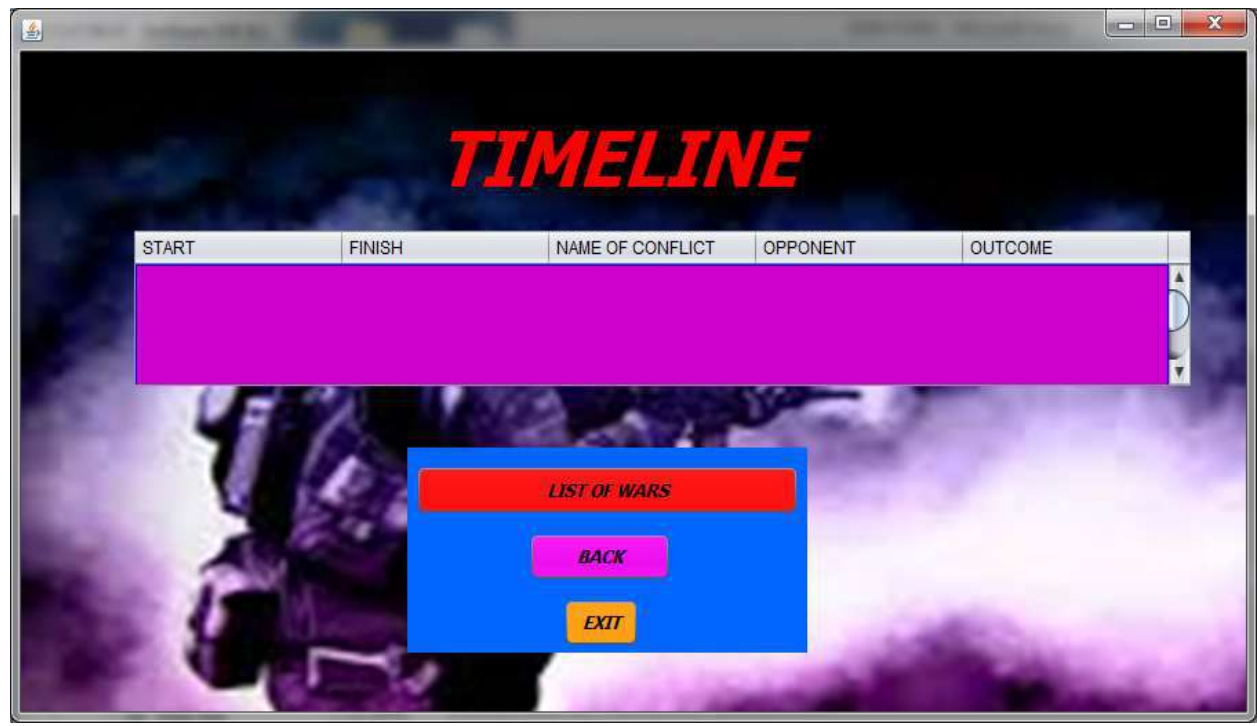
JOptionPane.showMessageDialog(null,""+ e); }

6.BACK.

new CONTENT().setVisible(true);

this.setVisible(false);

1.LIST OF WARS.



CODING FOR LIST OF WARS.

1.LIST OF WARS.

```
DefaultTableModel M=(DefaultTableModel)t1.getModel();

int rows=M.getRowCount();

if(rows>0){

for(int i=0;i<rows;i++){

M.removeRow(0);}}

String query="select* from timeline";

try{

Class.forName("com.mysql.jdbc.Driver").newInstance();

Connectioncon=(Connection)DriverManager.getConnection("jdbc:mysql://localhost:3306/wars","root","1234");

Statement stmt=con.createStatement();

ResultSet rs =stmt.executeQuery(query);

while(rs.next()){

String st=rs.getString("start");

String fin=rs.getString("finish");

String na=rs.getString("name_of_conflict");

String opp=rs.getString("opponent");

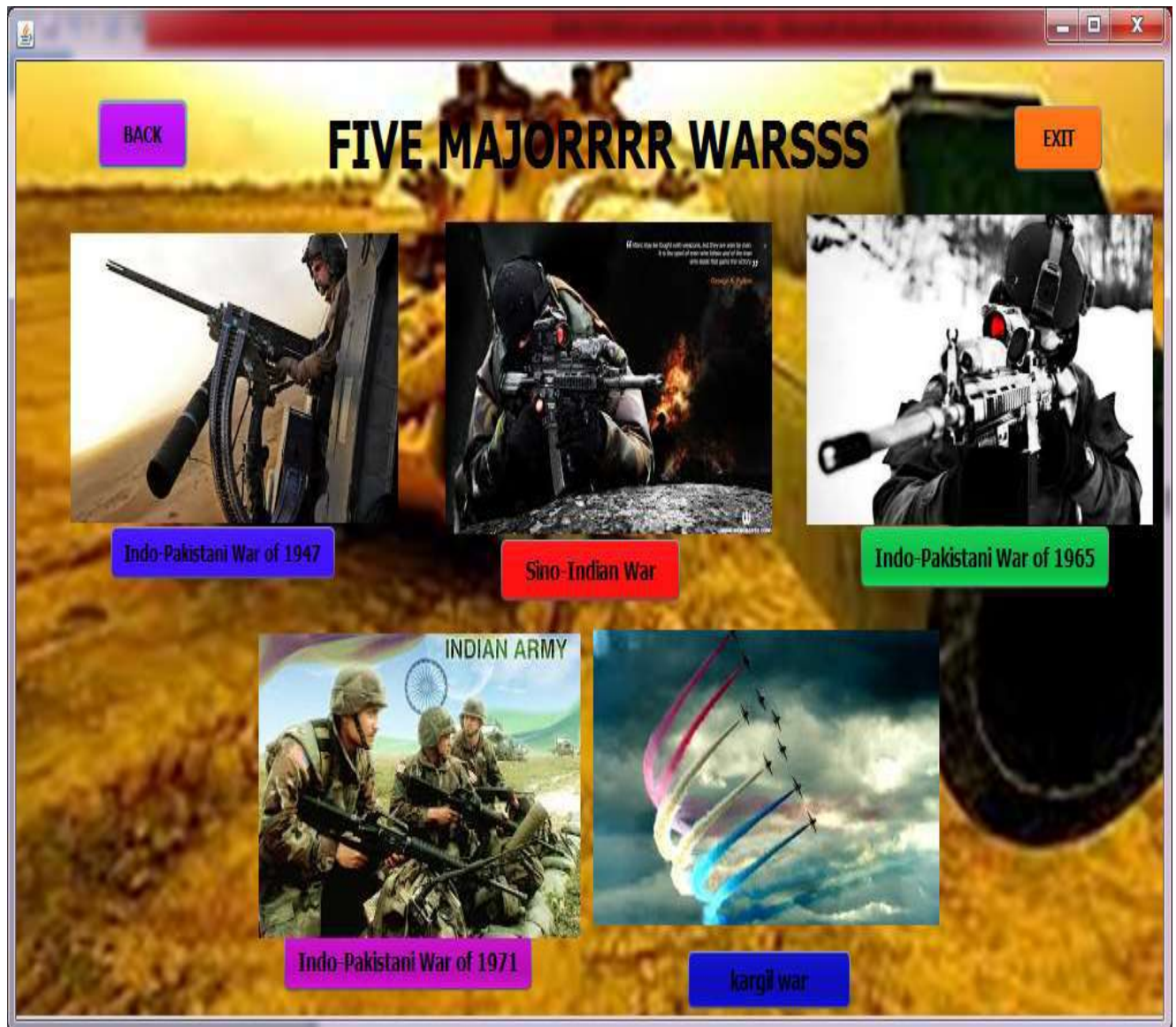
String out=rs.getString("outcome");

M.addRow(new Object[]{st,fin,na,opp,out});

}catch(Exception e) {

JOptionPane.showMessageDialog(this,e.getMessage()); }
```


2.FIVE MAJOR WARS FORM.



CODING FOR FIVE MAJOR WARS FORM

1. Indo-Pakistani War of 1947 BUTTON.

new FIRSTWAR().setVisible(true);

this.setVisible (false);

2. Sino-Indian War BUTTON.

new SECONDWAR().setVisible(true);

this.setVisible (false);

3. Indo-Pakistani War of 1965 BUTTON.

new THIRDWAR().setVisible(true);

this.setVisible (false);

4. Indo-Pakistani War of 1971 BUTTON.

new FIFTHWAR().setVisible(true);

this.setVisible (false);

5. kargil war BUTTON.

new FOURTHWAR().setVisible(true);

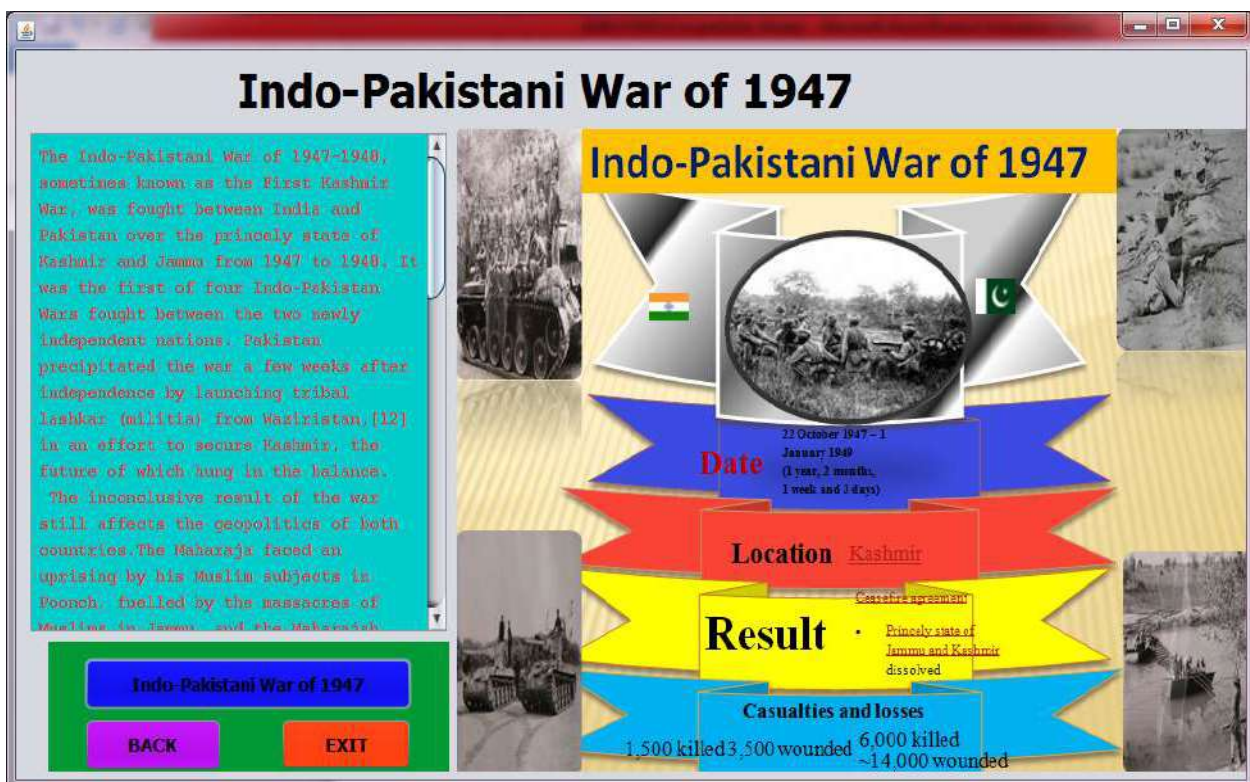
this.setVisible (false);

6. BACK BUTTON.

new war().setVisible(true);

this.setVisible (false);

1.Indo-Pakistani War of 1947 FORM.



CODING FOR Indo-Pakistani War of 1947

1. Indo-Pakistani War of 1947 BUTTON.

```
ta.setText("");
```

```
ta.setEditable(false);
```

```
ta.append("The Indo-Pakistani War of 1947–1948, sometimes known as the  
First Kashmir War, was fought between India and Pakistan over the princely  
state of Kashmir and Jammu about two-third of the Kashmir including  
Kashmir valley, Jammu and Ladakh.");
```

2.BACK BUTTON.

```
New FIVEWARS().setVisible(true);
```

```
this.setVisible(false);
```

3.EXIT BUTTON.

```
JOptionPane.showMessageDialog(this,"thanks for your visit.....have a good  
time ahead...."); System.exit(0);
```

.....

2.kargil war FORM.

Kargil War

Kargil War

Location
Kargil district,
Jammu and
Kashmir

Date
May-July 1999

Result
India regained
possession of
Kargil

Memorial of Operation Vijay

Kargil War

EXIT BACK



Kargil War

Kargil War

The Kargil War (kargil yuddh,kargil jang), also known as the Kargil conflict,[note (I)] was an armed conflict between India and Pakistan that took place between May and July 1999 in the Kargil district of Kashmir and elsewhere along the Line of Control (LOC).. In India, the conflict is also referred to as Operation Vijay (, lit. "Victory") which was the name of the Indian operation to clear the Kargil sector. The cause of the war was the infiltration of Pakistani

Location
Kargil district,
Jammu and
Kashmir

Date
May-July 1999

Result
India regained
possession of
Kargil

Memorial of Operation Vijay

Kargil War

EXIT BACK



1.kargil war BUTTON.

```
ta.setText("");
```

```
ta.setEditable(false);
```

```
ta.append("The Kargil War ( kargil yuddh,kargil jang), also known as the Kargil conflict,[note (I)] was an armed conflict between India and Pakistan that took place between May and July 1999 in the Kargil district of Kashmir and elsewhere along the Line of Control (LOC).As Pakistan had a democratically elected government at the time.");
```

```
ta.setEditable(false);
```

2.BACK BUTTON.

```
New FIVEWARS().setVisible(true);
```

```
this.setVisible(false);
```

3.EXIT BUTTON.

```
JOptionPane.showMessageDialog(this,"thanks for your visit.....have a good time ahead...."); System.exit(0);
```

.....

3.HEROES OF WAR FORM.



CODING FOR HEROES OF WAR

1. INDO-PAK WAR OF 1947 BUTTON.

```
this.setVisible(false);  
new indo_pak1947().setVisible(true);
```

2. INDO-PAK WAR OF 1965 BUTTON.

```
this.setVisible(false);  
new indo_pak1965().setVisible(true);
```

3. INDO-PAK WAR OF 1962 BUTTON.

```
this.setVisible(false);  
new indo_sino1962().setVisible(true);
```


4. KARGIL WAR OF 1999 BUTTON.

```
this.setVisible(false);  
new LIST1999().setVisible(true);
```

5. TRAINING OF OUR HEROES BUTTON.

```
try{  
    Runtime.getRuntime().exec("rundll32  
url.dll,FileProtocolHandler" +"E:\\ip\\weapons pic\\nuclear(1).mp4");  
}  
catch (Exception e)  
{  
    JOptionPane.showMessageDialog(null,""+ e); }
```


INDO-PAK WAR OF 1965 HEROES FORM.



1. ABDUL HAMID(I1MouseClicked event).



CODING OF THIS FORM.

1. I1MouseClicked event.

```
this.setVisible(false);
```

```
new ABDULHAMID().setVisible(true);
```

2. ABOUT BUTTON.

```
ta.append("");
```

```
ta.setEditable(false);
```

```
ta.append("Company Quartermaster Havildar Abdul Hamid, PVC (1 July  
1933 – 10 September 1965) was a soldier in the 4th Battalion, The  
Grenadiers of the Indian Army, who died in the Kham Karan sector during  
the Indo-Pakistani War of 1965 in the Battle of Asal Uttar, and was the  
posthumous recipient of the Republic of India's highest military decoration,  
the Param Vir Chakra to the south ending with its sister battalion, 7  
Grenadiers, in Asal Uttar village itself. ");
```

2.BACK BUTTON.

```
new indo_pak1965 ().setVisible(true);
```

```
this.setVisible(false);
```

.....

KARGIL WAR OF 1999 HEROES FORM



CODING FOR KARGIL WAR OF 1999 HEROES.

1.DISPLAY BUTTON.

```
ta.setText("");

L2.setText("");

ta.setEditable(false);

String p=(String)p1.getSelectedValue();

if(p.equals("CAPTAIN MANOJ KUMAR")) {

ta.setText("");L2.setText("");

ta.append("Manoj Kumar Pandey used to be an avid sports-person since he was
young.Jubar Top was a strategically important point for India during the war. The Captain,
who showed exceptional courage and inspired his troops, however succumbed to wounds
incurred. He was posthumously awarded the Param Vir Chakra");

L2.setIcon(new ImageIcon("E:\\ip\\weapons pic\\brahmos\\k1.PNG"));

if(p.equals("NAIK SUB YOGENDRA SINGH")) {

ta.setText("");

L2.setText("");

ta.append("This brave soldier has the high honour of being the youngest recipient of the
Param Vir Chakra.This gave the rest of the Indian platoon the opportunity to climb up the
cliff face.");

L2.setIcon(new ImageIcon("E:\\ip\\weapons pic\\brahmos\\k2.PNG"));

if(p.equals("CAPTAIN ANUJ KUMAR")) {

ta.setText("");

L2.setText("");

ta.append("When Capt. Anuj Nayyar died fighting for his nation, he was just 24. He left
behind a country , But he bravely pushed on, despite the injury, and his life left his body only
after clearing the last bunker.");

L2.setIcon(new ImageIcon("E:\\ip\\weapons pic\\brahmos\\k4.PNG"));
```

CAUSES OF WARSS FORM



CODING FOR THIS FORM

1.KARGIL WAR OF 1999 BUTTON

```
this.setVisible(false);  
new w1().setVisible(true);
```

2.INDO PAK WAR OF 1947 BUTTON

```
this.setVisible(false);  
new W4().setVisible(true);
```

3. INDO PAK WAR OF 1971 BUTTON

```
this.setVisible(false);  
new W3().setVisible(true);
```

4. INDO PAK WAR OF 1965 BUTTON

```
this.setVisible(false);  
new w5().setVisible(true);
```

.....

KARGIL WAR (CAUSES) FORM



CODING FOR KARGIL WAR (CAUSES) FORM

1.INFORMATION BUTTON

```
Ta.append("");
```

```
Ta.setEditable(false);
```

```
Ta.append("The cause of the war was the infiltration of Pakistani soldiers and Kashmiri militants into positions on initial stages of the war, Pakistan blamed the fighting entirely on independent Kashmiri insurgents, but documents left behind by casualties and later statements by Pakistan's Prime Minister and Chief of Army Staff showed involvement of Pakistani paramilitary between two democracies, as Pakistan had a democratically elected government at the time.");
```

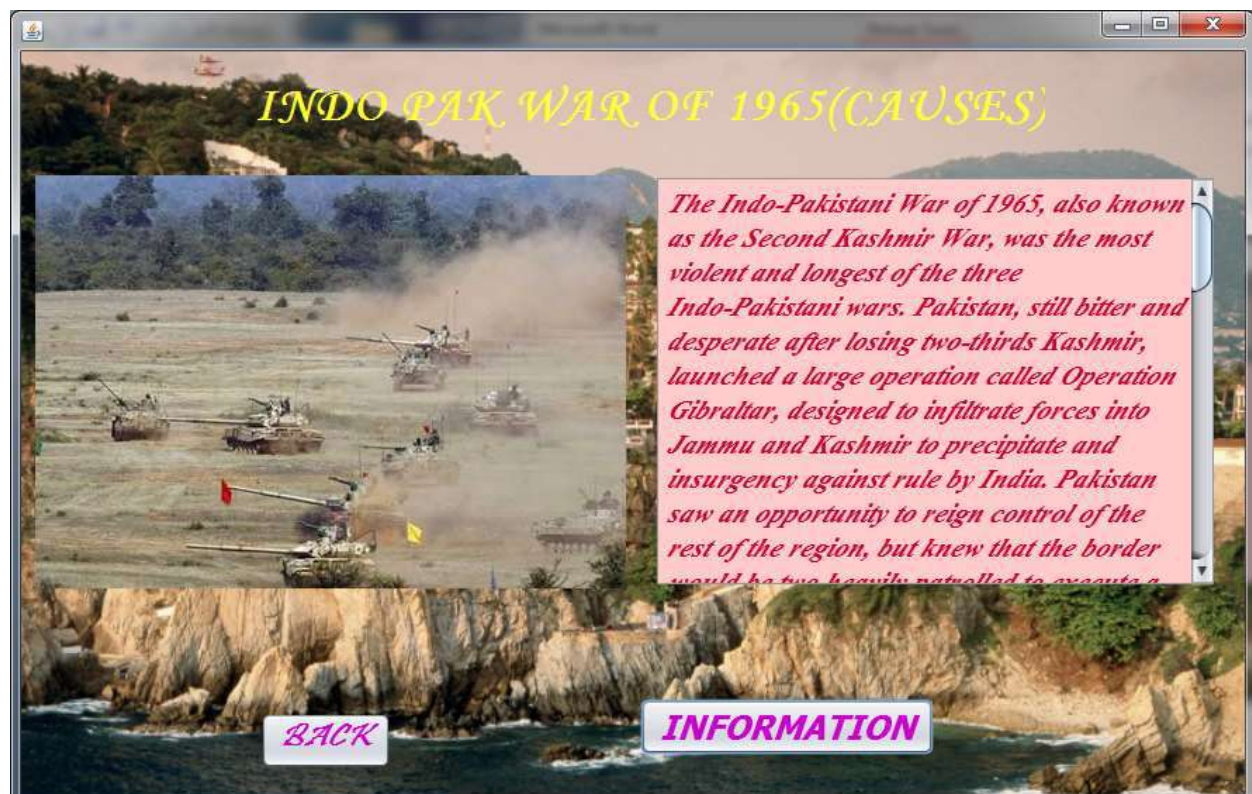
2.BACK BUTTON

```
new www().setVisible(true);
```

```
this.setVisible(false);
```

.....

INDO PAK WAR OF 1965(CAUSES) FORM



CODING FOR INDO PAK WAR OF 1965(CAUSES)

1.INFORMATION BUTTON

```
ta.append("");
```

```
ta.setEditable(false);
```

```
ta.append("The Indo-Pakistani War of 1965, also known as the Second  
Kashmir War, was the most violent and longest of the three Indo-Pakistani  
wars. Pakistan, still bitter and desperate after losing two-thirds Kashmir,  
launched a large operation called Operation Gibraltar, designed to infiltrate  
forces into Jammu and Kashmir to precipitate and insurgency against rule by".  
Even though a Cease Fire Line existed, Pakistan thought it was necessary  
enough to break. Whether that action was for the sake of the people or out of  
greed in spite can be argued, but most likely the latter. The "for the people"  
argument is more so a justification as stating that Operation was going to  
occur.");
```

2.BACK BUTTON

```
new www().setVisible(true);
```

```
this.setVisible(false);
```

.....

DATABASE

1.FOR TIMELINE FORM

```
MySQL 5.5 Command Line Client

mysql> DESCRIBE TIMELINE;
+-----+-----+-----+-----+-----+-----+
| Field | Type | Null | Key | Default | Extra |
+-----+-----+-----+-----+-----+-----+
| START | varchar(33) | YES | | NULL | |
| FINISH | varchar(34) | YES | | NULL | |
| CONFLICT | varchar(56) | YES | | NULL | |
| OPPONENTS | varchar(56) | YES | | NULL | |
| OUTCOME | varchar(56) | YES | | NULL | |
+-----+-----+-----+-----+-----+-----+
5 rows in set (0.01 sec)

mysql> _
```

```
MySQL 5.5 Command Line Client

mysql>
mysql> SELECT * FROM TIMELINE;
+-----+-----+-----+-----+
| START | FINISH | CONFLICT | OPPONENTS |
| OUTCOME |
+-----+-----+-----+-----+
| 1856 | 1860 | Second Opium War | China |
| Victory Treaties of Tientsin |
| 1914 | 1918 | World War | Canada India New foundland New Ze |
| Victory of the German, Russian |
| 1823 | 1860 | Operation Uijay | China |
| Victory Treaties of Tientsin |
| 1934 | 1956 | Pink's War | Canada India New foundland New Ze |
| Victory of the German, Russian |
| 1967 | 1860 | Sino-Indian War of 1967 | china |
| Defeat Chinese annexation of Aksai China |
+-----+-----+-----+-----+
5 rows in set (0.00 sec)
```