

HR EMPLOYEE ATTRITION ANALYSIS

EMPLOYEE

1470

ATTRITION

237

AVG. AGE

36.92

AVG. SALARY

\$6.5K

ATTRITION
RATE

18%

AVG YEARS

7

Department

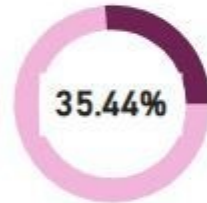
All

BusinessTravel

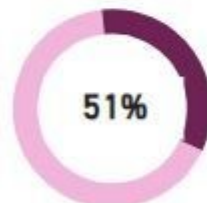
All



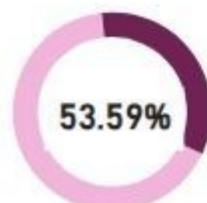
18.99% of attrition employee lived **Very Far** from the company



35.44% of attrition employee were **Married**

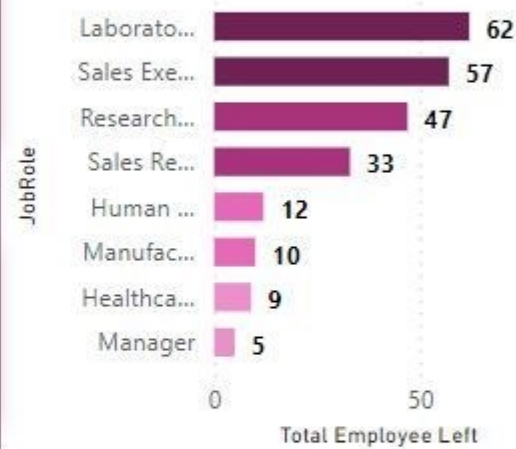


51% of attrition employee were **Single**

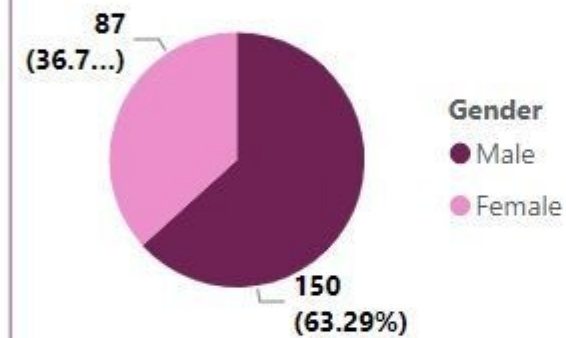


53.59% of attrition employee worked **Over Time**

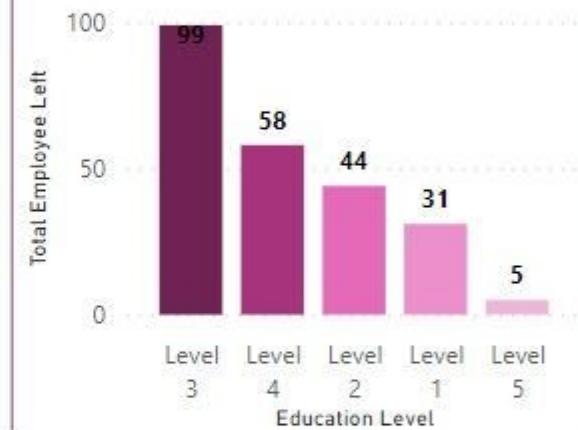
ATTRITION BY JOB ROLE



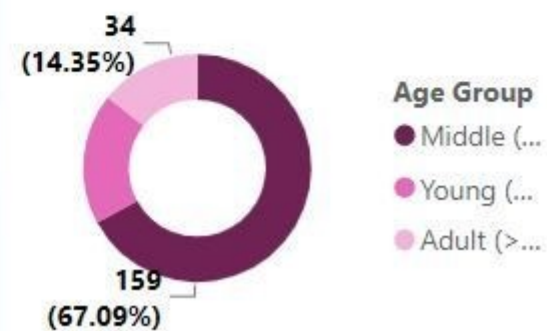
ATTRITION BY GENDER



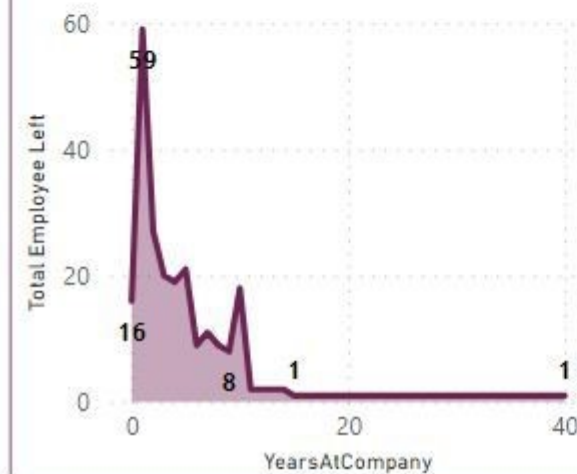
ATTRITION BY EDUCATION LEVEL



ATTRITION BY AGE GROUP



ATTRITION BY YEARS



ATTRITION BY SALARY GROUP

