

# COFFEE SHOP SALES ANALYSIS

Overall Analysis



149K

Total Transextions

214K

Total Quantity Sold

0.70M

Total Revenue

3

Total Stores

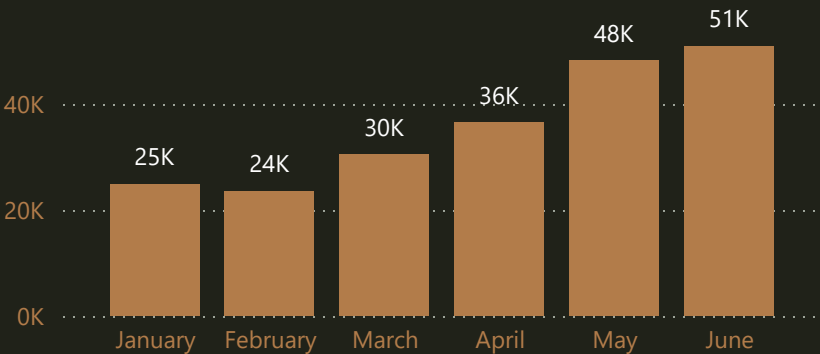
9

Total Product Categories

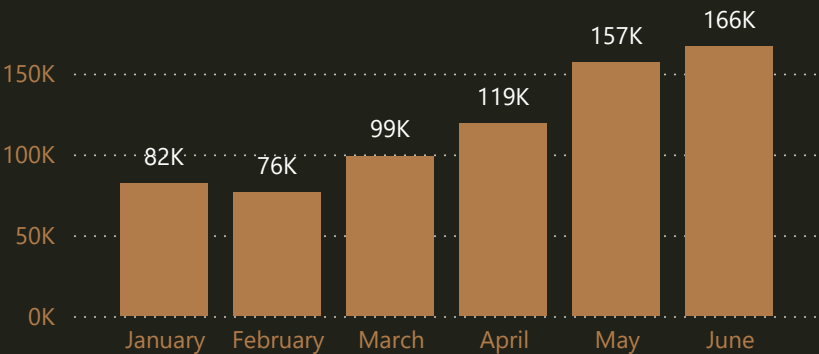
80

Total Products

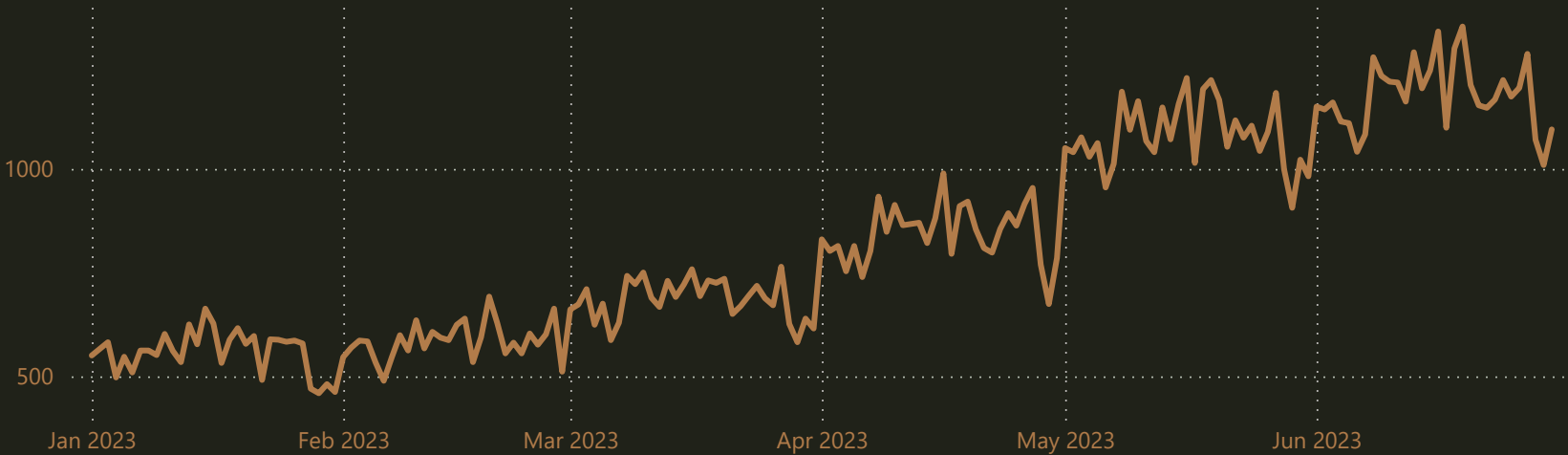
Quantity Sold Over Month



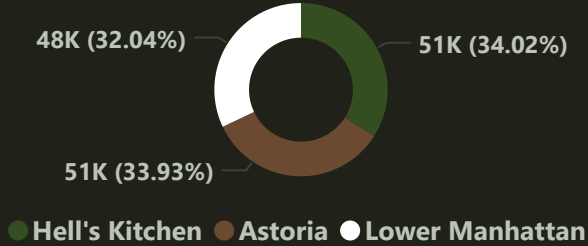
Total Revenue by Month



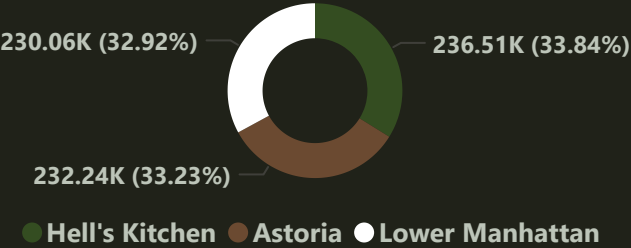
Unique Transextions Over the Period of Date



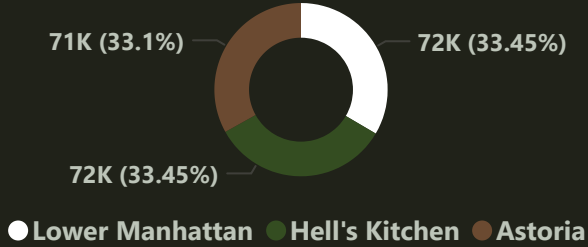
Transextions by Store Location



Revenue by Store Location



Quantity Sold by Store Location



# COFFEE SHOP SALES ANALYSIS

Analysis by Store



149K

Total Transections

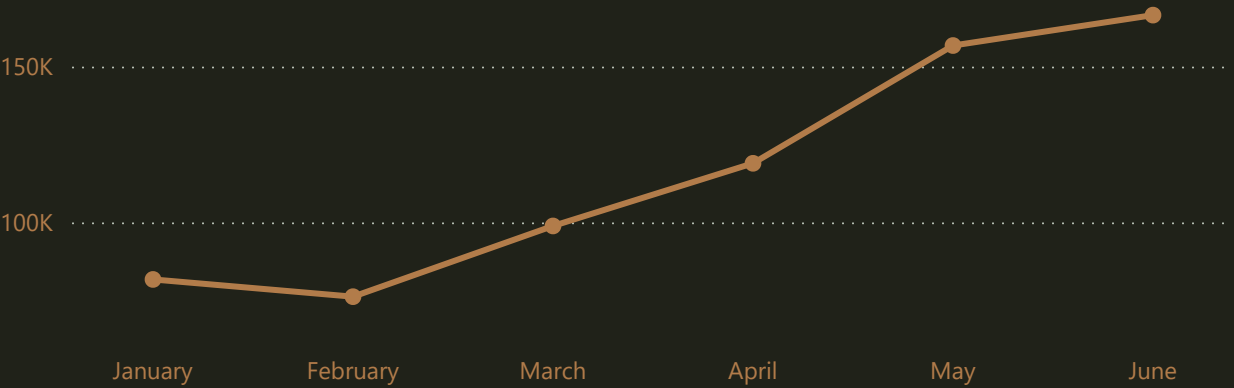
214K

Total Quantity Sold

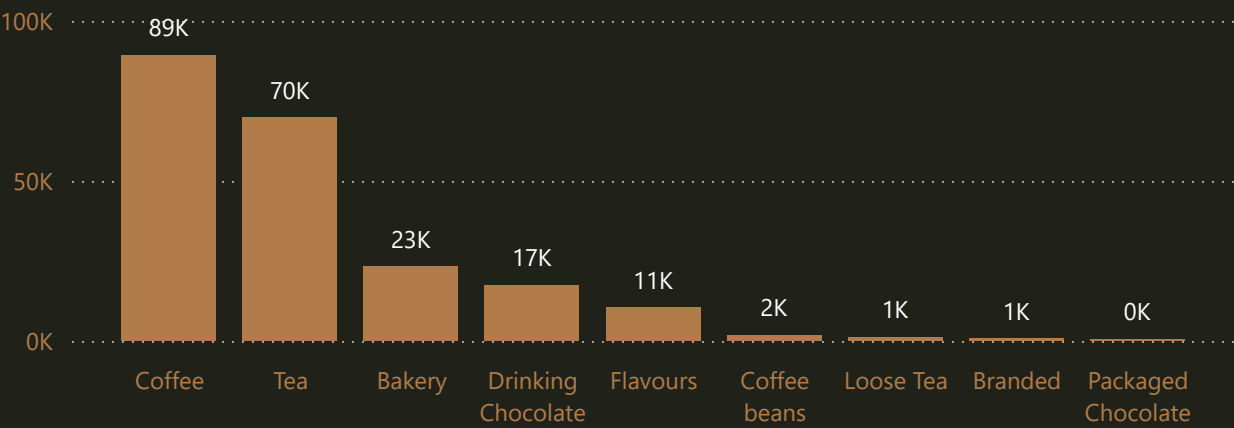
0.70M

Total Revenue

Total Revenue by Month



Total Quantity Sold by product\_category



! Select Desired Store Here

Astoria

Hell's Kitchen

Lower Manhattan

Store Wise Summery

Product Type	Total Quantity Sold	Total Revenue	Total Unique Transections
Brewed Chai tea	26250	77,081.95	17183
Gourmet brewed coffee	25973	70,034.60	16912
Barista Espresso	24943	91,406.20	16403
Hot chocolate	17457	72,416.00	11468
Brewed Black tea	17462	47,932.00	11350
Brewed herbal tea	17328	47,539.50	11245
Scone	10465	36,866.12	10173
Organic brewed coffee	13012	37,746.50	8489
Drip coffee	12891	31,984.00	8477
Premium brewed coffee	12431	38,781.15	8135
Pastry	6961	25,655.99	6912
Blended	5722	18,722.52	5711
Total	214470	698,812.33	149116

Top 10 Slow Moving Items

Product Type	Total Quantity Sold
Green beans	134
Green tea	159
House blend Beans	183
Clothing	221
Organic Chocolate	221
Drinking Chocolate	266
Black tea	303
Herbal tea	305
Espresso Beans	319
Gourmet Beans	366
Total	2477

Top 10 Fast Moving Items

Product Type	Total Quantity Sold
Brewed Chai tea	26250
Gourmet brewed coffee	25973
Barista Espresso	24943
Brewed Black tea	17462
Hot chocolate	17457
Brewed herbal tea	17328
Organic brewed coffee	13012
Drip coffee	12891
Premium brewed coffee	12431
Scone	10465
Total	178212

# COFFEE SHOP SALES ANALYSIS

Analysis Over Time



149K

Total Transextions

214K

Total Quantity Sold

0.70M

Total Revenue

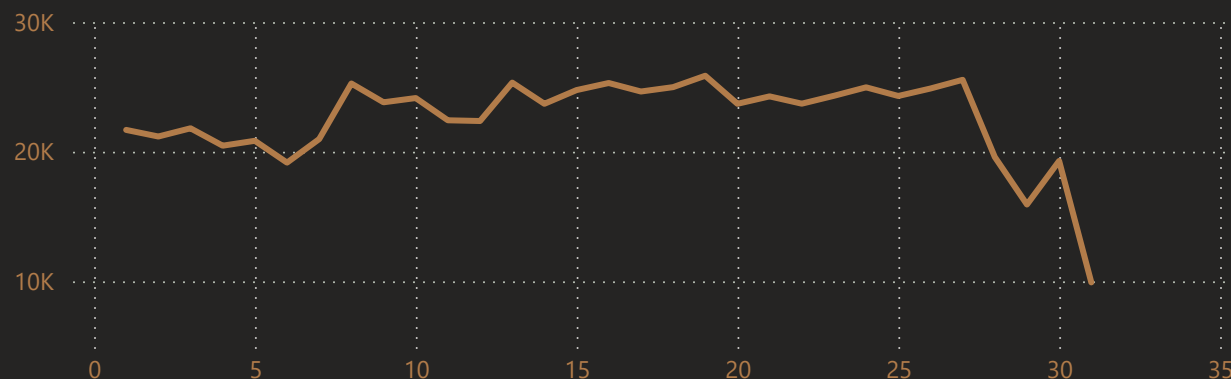
! Select Desired Store Here

Astoria

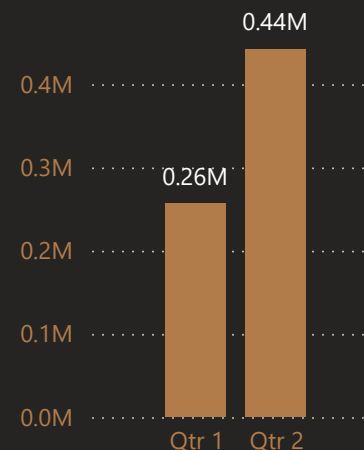
Hell's Kitchen

Lower Manhattan

Revenue Over Day



Revenue Over Quarter



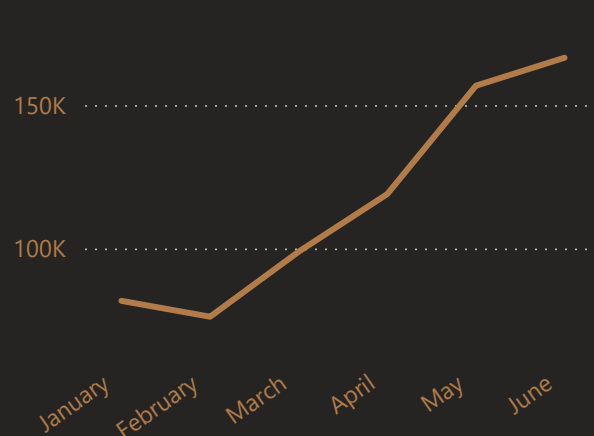
Product Category

- ☐ Bakery
- ☐ Branded
- ☐ Coffee
- ☐ Coffee beans
- ☐ Drinking Chocolate
- ☐ Flavours
- ☐ Loose Tea
- ☐ Packaged Chocolate

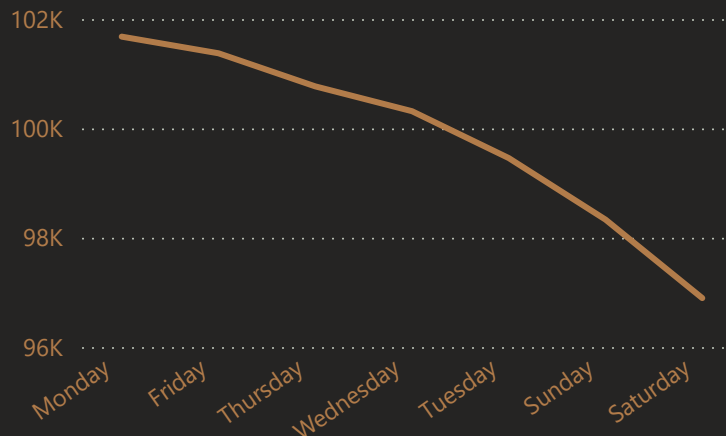
Product Type

- ☐ Barista Espresso
- ☐ Biscotti
- ☐ Black tea
- ☐ Brewed Black tea
- ☐ Brewed Chai tea
- ☐ Brewed Green tea
- ☐ Brewed herbal tea
- ☐ Chai tea

Revenue Over Month



Revenue Over Weekday



Revenue Over Transextionhour

