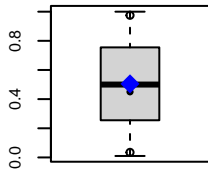
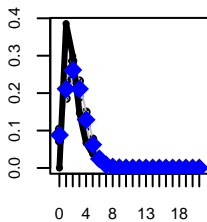


proportion of statistics



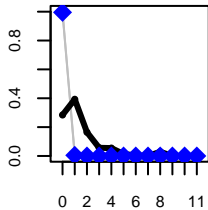
model statistics

proportion of nodes



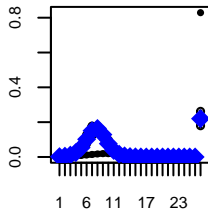
degree

proportion of edges



edge-wise shared partners

proportion of dyads



minimum geodesic distance