

Cucumber Report

06-Dec-2023, 4:20:20 pm

Start : Dec 06, 4:20:04.916 pm

End : Dec 06, 4:20:20.008 pm

Duration : 15.092 s

Features

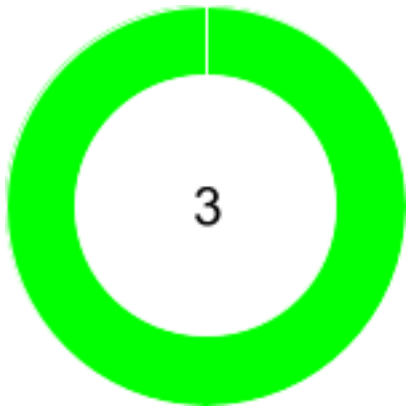
Scenarios

Steps

PASSED - 1
FAILED - 0
SKIPPED - 0

PASSED - 3
FAILED - 0
SKIPPED - 0

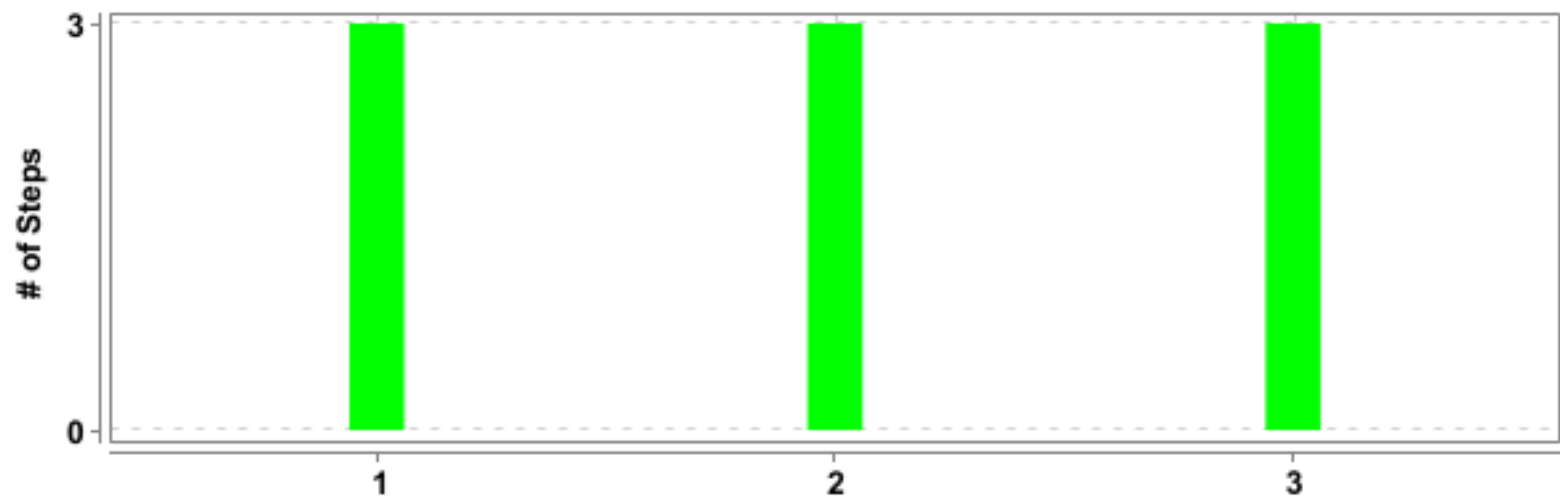
PASSED - 9
FAILED - 0
SKIPPED - 0



Feature		Scenario				Step			
Name	Duration	T	P	F	S	T	P	F	S
CreateCustomer	15.092 s	3	3	0	0	9	9	0	0





#	Feature Name	T	P	F	S	Duration
1	CreateCustomer	3	3	0	0	15.092 s

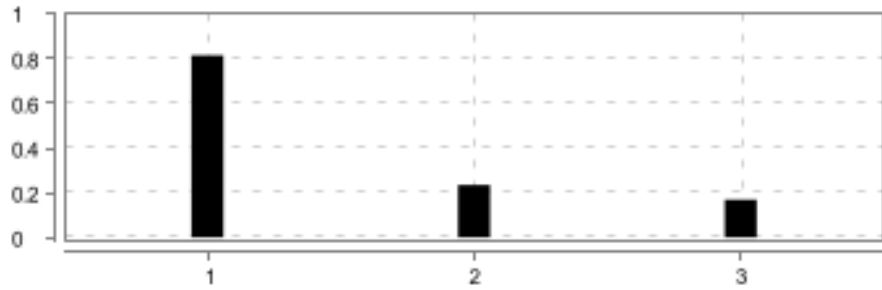



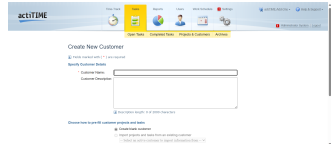
#	Feature Name	Scenario Name	T	P	F	S	Duration
1	<u>CreateCustomer</u>	<u>Create customer1</u>	3	3	0	0	5.321 s
2		<u>Create customer2</u>	3	3	0	0	4.832 s
3		<u>Create customer3</u>	3	3	0	0	4.923 s

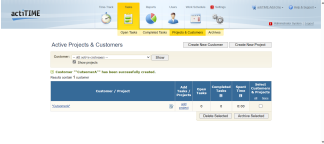

CreateCustomer

PASSED	DURATION - 15.092 s	Scenarios Total - 3 Pass - 3 Fail - 0 Skip - 0		Steps Total - 9 Pass - 9 Fail - 0 Skip - 0	
/ 4:20:04.916 pm // 4:20:20.008 pm /					

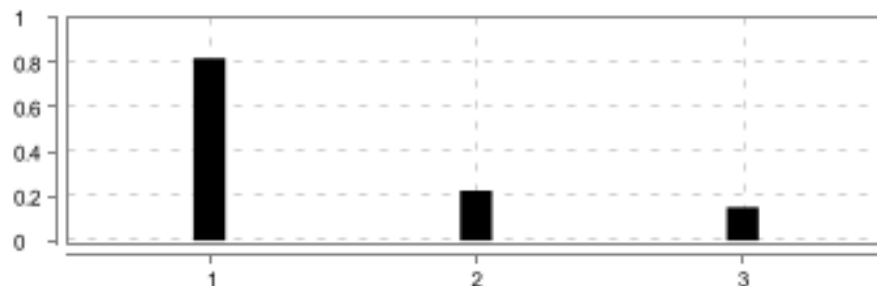

Create customer1


<div>PASSED</div> <div>DURATION - 5.321 s</div>	<div></div>	<div>Steps</div> <div>Total - 3</div> <div>Pass - 3</div> <div>Fail - 0</div> <div>Skip - 0</div>	<div></div>
<div>/ 4:20:04.918 pm // 4:20:10.239 pm /</div>			
<div>CreateCustomer</div>			

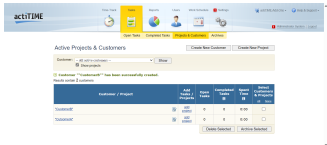

#	Step / Hook Details	Status	Duration
1	Given user is in the create customer page	PASSED	0.815 s
	AFTER_STEP - stepDefination.StepDefination.takescreenshots(io.cucumber.java.Scenario)	PASSED	0.257 s
	image 		
2	When user enter customername as "CutsomerA" and Description as "DescriptionA" and select radio as "cradio1" and clicks on createcustomerButton	PASSED	0.235 s
	AFTER_STEP - stepDefination.StepDefination.takescreenshots(io.cucumber.java.Scenario)	PASSED	0.183 s
	image		

#	Step / Hook Details	Status	Duration
			
3	Then customer should be created successfully	PASSED	0.168 s
	AFTER_STEP - stepDefination.StepDefination.takescreenshots(io.cucumber.java.Scenario)	PASSED	0.140 s
	image		
			

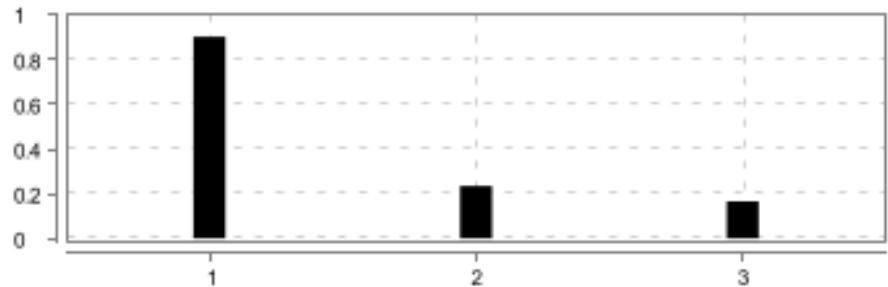

Create customer2


PASSED		DURATION - 4.832 s			Steps Total - 3 Pass - 3 Fail - 0 Skip - 0			
/ 4:20:10.250 pm // 4:20:15.082 pm /								
CreateCustomer								

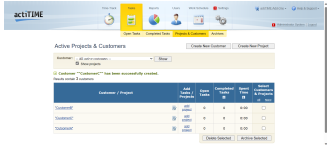
#	Step / Hook Details	Status	Duration
1	Given user is in the create customer page	PASSED	0.819 s
	AFTER_STEP - stepDefination.StepDefination.takescreenshots(io.cucumber.java.Scenario)	PASSED	0.289 s
	image		
			
2	When user enter customername as "CustomerB" and Description as "DescriptionB" and select radio as "cradio2" and clicks on createcustomerButton	PASSED	0.225 s
	AFTER_STEP - stepDefination.StepDefination.takescreenshots(io.cucumber.java.Scenario)	PASSED	0.210 s

#	Step / Hook Details	Status	Duration
			
3	Then customer should be created successfully	PASSED	0.150 s
	AFTER_STEP - stepDefination.StepDefination.takescreenshots(io.cucumber.java.Scenario)	PASSED	0.156 s
			

Create customer3

PASSED	DURATION - 4.923 s		Steps Total - 3 Pass - 3 Fail - 0 Skip - 0	
/ 4:20:15.085 pm // 4:20:20.008 pm /				
CreateCustomer				

#	Step / Hook Details	Status	Duration
1	Given user is in the create customer page	PASSED	0.903 s
	AFTER_STEP - stepDefination.StepDefination.takescreenshots(io.cucumber.java.Scenario)	PASSED	0.290 s
			
2	When user enter customername as "CustomerC" and Description as "DescriptionC" and select radio as "cradio3" and clicks on createcustomerButton	PASSED	0.234 s

#	Step / Hook Details	Status	Duration
	AFTER_STEP - stepDefination.StepDefination.takescreenshots(io.cucumber.java.Scenario)	PASSED	0.172 s
	image		
			
3	Then customer should be created successfully	PASSED	0.166 s
	AFTER_STEP - stepDefination.StepDefination.takescreenshots(io.cucumber.java.Scenario)	PASSED	0.166 s
	image		
	